### UNITED STATES SECURITIES AND EXCHANGE COMMISSION WASHINGTON, DC 20549

FORM N-2

(Check Appropriate Box or Boxes)

☑ REGISTRATION STATEMENT UNDER THE SECURITIES ACT OF 1933 ☑ Pre-Effective Amendment No. 1 ☐ Post-Effective Amendment No.

### HMS INCOME FUND, INC.

(Exact Name of Registrant as Specified in Charter)

### 2800 POST OAK BOULEVARD, SUITE 5000 HOUSTON, TEXAS 77056-6118

Address of Principal Executive Offices (Number, Street, City, State, Zip Code)
Registrant's Telephone Number, Including Area Code: (888) 220-6121

SHERRI W. SCHUGART HMS INCOME FUND, INC. 2800 POST OAK BOULEVARD, SUITE 5000 HOUSTON, TEXAS 77056-6118

Name and Address (Number, Street, City, State, Zip Code) of Agent For Service

### **COPIES TO:**

Thomas J. Friedmann William J. Tuttle Corey F. Rose Dechert LLP 1900 K Street, NW Washington, DC 20006 (202) 261-3300

Approximate Date of Proposed Public Offering: As soon as practicable after the effective date of this Registration Statement.

If any securities being registered on this form will be offered on a delayed or continuous basis in reliance on Rule 415 under the Securities Act of 1933, other than securities offered in connection with a distribution reinvestment plan, check the following box.

It is proposed that this filing will become effective (check appropriate box):

 $\square$  when declared effective pursuant to section 8(c).

### CALCULATION OF REGISTRATION FEE UNDER THE SECURITIES ACT OF 1933

Title of Securities Being Registered	Amount Being Registered	Proposed Maximum Offering Price per Unit	Proposed Maximum Aggregate Offering Price(1)	Amount of Registration Fee (2)
Common Stock, par value \$0.001 per share	150,000,000 shares	\$9.90	\$1,485,000,000	\$172,557

- (1) Estimated solely for purposes of computing the registration fee pursuant to Rule 457(o) under the Securities Act of 1933, which permits the registration fee to be calculated on the basis of the maximum offering price of all the securities listed.
- (2) Prior to the filing of this Registration Statement, \$1,037,221,039 aggregate principal amount of securities remained registered and unsold pursuant to registration statement No. 333-178548 (the "Initial Registration Statement"), which was initially filed by the Registrant on December 16, 2011. Pursuant to Rule 457(p), \$120,525 of the total filing fee of \$172,557 required in connection with the registration of 150,000,000 shares under this Registration Statement is being offset against the \$120,525 filing fee associated with the unsold securities registered under the Initial Registration Statement, and an additional \$52,032 was previously paid in connection with the initial filing of this Registration Statement. If the Registrant sells any unsold securities pursuant to the Initial Registration Statement after the date this Registration Statement is filed and prior to the date of effectiveness of this Registration Statement, the Registrant will file a pre-effective amendment to this Registration Statement which will reduce the number of such unsold securities included on this Registration Statement.

The Registrant hereby amends this Registration Statement on such date or dates as may be necessary to delay its effective date until the Registrant shall file an amendment which specifically states that this Registration Statement shall thereafter become effective in accordance with Section 8(a) of the Securities Act of 1933, as amended, or until this Registration Statement shall become effective on such date as the Securities and Exchange Commission, acting pursuant to Section 8(a), may determine.

The information in this preliminary prospectus is not complete and may be changed. The securities may not be sold until the registration statement filed with the Securities and Exchange Commission is effective. This preliminary prospectus is not an offer to sell these securities, and it is not soliciting an offer to buy these securities in any jurisdiction where the offer or sale is not permitted.

#### SUBJECT TO COMPLETION, DATEDJULY 17, 2015

#### **PROSPECTUS**

### HMS INCOME FUND, INC.

### MAXIMUM OFFERING OF 150,000,000 SHARES OF COMMON STOCK

HMS Income Fund, Inc. is offering on a continuous basis up to 150,000,000 shares of our common stock at a current offering price of \$9.90 per share through our Dealer Manager (the "Offering"). To the extent that our net asset value ( "NAV") per share increases, however, we will sell shares of our common stock at a price necessary to ensure that shares of our common stock are not sold at a price per share, after deduction of selling commissions and Dealer Manager fees, that is below our NAV per share. In the event of a material decline in our NAV per share that we deem non-temporary and which results in a 2.5% or more decrease of our NAV per share below our then-current net offering price, and subject to certain other conditions, we will reduce our offering price accordingly. Any changes in our public offering price will be disclosed in one or more supplements to this prospectus.

Because of the possibility that the price per share will change, persons who subscribe for shares in this Offering must submit subscriptions for a fixed dollar amount rather than for a number of shares and, as a result, may receive fractional shares of our common stock. We currently conduct our closings on a weekly basis. All subscription payments are placed in a segregated interest-bearing account and held in trust for our subscribers' benefit, pending release to us at the next scheduled weekly closing.

Prospective investors should note:

- The Company's shares will not be listed on an exchange and it is not anticipated that a secondary market will develop. Thus, an investment in the Company may not be suitable for investors who may need the money they invest in a specified timeframe. If an investor is able to sell its shares, it will likely receive less than its purchase price.
- The amount of distributions that the Company may pay, if any, is
- The Company may pay distributions in significant part from sources that may not be available in the future and that are unrelated to the Company's performance, such as from offering proceeds, borrowings, and amounts from the Company's affiliates that are subject to repayment by investors.
- An investor will pay a sales load of 10% and offering expenses of up to 1.5% on the amounts invested. If you pay the maximum aggregate 11.5% for sales load and offering expenses, you must experience a total return on your net investment of 13.0% in order to recover these expenses.

We are a specialty finance company sponsored by Hines Interests Limited Partnership. Our primary investment objective is to generate current income through debt and equity investments. A secondary objective is to generate long-term capital appreciation through equity and equity-related investments , including warrants, convertible securities, and other rights to acquire equity securities. We pursue a strategy focused on investing primarily in senior secured term loans, second lien loans and mezzanine debt and selected equity investments issued by lower middle market ("LMM") and middle market ("Middle Market") companies that are generally larger in size than the LMM companies. Our LMM companies generally have annual revenues between \$10 million and \$150 million, and our LMM portfolio investments generally range in size from \$1 million. Our M iddle M arket investments are made in businesses that are generally larger in size than our LMM portfolio companies, with annual revenues typically between \$10 million and \$3 billion. Our M iddle M arket investments generally range in size from \$1 million to \$15 million.

Most debt securities in which we invest will not be rated, or if they were rated by a rating agency, would be rated below investment grade. Such below investment grade debt securities are commonly known as "junk" securities and are regarded as having predominantly speculative characteristics with respect to the issuer's capacity to pay interest and repay principal. Moreover, such debt securities are typically illiquid and may be difficult to value.

We are an externally managed, non-diversified, closed-end management investment company that has elected to be treated as a business development company (" BDC " ) under the Investment Company Act of 1940, as amended (the "1940 Act").

Our shares are not listed on any exchange, and we do not have any current intention to list our shares. We do not expect a secondary market in our shares to develop, so you should not expect to be able to sell your shares regardless of how we perform. You should consider that you may not have access to the money you invest for an indefinite period of time and that you will be unable to reduce your exposure in any market downturn. An investment in our shares is not suitable for you if you need access to the money you invest (see "Share Repurchase Program" and "Suitability Standards" in this prospectus).

We have provided limited liquidity to our shareholders by means of quarterly tender offers for the lesser of approximately 2.5% per quarter of our weighted average number of outstanding shares for the trailing four quarters or the number of shares we can repurchase with the proceeds we receive from the sale of shares of our common stock under our distribution reinvestment plan during the trailing four quarters. Such quarterly tender offers allow our stockholders to sell their shares back to us. We currently intend to continue making quarterly tender offers for our shares. Any tender offers will be made at a price equal to the NAV per share determined within 48 hours prior to the repurchase date.

Subject to the approval of our board of directors, we intend to makequarterly distributions. If we have not earned enough income to distribute, our distributions may be funded from proceeds of the Offering or borrowings, which may constitute a return of capital and reduce the amount of capital available to us for investment. Any capital returned to stockholders through distributions will be distributed after payment of fees and expenses.

Our previous distributions were not based entirely on our investment performance, but were partially funded by fee waivers agreed to by our investment adviser and our investment sub-adviser, and by expense reimbursements from our investment adviser, which may be subject to repayment. If our investment adviser and investment sub-adviser had not agreed to waive their fees and our investment adviser had not agreed to reimburse some of our expenses, these distributions may have come from your paid - in capital. Reimbursement of these waived fees and expenses could reduce future distributions to which you would otherwise be entitled.

Investing in shares of our common stock may be considered speculative and involves a high degree of risk, including the risk of a substantial loss of investment. See "Risk Factors" beginning on page 29 to read about the risks you should consider before purchasing shares of our common stock, including the risk of leverage.

This prospectus contains important information about us that a prospective investor should know before investing in shares of our common stock. Please read this prospectus before investing and keep it for future reference. We file annual, quarterly and current reports, proxy statements and other information about us with the Securities and Exchange Commission (the "SEC") as required. This information is available free of charge by contacting us at 2800 Post Oak Boulevard, Suite 4700, Houston, Texas 77056-6118 or by telephone collect at (888) 220-6121 or on our website at www.HinesSecurities.com. Information contained on our website is not incorporated by reference into this prospectus, and you should not consider that information to be part of this prospectus. The SEC also maintains a website at www.sec.gov that contains such information.

Neither the SEC, the Attorney General of the State of New York nor any state securities commission has approved or disapproved of these securities or determined if this prospectus is truthful or complete. Any representation to the contrary is a criminal offense. Except as specifically required by the 1940 Act and the rules and regulations thereunder, the use of forecasts is prohibited and any representation to the contrary and any predictions, written or oral, as to the amount or certainty of any present or future cash benefit or tax consequence which may flow from an investment in shares of our common stock is not permitted.

	Per	Per Share Total Maximum		otal Maximum
Price to Public <sup>(1)</sup>	\$	9.90	\$	1,485,000,000
Selling Commissions	\$	0.69	\$	103,950,000
Dealer Manager Fee	\$	0.30	\$	44,550,000
Net Proceeds (Before Expenses) <sup>(2)</sup>	\$	8.91	\$	1,336,500,000

- Assumes all shares are sold at the current offering price of \$9.90 per share
- (2) In addition to the sales load, we estimate that the maximum amount of expenses that would be incurred in connection with this Offering is \$2.3 million (1.5% of the gross proceeds) if the maximum number of shares is sold at \$9.90 per share. Because you pay a 10% sales load and could incur up to 1.5% in offering expenses, if you invest \$2,500 in shares in this Offering, we estimate that only \$2,212.50 will actually be used by us for investment.

The date of this prospectus is [•], 2015 **Hines Securities, Inc.** 

### ${\bf HMS\ INCOME\ FUND, INC.}$

### TABLE OF CONTENTS

ABOUT THE PROSPECTUS	<u>ii</u>
SUITABILITY STANDARDS	<u>ii</u>
PROSPECTUS SUMMARY	1
FEES AND EXPENSES	<u>16</u>
COMPENSATION OF OUR DEALER MANAGER AND THE INVESTMENT ADVISER	<u>19</u>
QUESTIONS AND ANSWERS ABOUT THIS OFFERING	<u>22</u>
SELECTED FINANCIAL DATA	<u>26</u>
RISK FACTORS	<u>29</u>
SPECIAL NOTE REGARDING FORWARD-LOOKING STATEMENTS	<u>45</u>
ESTIMATED USE OF PROCEEDS	<u>46</u>
DISTRIBUTIONS	<u>47</u>
SENIOR SECURITIES	<u>49</u>
MANAGEMENT'S DISCUSSION AND ANALYSIS OF FINANCIAL CONDITION AND RESULTS OF OPERATIONS	<u>52</u>
WHAT YOU SHOULD EXPECT WHEN INVESTING IN A BDC	<u>75</u>
INVESTMENT OBJECTIVE AND STRATEGIES	<u>77</u>
DETERMINATION OF NET ASSET VALUE	<u>85</u>
PORTFOLIO COMPANIES	<u>86</u>
MANAGEMENT	<u>92</u>
PORTFOLIO MANAGEMENT	<u>98</u>
INVESTMENT ADVISORY AND ADMINISTRATIVE SERVICES AGREEMENT	<u>101</u>
ADMINISTRATIVE SERVICES	<u>109</u>
CERTAIN RELATIONSHIPS AND RELATED PARTY TRANSACTIONS	<u>110</u>
CONTROL PERSONS AND PRINCIPAL STOCKHOLDERS	<u>115</u>
DISTRIBUTION REINVESTMENT PLAN	<u>117</u>
DESCRIPTION OF OUR SECURITIES	<u>118</u>
MATERIAL U.S. FEDERAL INCOME TAX CONSIDERATIONS	126
REGULATION	133
PLAN OF DISTRIBUTION	136
LIQUIDITY STRATEGY	<u>140</u>
SHARE REPURCHASE PROGRAM	<u>141</u>
CUSTODIAN, TRANSFER AND DISTRIBUTION PAYING AGENT AND REGISTRAR, AND ESCROW AGENT	<u>142</u>
BROKERAGE ALLOCATION AND OTHER PRACTICES	<u>142</u>
LEGAL MATTERS	<u>142</u>
INDEPENDENT REGISTERED PUBLIC ACCOUNTING FIRM	<u>142</u>
AVAILABLE INFORMATION	<u>142</u>
PRIVACY NOTICE	<u>143</u>
INDEX TO FINANCIAL STATEMENTS	<u>F-1</u>
APPENDIX A: FORM OF SUBSCRIPTION AGREEMENT	<u>A-1</u>

### ABOUT THIS PROSPECTUS

This prospectus is part of a registration statement that we have filed with the SEC to register a continuous offering of our shares of common stock. Periodically, as we make material investments or have other material developments, we will provide a prospectus supplement that may add, update or change information contained in this prospectus. We will endeavor to avoid interruptions in the continuous offering of our shares of common stock, including, to the extent permitted under the rules and regulations of the SEC, filing post-effective amendments to the registration statement to include new annual audited financial statements as they become available. There can be no assurance, however, that our continuous offering will not be suspended while the SEC completes its review of any such amendment.

Any statement that we make in this prospectus may be modified or superseded by us in a subsequent prospectus supplement or post-effective amendment. The registration statement we have filed with the SEC includes exhibits that provide more detailed descriptions of certain matters discussed in this prospectus. You should read this prospectus and the related exhibits filed with the SEC and any prospectus supplement, together with additional information described below under "Available Information." In this prospectus, we use the term "day" to refer to a calendar day, and we use the term "business day" to refer to any day other than Saturday, Sunday, or a federal holiday.

You should rely only on the information contained in this prospectus. Neither we, norour Dealer Manager has authorized any other person to provide you with different information from that contained in this prospectus. The information contained in this prospectus is complete and accurate only as of the date of this prospectus, regardless of the time of delivery of this prospectus or sale of our common stock. If there is a material change in the affairs of our company, we will amend or supplement this prospectus.

#### SUITABILITY STANDARDS

The following are our suitability standards for investors which are required by the Omnibus Guidelines published by the North American Securities Administrators Association ("NASAA") in connection with our continuous offering of shares of common stock under this registration statement.

Pursuant to applicable state securities laws, shares of common stock offered through this prospectus are suitable only as a long-term investment for persons of adequate financial means who have no need for liquidity in this investment. Initially, there is not expected to be any public market for the shares, which means that it will be difficult for stockholders to sell their shares. As a result, we have established suitability standards which require investors to have either (i) a net worth (not including home, furnishings, and personal automobiles) of at least \$70,000 and an annual gross income of at least \$70,000, or (ii) a net worth (not including home, furnishings, and personal automobiles) of at least \$250,000. Our suitability standards also require that a potential investor (1) be positioned to reasonably benefit from an investment in shares of our common stock based on such investor's overall investment objectives and portfolio structuring; (2) be able to bear the economic risk of the investment based on the prospective stockholder's overall financial situation; and (3) have apparent understanding of (a) the fundamental risks of the investment, (b) the risk that such investor may lose his or her entire investment, (c) the lack of liquidity of the shares, (d) the background and qualifications of our Advisers and (e) the tax consequences of the investment.

In addition, we will not sell shares to investors in the states named below unless they meet special suitability standards.

Alabama—In addition to the general suitability standards above, an Alabama investor must have a liquid net worth of at least 10 times such Alabama resident's investment in HMS Income Fund. Inc. and its affiliates.

Arizona — The term of this offering shall be effective for a period of one year with the ability to renew for additional periods of one year.

California, Michigan and New Mexico — In addition to the suitability standards above, an investor will limit his or her investment in HMS Income Fund, Inc. common stock to a maximum of 10% of his or her net worth.

**Idaho** — Investors who reside in the state of Idaho must have either (i) a liquid net worth of \$85,000 and annual gross income of \$85,000 or (ii) a liquid net worth of \$300,000. Additionally, an Idaho investor's total investment shall not exceed 10% of his or her liquid net worth. The calculation of liquid net worth shall include only cash plus cash equivalents. Cash equivalents include assets which may be convertible to cash within one year.

**Iowa** — Investors who reside in the state of Iowa must have either (i) a liquid net worth of \$100,000 and annual gross income of \$100,000 or (ii) a liquid net worth of \$350,000. Additionally, an Iowa investor's total investment in HMS Income Fund, Inc. shall not exceed 10% of his or her liquid net worth. For this purpose, liquid net worth is determined exclusive of home, home furnishings and automobiles.

Kansas — The Office of the Kansas Securities Commissioner recommends that you should limit your aggregate investment in HMS Income Fund, Inc. shares and other similar investments to not more than 10% of your liquid net worth. Liquid net worth is that portion of your total net worth (assets minus liabilities) that is comprised of cash, cash equivalents and readily marketable securities.

Kentucky — Investors who reside in the state of Kentucky must have either (i) a liquid net worth of \$85,000 and annual gross income of \$85,000 or (ii) a liquid net worth of \$300,000. Additionally, a Kentucky investor's total investment in HMS Income Fund, Inc. shall not exceed 10% of his or her liquid net worth.

Maine — The Maine Office of Securities recommends that an investor's aggregate investment in this offering and other similar offerings not exceed 10% of the investor's liquid net worth. For this purpose, "liquid net worth" is defined as that portion of net worth that consists of cash, cash equivalents and readily marketable securities.

Massachusetts — Investors who reside in the state of Massachusetts must have either (i) a minimum of \$100,000 annual gross income and a liquid net worth of \$100,000; or (ii) a liquid net worth of \$250,000 irrespective of gross annual income. Additionally, a Massachusetts investor's total investment in HMS Income Fund, Inc. and other similar investments shall not exceed 10% of his or her liquid net worth. For this purpose, liquid net worth is determined exclusive of home, home furnishings and automobiles

**Nebraska** — Nebraska investors must meet the following suitability standards: (i) either (a) an annual gross income of at least \$100,000 and a net worth of at least \$350,000, or (b) a net worth of at least \$500,000 and (ii) investor will not invest more than 10% of his or her net worth in this offering. For such investors, net worth should not include the value of one's home, home furnishings, or automobiles.

New Jersey — Investors who reside in the state of New Jersey must have either (i) a minimum annual gross income of \$100,000 and a minimum liquid net worth of \$100,000 or (ii) a minimum liquid net worth of \$300,000. Additionally, a New Jersey investor's total investment in this offering and other similar offerings shall not exceed 10% of such investor's liquid net worth. For this purpose, liquid net worth is determined exclusive of home, home furnishings and automobiles.

North Carolina — Investors who reside in the state of North Carolina must have either (i) a minimum liquid net worth of \$85,000 and minimum annual gross income of \$85,000 or (ii) a minimum liquid net worth of \$300,000.

North Dakota — HMS Income Fund, Inc. shares will only be sold to residents of North Dakota representing that their investment will not exceed 10% of his or her net worth and that they meet one of the established suitability standards.

Ohio — It shall be unsuitable for an Ohio investor's aggregate investment in shares of the issuer, affiliates of the issuer, and in other non-traded business development companies to exceed ten percent (10%) of his or her liquid net worth. "Liquid net worth" shall be defined as that portion of net worth (total assets exclusive of home, home furnishings, and automobiles minus total liabilities) that is comprised of cash, cash equivalents, and readily marketable securities.

Oklahoma — Purchases by Oklahoma investors should not exceed 10% of their net worth (not including home, home furnishings and automobiles).

Oregon — In addition to the suitability standards above, the state of Oregon requires that each Oregon investor will limit his or her investment in HMS Income Fund, Inc. common stock to a maximum of 10% of his or her net worth (not including home, home furnishings or automobiles).

**Tennessee** — We must sell a minimum of \$15,000,000 worth of shares before accepting subscriptions from residents of Tennessee. In addition, investors who reside in the state of Tennessee must have either (i) a minimum annual gross income of \$100,000 and a minimum net worth of \$100,000 or (ii) a minimum net worth of \$500,000 exclusive of home, home furnishings and automobile. Additionally, Tennessee residents' investment must not exceed 10% of their liquid net worth.

Texas — Investors who reside in the state of Texas must have either (i) a minimum of \$100,000 annual gross income and a liquid net worth of \$100,000 or (ii) a liquid net worth of \$250,000 irrespective of gross annual income. Additionally, a Texas investor's total investment in HMS Income Fund, Inc. shall not exceed 10% of his or her liquid net worth. For this purpose, liquid net worth is determined exclusive of home, home furnishings and automobiles.

**Vermont** — Investors who reside in the state of Vermont must have either (i) a minimum of \$100,000 annual gross income and a liquid net worth of \$100,000 or (ii) a liquid net worth of \$250,000 irrespective of gross annual income. Additionally, a Vermont investor's total investment in HMS Income Fund, Inc. shall not exceed 10% of his or her liquid net worth. For this purpose, liquid net worth is determined exclusive of home, home furnishings and automobiles.

The minimum purchase amount is \$2,500 in shares of our common stock. To satisfy the minimum purchase requirements for retirement plans, unless otherwise prohibited by state law, a husband and wife may jointly contribute funds from their separate individual retirement accounts, or IRAs, provided that each such contribution is made in increments of \$500. You should note that an investment in shares of our common stock will not, in itself, create a retirement plan and that, in order to create a retirement plan, you must comply with all applicable provisions of the Internal Revenue Code of 1986, as amended (the "Code").

If you have satisfied the applicable minimum purchase requirement, any additional purchases must be in amounts of at least \$500. The investment minimum for subsequent purchases does not apply to shares purchased pursuant to our distribution reinvestment plan.

In the case of sales to fiduciary accounts, these suitability standards must be met by the person who directly or indirectly supplied the funds for the purchase of the shares of our stock or by the beneficiary of the account.

These suitability standards are intended to help ensure that, given the long-term nature of an investment in shares of our stock, our investment objective and the relative illiquidity of our stock, shares of our stock are an appropriate investment for those of you who become stockholders. Our sponsor and those selling shares on our behalf must make every reasonable effort to determine that the purchase of shares of our stock is a suitable and appropriate investment for each stockholder based on information provided by the stockholder in the subscription agreement. Each selected broker-dealer is required to maintain for six years records of the information used to determine that an investment in shares of our stock is suitable and appropriate for a stockholder.

In purchasing shares, custodians or trustees of employee pension benefit plans or IRAs may be subject to the fiduciary duties imposed by the Employee Retirement Income Security Act of 1974 ("ERISA") or other applicable laws and to the prohibited transaction rules prescribed by ERISA and related provisions of the Code. In addition, prior to purchasing shares, the trustee or custodian of an employee pension benefit plan or an IRA should determine that such an investment would be permissible under the governing instruments of such plan or account and applicable law.

#### PROSPECTUS SUMMARY

This summary highlights some of the information in this prospectus. It is not complete and may not contain all of the information that you may want to consider. To understand this Offering fully, you should read the entire prospectus carefully, including the financial statements beginning on page <u>F-1</u> and the section entitled "Risk Factors" beginning on page <u>29</u> before making a decision to invest in shares of our common stock.

Unless otherwise noted, the terms "we," "us," "our," and "Company" refer to HMS Income Fund, Inc., a Maryland corporation. We refer to HMS Adviser LP, a Texas limited partnership and an affiliate of Hines, as "HMS Adviser" or "our Adviser." We refer to Hines Securities, Inc. as our "Dealer Manager." We refer to Hines Interests Limited Partnership as "Hines" or "our Sponsor." We refer to Main Street Capital Corporation as "Main Street," and we refer to MSC Adviser I, LLC, a wholly owned subsidiary of Main Street, as "MSC Adviser." The term "our Sub-Adviser," as used in this prospectus, refers to Main Street until December 31, 2013 andto MSC Adviser after that date. Our Adviser and Sub-Adviser are collectively referred to as "our Advisers."

### **Our Company**

HMS Income Fund, Inc. was formed as a Maryland corporation on November 28, 2011 under the General Corporation Law of the State of Maryland. We are an externally managed, non-diversified closed-end investment company that has elected to be treated as a BDC under the 1940 Act.

We have elected to be treated for U.S. federal income tax purposes as a regulated investment company ("RIC") under Subchapter M ofthe Code. As a result, we will generally not pay corporate-level U.S. federal income taxes on any net ordinary income or capital gains that we distribute to our shareholders.

Our primary investment objective is to generate current income through debt and equity investments. A secondary objective is to generate long-term capital appreciation through equity and equity-related investments, including warrants, convertible securities and other rights to acquire equity securities. Our portfolio strategy calls for us to invest primarily in illiquid debt and equity securities issued by LMM companies, which generally have annual revenues between \$10 million and \$150 million, and over-the-counter debt securities issued by Middle Market companies that are generally larger in size than the LMM companies. We categorize some of our investments in LMM and Middle Market companies as private loan ("Private Loan") investments. Private Loan investments, often referred to in the debt markets as "club deals," are investments, generally in debt instruments, that we originate on a collaborative basis with other investment funds. Private Loan investments are typically similar in size, structure, terms and conditions to investments we hold in our LMM portfolio and Middle Market portfolio. Our portfolio also includes other portfolio ("Other Portfolio") investments which primarily consist of investments that are not consistent with the typical profiles for our LMM, Middle Market, or Private Loan investments, including investments which may be managed by third parties.

We previously registered for sale up to 150,000,000 shares of common stock pursuant to a registration statement on Form N-2 which was initially declared effective by the SEC on June 4, 2012 (the "Initial Offering").

We are advised and managed by the Adviser under an Investment Advisory and Administrative Services Agreement dated May 31, 2012 (the "Investment Advisory Agreement"). Under the Investment Advisory Agreement, the Adviser does not earn any profit under its provision of administrative services to us. We and the Adviser also retained our Sub-Adviser pursuant to an Investment Sub-Advisory Agreement (the "Sub-Advisory Agreement"). Under the Sub-Advisory Agreement, our Sub-Adviser identifies, evaluates, negotiates and structures prospective investments, makes investment and portfolio management recommendations for approval by our Adviser, monitors our investment portfolio and provides certain ongoing administrative services to our Adviser. As a result of the Sub-Advisory Agreement, Main Street is an affiliate of the Company.

Our Sub-Adviser is a wholly owned subsidiary of Main Street, a New York Stock Exchange-listed BDC, with total assets in excess of \$1.8 billion as of March 31, 2015. Main Street is a principal investment firm primarily focused on providing debt and equity financing to LMM companies and debt financing to Middle Market companies.

As a BDC, we are subject to certain regulatory restrictions in making our investments, including limitations on our ability to co-invest with certain affiliates. However, we received exemptive relief from the SEC that permits us, subject to certain conditions, to co-invest with Main Street in certain transactions originated by Main Street and/or our Advisers. The exemptive relief permits us, and certain of our directly or indirectly wholly owned subsidiaries on the one hand, and Main Street and/or certain of its affiliates on the other hand, to co-invest in the same investment opportunities where such investment would otherwise be prohibited under Section 57(a)(4) of the 1940 Act.

In addition to the co-investment program described in this prospectus and in the exemptive relief, we may continue to co-invest in syndicated deals and secondary loan market purchases where only price is negotiated.

The principals of our Advisers have access to a broad network of relationships with financial sponsors, commercial and investment banks, Middle Market companies and leaders within a number of industries that we believe produce significant investment opportunities. We intend to leverage the experience and expertise of the principals of our Advisers to execute our investment strategies. Our Adviser's senior management team, through affiliates of Hines, has sponsored and manages three publicly offered and non-traded real estate investment trusts (" REITs "), which collectively had investments in aggregate gross real estate assets of approximately \$9.2 billion as of March 31, 2015. Hines is a fully integrated real estate investment and management firm which, with its predecessor, has been investing in real estate assets and providing acquisition, development, financing, property management, leasing and disposition services for over 58 years. This experience includes credit evaluation and underwriting of tenants across numerous industries and geographic markets, including Middle Market companies. Main Street's primary investment focus is providing customized debt and equity financing to LMM companies and debt capital to Middle Market companies that operate in diverse industry sectors. As of March 31, 2015, Main Street had debt and equity investments with an aggregate fair value of approximately \$1.7 billion in over 190 portfolio companies.

### **Status of Our Ongoing Initial Offering**

We commenced the Initial Offering on June 4, 2012 through our Dealer Manager . From the commencement of the Initial Offering through June 30, 2015, we raised total gross proceeds of approximately \$484.1 million , including the value from our initial formation transaction of \$10.1 million and gross sales and distribution reinvestment plan proceeds of approximately \$474.0 million . As of June 30, 2015, we had issued 49,471,038 shares of our common stock, as adjusted for a special stock dividend issued on September 14, 2012. The following table summarizes the sales of shares of our common stock on a monthly basis from inception through June 30, 2015.

		Including Proceeds From DRIP Plan	Shares Issued(1)	Average	Price per Share <sup>(2)</sup>
2012					
June	\$	10,108,413	1,123,157	(3)	9.00
July	Ψ			Ψ	
August		_	_		_
			(	(4)	
September		110,000	36,274		10.00
October		77,295	7,978		9.69
November		886,725	91,573		9.68
December		304,411	30,490		9.98
2013					
January		373,615	38,202		9.78
February		875,671	87,719		9.98
March		1,566,385	157,679		9.93
April		3,706,571	378,099		9.80
May		2,260,803	230,316		9.82
June		2,226,240	225,616		9.87
July		1,893,465	190,552		9.94
August		3,932,370	395,634		9.94
September		3,220,837	324,886		9.91
October		3,335,170	336,806		9.90
November		7,563,908	760,724		9.94
December		9,741,374	981,263		9.93
2014					
January		11,949,355	1,212,822		9.85
February		15,659,887	1,584,510		9.88
March		11,712,268	1,180,079		9.92
April		11,469,119	1,163,109		9.86
May		20,135,033	2,037,217		9.88
June		20,475,393	2,073,057		9.88
July		25,781,643	2,601,981		9.91
August		23,019,434	2,324,166		9.90
					9.91
September		22,831,474	2,304,516		
October		30,395,032	3,065,186		9.92
November		29,406,089	2,971,355		9.90
December		30,294,511	3,069,697		9.87
2015					
January		36,632,142	3,767,050		9.72
February		27,682,021	2,867,032		9.66
March		24 509 470	2 595 065		9.65
April		34,598,470	3,585,965		9.63
· · · · · ·		32,623,066	3,423,856		9.53
May					
		23,898,312	2,454,197		9.74
June		23,400,389	2,388,275		9.80
	\$	484,146,890	49,471,038	\$	9.79
	Ψ	,	15, 17 1,050	-	2:17

- (1) The number of shares of our common stock sold includes1,176,161.63 shares of common stock purchased through our distribution reinvestment
- (2) All shares of common stock were sold at prices between \$8.78 and \$10.00 per share, depending on the amount of discounts or commissions waived by our Dealer Manager. Effective with the weekly closing on May 7, 2015, we offered shares at \$9.90 per share.
- (3) All shares of common stock issued in June 2012 were issued as part of our initial formation transaction
- (4) Includes 25,274 shares of common stock issued for a special stock dividend on September 14, 2012

### Portfolio Update

During the three months ended March 31, 2015, we funded investment purchases of approximately \$187.2 million and had 15 investments under contract to purchase as of March 31, 2015, for approximately \$68.9 million, which settled or are scheduled to settle after March 31, 2015. We also received proceeds from sales and repayments of existing portfolio investments of approximately \$24.6 million including \$21.1 million in full prepayment and \$3.5 million in sales. Additionally, we had one investment under contract to sell as of March 31, 2015, for approximately \$1.0 million, which represents the contract sales price. The combined result of these transactions increased our portfolio, on a cost basis, by approximately \$182.2 million, or 37.4%, and the number of portfolio investments by 14, or 12.8%, compared to the portfolio as of December 31, 2014.

As of March 31, 2015, the largest investment in an individual portfolio company represented approximately \$2.2% of our portfolio's fair value with the remaining investments ranging from 0.002% to 2.2%. As of that date, the average investment in our portfoliowas approximately \$5.4 million or 0.8% of the total portfolio. As a result of these transactions, our portfolio has become increasingly diversified across individual portfolio investments, geographic regions, and industries. Further, our total portfolio's investment composition (including Other Portfolio investments) is comprised of 76.3% first lien debt securities and 20.5% second lien debt securities, with the remainder in unsecured debt investments and equity investments. First lien debt securities have priority over subordinated or other unsecured debt owed by the issuer with respect to the collateral pledged as security for the loan. Due to the relative priority of payment of first lien investments, these generally have lower yields than lower priority, less secured investments. As of March 31, 2015, approximately 81.3% of our LMM, Private Loan, and Middle Market portfolio debt investments (based on cost) contained floating interest rates, the majority of which had index floors between 100 and 150 basis points. The Company generally invests in floating rate debt instruments, meaning that the interest rate payable on such instrument resets periodically based upon changes in a specified interest rate index, usually the LIBOR. However, many of our investments provide as well that the annualized rate of interest on such instruments will never fall below a level, or floor, between 100 and 150 basis points, equal to 1.0% to 1.5%, regardless of the level of the specified index rate.

As of March 31, 2015, we had investments in 84 Middle Market debt investments, 14 Private Loan debt investments, 12 LMM debt investments, 11 LMM equity investments, one Private Loan equity investment and one Other Portfolio investment with an aggregate fair value of approximately \$659.9 million, a cost basis of approximately \$669.8 million, and a weighted average effective annual yield of approximately 8.5%. The weighted average annual yield was calculated using the effective interest rates for all investments at March 31, 2015, including accretion of original issue discount and amortization of the premium to par value, the amortization of fees received in connection with transactions. This calculation assumes zero yield for investments on non-accrual status. Approximately 76.5% and 20.5% of our portfolio investments at fair value (excluding our Other Portfolio investments) were secured by first priority liens and second priority liens on portfolio company assets, respectively, with the remainder in unsecured debt investments and equity investments.

During the year ended December 31, 2014, we funded investment purchases of approximately\$477.5 million and had eleven investments under contract to purchase as of December 31, 2014, for approximately \$50.5 million, which settled or are scheduled to settle after December 31, 2014. We also received proceeds from sales and repayments of existing portfolio investments of approximately \$96.3 million including \$32.9 million in full prepayment and \$58.9 million in sales. Additionally, we had three investments under contract to sell as of December 31, 2014, for approximately \$3.0 million, which represents the contract sales price. The combined result of which increased our portfolio, on a cost basis, by approximately \$421.2 million, or 634.2%, and the number of portfolio investments by 43, or 65%, compared to the portfolio as of December 31, 2013. As of December 31, 2014, the largest investment in an individual portfolio company represented approximately 2.1% of our portfolio's fair value with the remaining investments ranging from 0.01% to 2.0%. As of that date, the average investment in our portfoliowas approximately \$4.3 million or 0.9% of the total portfolio. As a result of the aforementioned transactions our portfolio has become increasingly diversified across individual portfolio investments, geographic regions, and industries. Further, our portfolio investments composition is comprised of 79.1% first lien debt securities, 18.0% second lien debt securities, with the remainder in unsecured debt investments and equity investments. First lien debt securities have priority over subordinated or other unsecured debt owed by the issuer with respect to the collateral pledged as security for the loan. Due to the priority of first lien investments, these generally have lower yields than lower priority, less secured investments. Further, 84.4% of our portfolio debt investments contain variable rates, though a majority of the investments with variable rates are subject to contractual minimum base interest rates between 100 a

As of December 31, 2014, we had debt investments in 77 Middle Market investments, 11 Private Loan investments, 11 LMM debt investments, 9 LMM equity investments and 1 Other Portfolio investment with an aggregate fair value of approximately \$473.9 million,

a cost basis of approximately \$487.6 million, and a weighted average effective annual yield of approximately 8.1%. The weighted average annual yield was calculated using the effective interest rates for all debt investments at December 31, 2014, including accretion of original issue discount and amortization of the premium to par value.

#### **Risk Factors**

An investment in shares of our common stock involves a high degree of risk and may be considered speculative. You should carefully consider the information found in "Risk Factors" in this prospectus before deciding to invest in shares of our common stock. The following are some of the risks you will take in investing in our shares:

- We may be unable to achieve our investment objectives.
- Deterioration in the economy and financial markets increases the likelihood of adverse effects on our financial position and results of operations. Such economic
  adversity could impair our portfolio companies' financial positions and operating results and affect the industries in which we invest, which could, in turn, harm
  our operating results.
- The amount of our distributions to our stockholders is uncertain. Portions of the distributions that we pay may represent a return of capital to you for U.S. federal income tax purposes which will lower your tax basis in your shares and reduce the amount of funds we have for investment in targeted assets. A return of capital is a return of your investment rather than earnings or gains derived from our investment activities. We may not be able to pay you distributions, and our distributions may not grow over time.
- A significant portion of our investment portfolio is, and will continue to be, recorded at fair value as determined in good faith by our board of directors and, as a result, there is and will be uncertainty as to the ultimate market value of our portfolio investments.
- Our board of directors may change our operating policies and investment strategies without prior notice or stockholder approval, the effects of which may be adverseto
  you as an investor.
- Our Advisers and their respective affiliates, including our officers and certain of our directors, may have conflicts of interest as a result of compensation arrangements, time constraints and competition for investments, which they will attempt to resolve in a fair and equitable manner, but which may result in actions that are not in your best interests.
- The potential for our Advisers to earn incentive fees may create an incentive for the Advisers to invest our funds in securities that are riskier or more speculative than would otherwise be the case, and our Advisers may have an incentive to increase portfolio leverage in order to earn higher management fees.
- We have borrowed funds to make investments. As a result, we are exposed to the risks of borrowing, also known as leverage, which may be considered a speculative
  investment technique. Leverage magnifies the potential for gain or loss on amounts invested in us and increases the risk of investing in us.
- Our investments tend to be senior secured term loans, second lien loans, mezzanine debt and selected equity investments in portfolio companies, which may be risky, and we could lose all or part of our investment in any or all of our portfolio companies.
- •In the event that our Adviser collects a fee on an investment that provides forpayment-in-kind ("PIK") interest and such investment fails, our Adviser would not be required to repay the fee that it received with respect to that investment.
- •Most loans in which we investare not rated by a rating agency or, if they were so rated, would be rated below investment grade. Such below investment grade debt securities are commonly known as "junk" securities and are regarded as having predominantly speculative characteristics with respect to the obligor's capacity to pay interest and repay principal.
- We are subject to financial market risks which may have a substantial negative impact on our investments.
- Changes in interest rates may have a substantial negative impact on our investments
- Investors will not know the purchase price per share at the time they submit their subscription agreements and could receive fewer shares of common stock than anticipated if our Pricing Committee of the board of directors determines to increase the offering price to comply with the requirement that we are prohibited from selling shares below our NAV.
- If we are unable to raise substantial funds in our ongoing, continuous "best efforts" offering, we will be limited in the number and type of investments we may make, and the value of your investment in us may be reduced in the event our assets under-perform.
- Our shares of common stock are not listed on an exchange or quoted through a quotation system and will not be listed for the foreseeable future, if ever. Therefore, you will have limited liquidity and may not receive a full return of your invested capital if you sell your shares of common stock.

See "Risk Factors" and the other information included in this prospectus for a discussion of factors you should carefully consider before deciding to invest in shares of our common stock.

#### **Our Market Opportunity**

BDCs were created by congress in 1980 as investment companies that were intended to foster investment in smaller and developing companies, and to encourage capital formation for business in the United States. According to the U.S. Census Bureau's most recently published data, as of 2007, there were approximately 197,000 companies in the United States with revenues between \$10 million and \$150 million. We beli

eve many LMM and Middle Market companies are unable to obtain sufficient financing from traditional financing sources, including other BDCs, because of the underwriting requirements of these financing sources. We believe that the lack of focus by these other financing sources on the investment opportunities available from Middle Market and LMM debt and equity investing provides us with a compelling opportunity to generate favorable risk-adjusted returns and consistent cash distributions while also fulfilling the original capital formation mission of BDCs.

Due to evolving market trends, we believe traditional lenders and other sources of private investment capital, including certain other BDCs, have focused their efforts on larger companies and transactions. We believe this dynamic is attributable to several factors, including the consolidation of commercial banks and the aggregation of private investment funds into larger pools of capital that are necessarily focused on these larger investments to generate meaningful yield. In addition, many funding sources do not have relevant experience in dealing with some of the unique business issues facing LMM companies. Consequently, we believe that LMM companies historically have been and are currently underserved. Additionally, due to stricter financial regulations since the financial crisis, banks have reduced their exposure and are less likely to make loans to midsize and smaller companies that they perceive as riskier. These factors create the opportunity for us to meet the financing requirements of Middle Market and LMM companies while also negotiating favorable transaction terms and equity participation opportunities.

#### **Our Competitive Strengths**

We believe that we have the following competitive advantages over other publicly-traded BDCs and other public non-traded BDCs:

- affiliates of our Adviser have more than 58 years of experience in evaluating and underwriting credit of companies in numerous industries and geographic markets
  including Middle Market companies in connection with acquiring and developing over 389 million square feet and managing over 170 million square feet of retail,
  office and industrial real estate to a wide variety of tenants, including Middle Market companies;
- Main Street has substantial experience in operating as a BDC investing in the types of companies and securities we typically acquire, and expect to acquire in the future,
  and an established record of creating stockholder value through increasing distributions, periodic capital gains and stable NAVs; and
- the principals of Hines, our Adviser and Main Street have extensive relationships with loan syndication and trading desks, lending groups, management teams, investment bankers, business brokers, attorneys, accountants and other persons whom we believe will continue to provide us with significant investment opportunities.

#### **Our Investment Process**

Under the terms of the Investment Advisory Agreement, HMS Adviser oversees the management of our activities and is responsible for making investment decisions with respect to and providing day-to-day management and administration of our investment portfolio. Our Adviser has engaged the Sub-Adviser under the Sub-Advisory Agreement to identify, evaluate, negotiate and structure our prospective investments, make investment and portfolio management recommendations for approval by our Adviser, monitor our investment portfolio and provide certain ongoing administrative services to the Adviser.

Our Sub-Adviser identifies and originates the majority of our investment opportunities. Each investment opportunity is first evaluated by our Sub-Adviser for suitability for our portfolio. Our Sub-Adviser performs due diligence procedures and provides to our Adviser due diligence information with respect to the investment. Our Sub-Adviser recommends investments to our Adviser, whose investment committee then independently evaluates each investment considering then the analysis, due diligence information and recommendation provided by our Sub-Adviser. In addition, our Sub-Adviser monitors our investment portfolio on an ongoing basis and makes recommendations to the Adviser regarding ongoing portfolio management. Our Adviser makes all decisions to acquire, hold or sell investments for us except those decisions reserved for our board of directors.

As a BDC, we are subject to certain regulatory restrictions in making our investments, including limitations on our ability to co-invest with certain affiliates. However, we have received exemptive relief from the SEC that permits us, subject to certain conditions, to co-invest with Main Street in certain transactions originated by Main Street and/or our Advisers. The exemptive relief permits us, and certain of our directly or indirectly wholly owned subsidiaries on one hand, and Main Street and/or certain of its affiliates on the other hand, to co-invest in the same investment opportunities where such investment would otherwise be prohibited under Section 57(a)(4) of the 1940 Act. Under the co-investment program, we expect that co-investment between us and Main Street will be the norm rather than the exception, as substantially all potential co-investments appropriate investments for us should also be appropriate investments for Main Street, and vice versa. Limited exceptions to co-investing will be based on available capital, diversification and other relevant factors. Accordingly, our Sub-Adviser treats every potential investment in customized LMM securities evaluated by Main Street as a potential investment opportunity for us, determines the appropriateness of each potential investment for co-investment by us, provides to our Adviser, in advance, information about each potential investment that it deems appropriate for us and proposes an allocation according to an investment allocation policy reviewed periodically by our board of directors between us and Main Street. If our Adviser d

eems such potential co-investment transaction and proposed allocation appropriate for us, our Adviserpresents the transaction and the proposed allocation to the members of our board of directors who are (1) not interested persons of us or Main Street, and (2) who do not have a financial interest in the proposed transaction or the proposed portfolio company, which directors are referred to as "Eligible Directors," and our Sub-Adviser presents the transaction and the proposed allocation for Main Street to the Eligible Directors of the Main Street board of directors. Each board of directors, including a majority of the Eligible Directors of each boardof directors, must approve each proposed co-investment transaction and the associated allocations therewith prior to the consummation of any co-investment transaction. No independent director on our board of directors or Main Street's board of directors will have any direct or indirect financial interest in any co-investment transaction or any interest in any related portfolio company, other than through an interest (if any) in our or Main Street's securities, as applicable. Additional information regarding the operation of the co-investment program is set forth in the order granting our exemptive relief, which may be reviewed on the SEC's website at www.sec.gov.

In addition to the co-investment program described in this prospectus and in the exemptive relief, we may continue to co-invest in syndicated deals and secondary loan market purchases where price is the only negotiated point.

We expect that the debt we invest in will generally have stated terms of three to seven years. However, we are in no way limited with regard to the maturity or duration of any debt investment we may make, and we do not have a policy in place with respect to stated maturities of debt investments.

#### About Our Adviser

Our Adviser is a Texas limited partnership formed on April 13, 2012 that is registered as an investment adviser under the Investment Advisers Act of 1940, as amended (the "Advisers Act"). Our Adviser is wholly-owned by Hines. Hines is indirectly owned and controlled by Gerald D. Hines and Jeffrey C. Hines.

Hines has sponsored three publicly offered and non-traded REITs: Hines Real Estate Investment Trust, Inc. ("Hines REIT"), Hines Global REIT, Inc. ("Hines Global REIT II"). These REITS collectively had investments in aggregate gross real estate assets of approximately \$9.2 billion as of March 31, 2015. Sherri W. Schugart, our Chairman, President and Chief Executive Officer, and Ryan T. Sims, our Chief Financial Officer and Secretary, joined Hines in 1995 and 2003, respectively, and have substantial experience in private equity, real estate acquisitions and dispositions, public company management and administration and finance and have served as executive officers of companies in the REIT and investment real estate industries.

#### About Our Sub-Adviser

Pursuant to the Sub-Advisory Agreement, MSC Adviser, a wholly owned subsidiary of Main Street and a registered investment adviser, acts as our investment sub-adviser to identify, evaluate, negotiate and structure prospective investments, make investment and portfolio management recommendations for approval by our Adviser, monitor s our investment portfolio and provide s certain ongoing administrative services to our Adviser. Main Street's investment professionals possess over 100 years of collective investment experience. We believe the members of Main Street's investment team have significant experience in corporate finance, mergers and acquisitions and private equity investing.

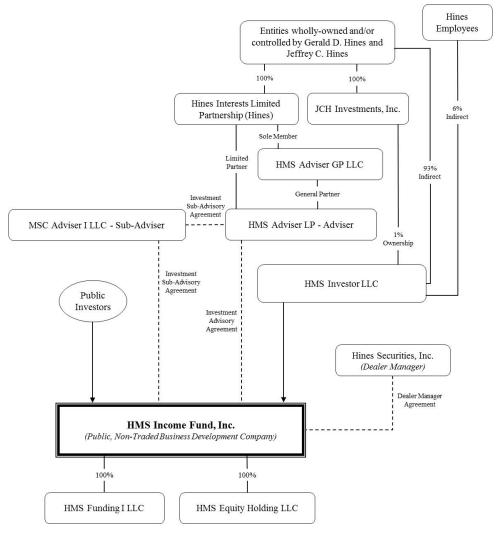
#### **About Main Street**

Main Street is an internally managed, listed BDC whose common stock trades on the New York Stock Exchange under the ticker symbol "MAIN". The same investment professionals who provide investment sub-advisory services to us comprise the investment management team of Main Street. Main Street has developed a reputation in the market place as a responsible and efficient source of financing, which has created a stream of proprietary deal flow. As of March 31, 2015, Main Street had debt and equity investments in LMM securities and over-the-counter debt securities with an aggregate fair value of approximately \$1.7 billion in over 190 portfolio companies. We believe that our Sub-Adviser's expertise in analyzing, valuing, structuring, negotiating and closing transactions provides us with a competitive advantage in offering customized financing solutions to LMM companies and in executing investments in over-the-counter debt securities. Main Street and our Sub-Adviser are based in Houston, Texas.

#### **About Our Sponsor**

Hines is our Sponsor. Hines is a fully integrated global real estate investment and management firm and, with its predecessor, has been investing in real estate and providing acquisition, development, financing, property management, leasing and disposition services for over 58 years. Hines provides real estate investment and management services to numerous investors and partners including pension plans, domestic and foreign institutional investors, high net worth individuals and retail investors. Hines is indirectly owned and controlled by Gerald D. Hines and his son Jeffrey C. Hines. As of December 31, 2014, Hines had approximately \$84.9 billion in assets under

management, which included 287 projects valued at approximately \$42.7 billion in assets that Hines managed as a fiduciary and included233 projects valued at approximately \$42.2 billion for which Hines provided third-party property management services. This portfolio represents assets owned by Hines, its affiliates and numerous third-party investors, including pension plans, domestic and foreign institutional investors, high net worth individuals and retail investors as well as assets Hines serves in an investment management role as a fiduciary, regardless of equity participation. Please see "Investment Objective and Strategies — About Our Sponsor" for more information regarding Hines.



### Plan of Distribution

We are offering on a continuous basis up to 150 million shares of our commonstock in this Offering. Our Dealer Manager is not required to sell any specific number or dollar amount of shares but will use its best efforts to sell the shares offered. The minimum permitted purchase by a single subscriber is \$2,500 in shares of our common stock. Subject to the requirements of state securities regulators with respect to sales to residents of their states, there is no minimum number of shares required to be sold in this Offering.

We held our initial closing under the Initial Offering on September 17, 2012, and currently conduct closings on a weekly basis. All subscription payments are placed in a segregated interest-bearing account and held in trust for our subscribers' benefit, pending release to us at the next scheduled weekly closing. We currently offer shares of our common stock on a continuous basis to the extent that our NAV per share increases, we will sell shares of our common stock at a price necessary to ensure that shares of our common stock are not sold at a price per share, after deduction of selli

ng commissions and Dealer Manager fees, that is below our NAV per share. In the event of a material decline in our NAV per share which we deem to be non-temporary, and that results in a 2.5% or higher decrease of our NAV per share below our then-current net offering price, and subject to certain other conditions, we will reduce our offering price accordingly.

Because the price per share of our common stock may change, persons who subscribe for shares in this Offering must submit subscriptions for a fixed dollar amount rather than for a number of shares and, as a result, may receive fractional shares of our common stock. Promptly following any adjustment to the offering price per share, we will file a prospectus supplement with the SEC disclosing the adjusted offering price, and we will also post the updated information on our website at www.HinesSecurities.com. Information contained on our website is not incorporated by reference into this prospectus, and you should not consider that information to be part of this prospectus.

The following table summarizes adjustments we have made to our per share public offering price and the closing date on which such adjustments were effective.

First Effective Closing Date	Per Share Public Offering Price
June 4, 2012	\$ 10.00
January 15, 2015	\$ 9.75
May 7, 2015	\$ 9.90

#### **Suitability Standards**

Pursuant to applicable state securities laws, shares of common stock offered through this prospectus are suitable only as a long-term investment for persons of adequate financial means who have no need for liquidity in this investment. There is no public market for the shares, nor is one expected to develop, which means that it will be difficult for stockholders to sell their shares. As a result, we have established suitability standards that require investors to have either (i) a net worth (not including home, furnishings, and personal automobiles) of at least \$70,000 and an annual gross income of at least \$70,000, or (ii) a net worth (not including home, furnishings, and personal automobiles) of at least \$250,000. Our suitability standards also require that a potential investor (1) be positioned to reasonably benefit from an investment in shares of our common stock based on such investor's overall investment objectives and portfolio structuring; (2) be able to bear the economic risk of the investment based on the prospective stockholder's overall financial situation; and (3) have an apparent understanding of (a) the fundamental risks of the investment, (b) the risk that such investor may lose his or her entire investment, (c) the lack of liquidity of the shares, (d) the background and qualifications of our Advisers and (e) the tax consequences of the investment. For additional information, see "Suitability Standards."

#### How to Subscribe

Investors who meet the suitability standards described in this prospectus may purchase shares of our common stock. Investors seeking to purchase shares of our common stock should proceed as follows:

- Read this entire prospectus and all appendices and supplements accompanying this
  prospectus.
- Complete the execution copy of the subscription agreement. A specimen copy of the subscription agreement, including instructions for completing it, is included in this
  prospectus as Appendix A.
- Deliver a check for the full purchase price of the shares of our common stock being subscribed for along with the completed subscription agreement to the selected broker-dealer. You should make your check payable to "HMS Income Fund, Inc." You must initially invest at least \$2,500 in shares of our common stock to be eligible to participate in this Offering. Any purchases thereafter must be at least \$500, except for purchases made pursuant to our distribution reinvestment plan.
- By executing the subscription agreement and paying the total purchase price for the shares of our common stock subscribed for, each investor attests that he or she meets the suitability standards as stated in the subscription agreement and agrees to be bound by all of its terms.

All subscription proceeds are placed in a segregated interest-bearing account and held in trust for our subscribers' benefit pending acceptance of subscriptions and closing the sale and issuance of shares. We accept subscriptions and admit new stockholders at weekly closings. Subscriptions are effective only upon our acceptance, and we reserve the right to reject any subscription in whole or in part. Subscriptions will be accepted or rejected within 30 days of receipt by us and, if rejected, all funds shall be returned to subscribers without interest and without deduction for any expenses within ten business days from the date the subscription is rejected. We are not permitted to accept a subscription for shares of our common stock until at least five business days after the date you receive the final prospectus. In addition, certain states may require us to sell a minimum number or dollar amount of shares prior to selling shares to residents of those states.

An approved trustee must process and forward to us subscriptions made through IRAs, Keogh plans and 401(k) plans. In the case of investments through IRAs, Keogh plans and 401(k) plans, we will send the confirmation and notice of our acceptance or rejection to the trustee.

#### Use of Proceeds

We intend to use the net proceeds from this Offering to make investments in accordance with our investment objective and strategies described in this prospectus or any prospectus supplement, to make investments in marketable securities and idle funds investments, which may include investments in secured intermediate term bank debt, rated debt securities and other income producing investments, to pay our operating expenses and other cash obligations, and for general corporate purposes. Our ability to achieve our investment objective may be limited to the extent that the net proceeds from the Offering, pending full investment, are held in interest-bearing deposits or other short-term instruments.

### **Credit Facilities**

On March 11, 2014, we entered into a \$70 million senior secured revolving credit facility (the "Capital One Credit Facility") with Capital One, National Association ("Capital One"), as the administrative agent, and with Capital One and the other banks (collectively, the "Lenders"). The Capital One Credit Facility has subsequently been amended on multiple occasions, most recently on May 29, 2015, increasing the revolver commitments to \$125 million, with an accordion provision allowing the borrowing capacity to increase up to \$150 million. Borrowings under the Capital One Credit Facility bear interest, subject to the Company's election, on a per annum basis equal to (i) the adjusted LIBOR rate plus 2.75% or (ii) the base rate plus 1.75%. The base rate is defined as the higher of (a) the prime rate or (b) the Federal Funds Rate (as defined in the credit agreement) plus 0.5%. The adjusted LIBOR rate is defined in the credit agreement for the Capital One Credit Facility as the LIBOR rate plus such amount as adjusted for statutory reserve requirements for Eurocurrency liabilities. We pay unused commitment fees of 0.25% per annum on the unused revolver commitments if more than 50% of the revolver commitments are being used and a commitment fee of 0.375% per annum on the unused revolver commitments are being used.

The Capital One Credit Facility, as amended, permits the creation of certain "Structured Subsidiaries," which are not guarantors under the Capital One Credit Facility and which are permitted to incur debt outside of the Capital One Credit Facility. Borrowings under the Capital One Credit Facility are secured by all of our assets, except the assets of Structured Subsidiaries, as well as all of the assets of, and a pledge of equity ownership interests in, any of our future subsidiaries, which would be joined as guarantors. The credit agreement for the Capital One Credit Facility contains affirmative and negative covenants usual and customary for credit facilities of this nature, including maintaining a certain interest coverage ratio and asset coverage ratio, maintaining a minimum consolidated tangible net worth, excluding the Structured Subsidiaries, limitations regarding industry concentration and anti-hoarding provisions to protect the collateral under the Capital One Credit Facility. Further, the credit agreement contains usual and customary default provisions including: (i) a default in the payment of interest and principal; (ii) insolvency or bankruptcy; (iii) a material adverse change in our business; or (iv) breach of any covenant, representation or warranty in the loan agreement or other credit documents and failure to cure such breach within defined periods. Additionally, the Capital One Credit Facility requires us to obtain written approval from the administrative agent prior to entering into any material amendment, waiver or other modification of any provision of the Investment Advisory Agreement. As of March 31, 2015 and December 31, 2014, we were not aware of any instances of noncompliance with covenants related to the Capital One Credit Facility. The maturity date of the Capital One Credit Facility is March 11, 2017, and the Company has two, one-year extension options subject to approval of the Lenders.

On June 2, 2014, our wholly owned Structured Subsidiary, HMS Funding I LLC, a Delaware limited liability company ("HMS Funding"), entered into a credit agreement (the "Deutsche Bank Credit Facility") among HMS Funding, as borrower, the Company, as equityholder and as servicer, Deutsche Bank AG, New York Branch ("Deutsche Bank"), as administrative agent, the financial institutions party thereto as lenders (together with Deutsche Bank, the "HMS Funding Lenders"), and U.S. Bank National Association (the "Collateral Agent"), as collateral agent and collateral custodian. The Deutsche Bank Credit Facility provided for an initial borrowing capacity of \$50 million, subject to certain limitations, including limitations with respect to HMS Funding's investments, as more fully described in the agreement. The Deutsche Bank Credit Facility has subsequently been amended on multiple occasions, most recently on June 17, 2015, increasing the revolver commitments to \$335 million. We contribute certain assets to HMS Funding from time to time, as permitted under our Capital One Credit Facility, as collateral to secure the Deutsche Bank Credit Facility. The Deutsche Bank Credit Facility matures on June 16, 2020, at which point all outstanding advances are due.

Under the Deutsche Bank Credit Facility, as amended, interest is calculated as the sum of the one-month LIBOR plus the applicable margin of 2.50%. The Deutsche Bank Credit Facility provides for a revolving period until December 16, 2017, unless otherwise extended with the consent of the HMS Funding Lenders. The amortization period begins the day after the last day of the revolving period and ends on the maturity date. During the amortization period, HMS Funding cannot borrow any remaining unfunded commitment, the applicable margin will increase by 0.25%, and a portion of interest income and all principal collections will be applied to the outstanding loan balance. During the revolving period, HMS Funding will pay a utilization fee equal to 2.50% of the undrawn amount of the required ut

ilization, which is 75% of the loan commitment amount. Additionally, HMS Funding will incur an undrawn fee equal to 0.40% of the difference between the aggregate commitments and the outstanding advances under the facility, provided that the undrawn fee relating to any utilization shortfall shall not be payable to the extent that the utilization fee relating to such utilization shortfall is incurred.

HMS Funding's obligations under the Deutsche Bank Credit Facility are secured by a first priority security interest in its assets, including all of the present and future property and assets of HMS Funding. The Deutsche Bank Credit Facility contains affirmative and negative covenants usual and customary for credit facilities of this nature, including maintaining a positive tangible net worth, limitations on industry concentration and complying with all applicable laws. The Deutsche Bank Credit Facility contains usual and customary default provisions including: (i) a default in the payment of interest and principal; (ii) insolvency or bankruptcy of the Company; (iii) the occurrence of a change of control; or (iv) any uncured breach of a covenant, representation or warranty in the Deutsche Bank Credit Facility. As of March 31, 2015 and December 31, 2014, we are not aware of any instances of noncompliance with covenants related to the Deutsche Bank Credit Facility.

As of March 31, 2015, we had \$105.0 million outstanding and zero available under our Capital One Credit Facility, and approximately \$159.0 million outstanding and \$41.0 million available under the Deutsche Bank Credit Facility, both of which we estimated approximated fair value and subject to certain limitations and the asset coverage restrictions under the 1940 A ct. As of December 31, 2014, we had approximately \$87.9 million outstanding and \$17.1 million available under our Capital One Credit Facility, and approximately \$95.0 million outstanding and \$30.0 million available under the Deutsche Bank Credit Facility, both of which we estimated approximated fair value and subject to certain limitations and the asset coverage restrictions under the 1940 A ct.

As of July 15, 2015, we had approximately \$115.0 million outstanding and \$10.0 million available under our Capital One Credit Facility, and approximately \$208.0 million outstanding and \$127.0 million available under the Deutsche Bank Credit Facility, both of which we estimated approximated fair value and subject to certain limitations and the asset coverage restrictions under the 1940 Act.

As a BDC, we generally are required to meet a coverage ratio of total assets to total borrowings and other senior securities, which include all of our borrowings and any preferred stock that we may issue in the future, of at least 200%. Stated differently, the amount of our total borrowings and other senior securities as a percentage of our total assets cannot exceed 50%. If this ratio declines below 200%, we cannot incur additional debt and could be required to sell a portion of our investments to repay some debt when it is disadvantageous to do so. For more information regarding the risks related to our use of leverage, see "Risk Factors - Risks Related to Business Development Companies" and "Risk Factors - Risks Relating to Debt Financing."

### **Share Repurchase Program**

During the term of this Offering, we do not intend to list our shares on a securities exchange, and we do not expect there to be a public market for our shares. As a result, if you purchase shares of our common stock, your ability to sell your shares will be limited.

Our board of directors has authorized a share repurchase program pursuant to which we intend to conduct quarterly tender offers to allow our stockholders to sell their shares back to us. Tender offers will be conducted in accordance with Rule 13e-4 under the Securities Exchange Act of 1934, as amended (the "Exchange Act"), and we expect the closing date of each tender offer to be during the last weeks of March, June, September and December, subject to weekends and holidays. Tender offers will be made at a price per share equal to the NAV per share, as determined by us within 48 hours prior to the repurchase date. Our share repurchase program includes numerous restrictions that limit your ability to sell your shares.

Unless our board of directors determines otherwise, we will limit the number of shares we repurchase (i) in any calendar year to the proceeds we receive from the sale of shares of our common stock under our distribution reinvestment plan during the trailing four quarters and (ii) in any calendar quarter to 2.5% of the weighted average number of shares of common stock outstanding during the trailing four quarters. See "Distribution Reinvestment Plan." At the sole discretion of our board of directors, we may also use cash on hand, cash available from borrowings and cash from liquidation of investments to repurchase shares. Under our share repurchase program, you may tender all of the shares of our common stock that you own.

To the extent the number of shares of our common stock tendered to us exceeds the number of shares we have offered to repurchase in any particular tender offer, we will repurchase shares on a pro rata basis. Moreover, we will have no obligation to repurchase shares if the repurchase would violate the 1940 Act, or restrictions imposed by Maryland law, which prohibits distributions that would cause a corporation to fail to meet statutory tests of solvency. The foregoing limitations and restrictions may prevent us from accommodating all repurchase requests made in any year.

Tender offers to repurchase our shares will only be conducted when our board of directors determines it is in our best interests to repurchase shares of our common stock. Factors the board of directors are expected to consider include:

 the effect of such repurchases on our qualification as a RIC (including the consequences of any necessary asset sales);

- · the liquidity of our assets (including fees and costs associated with disposing of assets);
- · our investment plans and working capital requirements;
- the relative economies of scale with respect to our size;
- · our history in repurchasing shares or portions thereof; and
- the condition of the securities markets.

There is no assurance that our boardof directors will exercise its discretion to continue to offer to repurchase shares or that there will be sufficient funds available to accommodate all of our stockholders' requests for repurchase. As a result, we may repurchase less than the full amount of shares that you request to have repurchased. If we do not repurchase the full amount of your shares that you have requested to be repurchased, or we determine not to make repurchases of our shares, you will likely not be able to dispose of your shares, even if we under-perform. Any periodic repurchase offers will be subject in part to our available cash and compliance with the RIC qualification and diversification rules and the 1940 Act. Stockholders will not pay a fee to us in connection with our repurchase of shares under the share repurchase program.

The following table summarizes the tender offers that the Company has conducted to date throughJune 30, 2015.

For The Quarter End	ed Repurchase Date	Shares Repurchased	Percentage of Shares Tendered That Were Repurchased	Repurchase Price Per Share	Aggregate Consideration for Repurchased Shares (In Thousands)
September 30, 2013	_	_	—%	\$	s —
December 31, 2013	December 31, 2013	395.00	100 %	\$ 8.89	\$ 3,512
March 31, 2014	March 31, 2014	1,666.67	100 %	\$ 8.85	\$ 14,750
June 30, 2014	June 30, 2014	9,763.27	100 %	\$ 8.87	\$ 86,600
September 30, 2014	September 30, 2014	6,092.90	100 %	\$ 8.82	\$ 53,739
December 31, 2014	December 17, 2014	340.00	100 %	\$ 8.51	\$ 2,893
March 31, 2015	March 25, 2015	33,841.99	100 %	\$ 8.54	\$ 289,011
June 30, 2015	June 24, 2015	52,799.32	100 %	\$ 8.71	\$ 459,882

See "Description of Our Securities - Limited Repurchase Rights" and "Share Repurchase Program."

### **Liquidity Strategy**

Our shares of common stock have no preemptive, exchange, conversion or redemption rights and are freely transferable, except where their transfer is restricted by federal and state securities laws or by contract. We do not currently intend to list our shares on an exchange and do not expect a public trading market to develop for the shares in the foreseeable future. Because of the lack of a trading market for our shares, stockholders may not be able to sell their shares promptly or at a desired price. Furthermore, shares transferred by investors may be transferred at a discount to our current NAV. We intend to explore a potential liquidity event for our stockholders between four and six years following the end of our offering period of this Offering. However, we may explore or complete a liquidity event sooner or later than that time period. We expect the Offering to terminate on or before the third (3rd) anniversary of the effectiveness date of the registration statement of which this prospectus forms a part.

We may determine not to pursue a liquidity event if we believe that then-current market conditions are not favorable for a liquidity event and that such conditions will improve in the future. A liquidity event could include (1) the sale of all or substantially all of our assets either on a complete portfolio basis or individually followed by a liquidation, (2) a listing of our shares on a national securities exchange, or (3) a merger or another transaction approved by our board of directors in which our stockholders will receive cash or shares of a publicly traded company. While our intention is to explore a potential liquidity event between four and six years following the completion of our offering period, there can be no assurance that a suitable transaction will be available or that market conditions for a liquidity event will be favorable during that timeframe. See "Risk Factors — Risks Relating to the Offering and Our Common Stock."

Prior to the completion of a liquidity event, if any, our share repurchase program may provide a limited opportunity for you to have your shares of common stock repurchased, subject to certain restrictions and limitations, at a price which may reflect a discount from the purchase price you paid for the shares being repurchased. See "Share Repurchase Program" for a detailed description of our share repurchase program.

### **Investment Advisory Fees**

Under our Investment Advisory Agreement, we pay our Adviser a fee for its services consisting of two components — a management fee and an incentive fee. The Sub-Advisory Agreement provides that our Sub-Adviser will receive 50% of all fees payable to HMS Adviser und

er the Investment Advisory Agreement. The management fee is calculated at an annual rate of 2.0% of our average gross assets. The management fee is payable quarterly in arrears, and is calculated based on the average value of our gross assets at the end of the two most recently completed calendar quarters. The term "gross assets" means total assets of the Company as disclosed on the Company's balance sheet. "Average gross assets" are calculated based on the Company's gross assets at the end of the two most recently completed calendar quarters.

The incentive fee consists of two parts. The first part, which we refer to as the subordinated incentive fee on income, is calculated and payable quarterly in arrears based on our pre-incentive fee net investment income for the immediately preceding quarter. The subordinated incentive fee on income is equal to 20% of our pre-incentive fee net investment income for the immediately preceding quarter, expressed as a quarterly rate of return on adjusted capital at the beginning of the most recently completed calendar quarter, exceeding 1.875% (or 7.5% annualized), subject to a "catch up" feature. For purposes of this fee, adjusted capital means cumulative gross proceeds generated from sales of our common stock (including proceeds from our distribution reinvestment plan) reduced for non-liquidating distributions, other than distributions of profits, paid to our stockholders and amounts paid for share repurchases pursuant to our share repurchase program.

The second part of the incentive fee, referred to as the incentive fee on capital gains, is an incentive fee on realized capital gains earned from our portfolio and is determined and payable in arrears as of the end of each calendar year (or upon termination of the Investment Advisory Agreement). This fee equals 20.0% of our incentive fee capital gains, which is equal to our realized capital gains on a cumulative basis from inception, calculated as of the end of each calendar year, computed net of all realized capital losses and unrealized capital depreciation on a cumulative basis, less the aggregate amount of any previously paid capital gain incentive fees. See "Investment Advisory and Administrative Services Agreement — Advisory Fees" for a description of the investment advisory fees payable to our Advisers pursuant to such agreements.

#### Management and Incentive Fee Waiver

On May 31, 2012, we and our Advisers entered into a conditional fee waiver agreement and subsequent amendments, pursuant to which, for a period from June 4, 2012 to December 31, 2013, our Advisers could waive all fees upon the occurrence of any event that, in our Advisers' sole discretion, is deemed necessary including (but not automatically triggered by) our estimate that a distribution declared and payable to our stockholders during the fee waiver period represents, or would represent when paid, a return of capital for U.S. federal income tax purposes. We refer to this conditional fee waiver agreement, as amended from time to time, as the "Conditional Fee Waiver Agreement." Further, the agreement contains a clause which states that at the sole and absolute discretion of our board of directors, in future periods, previously waived fees may be paid to our Advisers if and only to the extent that our cumulative net increase in net assets resulting from operations exceeds the amount of cumulative distributions paid to stockholders. The previously waived fees are potentially subject to repayment by us, if at all, within a period not to exceed three years from the date of each respective fee waiver.

On December 30, 2013, we and our Advisers agreed to an amendment to the Conditional Fee Waiver Agreement which extended the term of the fee waiver with respect to our Adviser through December 31, 2014. The terms of the fee waiver were not extended with respect to the Sub-Adviser, whose waiver expired on December 31, 2013 (except with respect to a subordinated incentive fee on income payable for the period October 1, 2014 to December 31, 2014, which the Sub-Adviser agreed to waive).

On April 15, 2015, we and our Advisers agreed to a further amendment (the "Fee Waiver Amendment") to the Conditional Fee Waiver Agreement. Under the Fee Waiver Amendment, our Advisers have agreed to extend the term of the fee waiver with respect to our Adviser through December 31, 2015. Our Adviser has no obligation to waive fees pursuant to the Conditional Fee Waiver Agreement after December 31, 2015, unless the fee waiver period is further extended. The terms of the fee waiver were not extended with respect to our Sub-Adviser (except for the subordinated incentive fee on income for the period January 1, 2015 to March 31, 2015, which our Sub-Adviser agreed to waive).

In a separate agreement between our Adviser and our Sub-Adviser dated April 15, 2015 and effective January 1, 2015, our Sub-Adviser agreed to conditionally reimburse our Adviser for 50% of the fees waived each quarter in 2015, up to \$200,000 in total waived fees per quarter. If the total amount conditionally reimbursed by our Sub-Adviser in 2015 is less than both (i) 50% of the fees waived by our Adviser for 2015 excluding any previously reimbursed amounts and (ii) \$400,000, then our Sub-Adviser shall reimburse our Adviser, in connection with the payment of management fees to our Sub-Adviser for the fourth quarter of 2015, the difference between (A) 50% of the fees waived by our Adviser for 2015 excluding any previously reimbursed amounts minus (B) any amounts conditionally reimbursed by our Sub-Adviser in 2015, up to a maximum of \$400,000 of total conditional reimbursements by our Sub-Adviser.

Reimbursement of previously waived fees will only be permitted with the approval of our board of directors and if our operating expense ratio is equal to or less than our operating expense ratio at the time the corresponding fees were waived and if the annualized rate of regular cash distributions to stockholders is equal to or greater than the annualized rate of the regular cash distributions at the time the corresponding fees were waived.

For the three months ended March 31, 2015 and 2014, we incurred base management fees of approximately \$3.0 million and \$606,000, respectively, and the Advisers waived base management fees of \$0 and \$303,000, respectively. Accordingly, net of waivers, we paid base management fees of approximately \$3.0 million for the three months ended March 31, 2015 and paid base management fees of approximately \$303,000 for the three months ended March 31, 2014. For the three months ended March 31, 2015 and 2014, we incurred capital gains incentive fees of \$0 and \$0, respectively, and subordinated incentive fees on income of \$358,000 and \$0, respectively. For the three months ended March 31, 2015 and 2014, the Advisers waived capital gains incentive fees of \$0 and \$0, respectively, and subordinated incentive fees on income of \$358,000 and \$0, respectively. For the three months ended March 31, 2015 and 2014, we did not record an accrual for any previously waived fees. Any future reimbursement of previously waived fees to the Advisers will not be accrued until the reimbursement of the waived fees becomes probable and estimable, which will be upon approval of our board of directors. To date none of the previously waived fees have been approved by the board of directors for reimbursement.

For the years ended December 31, 2014, 2013, and 2012, we incurred base management fees of approximately\$5.6 million, \$779,000 and \$232,000, respectively, and our Advisers waived base management fees of \$1.8 million, \$779,000 and \$232,000, respectively. Accordingly, net of waivers, we paid base management fees of approximately \$3.8 million for the year ended December 31, 2014, and no base management fees for either of the years ended December 31, 2013 and 2012. For theyears ended December 31, 2014, 2013, and 2012, we incurred capital gains incentive fees of approximately\$0, \$5,000 and \$3,000, respectively, and subordinated incentive fees on income of \$451,000, \$0 and \$123,000, respectively. For the years ended December 31, 2014, 2013 and 2012, our Advisers waived capital gains incentive fees of \$0, \$5,000 and \$3,000, respectively, and subordinated incentive fees on income of \$451,000, \$0 and \$123,000, respectively. During the years ended December 31, 2014, 2013 and 2012, we did not record an accrual for any previously waived fees. Any reimbursement of previously waived fees to our Advisers will not be accrued until the reimbursement of the waived fees become probable and estimable, which will be upon approval by our board of directors. To date none of the previously waived fees has been approved by the board of directors for reimbursement.

On November 11, 2013, we entered into an Expense Support and Conditional Reimbursement Agreement (the "2013 Expense Reimbursement Agreement") with the Adviser. Under the 2013 Expense Reimbursement Agreement, until December 31, 2013 or a prior date mutually agreed to by both parties, the Adviser will pay us up to 100% of our operating expenses (the "Expense Support Payment") in order to achieve a reasonable level of expenses relative to our investment income (the "Operating Expense Objective"). Operating expenses are defined as 2013 third party operating costs and expenses incurred by us under generally accepted accounting principles for investment management companies. The board of directors, in its sole discretion, may approve the repayment of unreimbursed Expense Support Payments (a "Reimbursement Payment") upon a determination by the board of directors that we have achieved the Operating Expense Objective in any quarter following receipt by us of an Expense Support Payment. Under the 2013 Expense Reimbursement Agreement, any unreimbursed Expense Support Payment may be reimbursed by us within a period not to exceed three years from the date each respective Expense Support Payment was determined. Any Expense Support Payments that remain unreimbursed three years after such payment will be permanently waived. Pursuant to the terms of the 2013 Expense Reimbursement Agreement, for the year ended December 31, 2013, the Adviser made an Expense Support Payment of \$153,000 to us.

On December 30, 2013, we agreed to an Expense Support and Conditional Reimbursement Agreement with the Adviser, which was subsequently amended on March 31, 2014, June 30, 2014 and September 30, 2014 (as amended, the "2014 Expense Reimbursement Agreement"). Under the 2014 Expense Reimbursement Agreement, until December 31, 2014, or a prior date mutually agreed to by both parties, the Adviser, at its sole discretion, will pay to us an Expense Support Payment in order to achieve the Operating Expense Objective. Operating expenses are defined as third party operating costs and expenses incurred by the Company between January 1, 2014, and December 31, 2014, under generally accepted accounting principles for investment management companies. The board of directors, in its sole discretion, may approve a Reimbursement Payment upon a determination by the board of directors that we have achieved the Operating Expense Objective in any quarter following receipt by us of an Expense Support Payment. Under the 2014 Expense Reimbursement Agreement, any unreimbursed Expense Support Payment may be reimbursed by us within a period not to exceed three years from the date each respective Expense Support Payment was determined, but only after any Expense Support Payment amounts have been reimbursed under the 2013 Expense Reimbursement Agreement. Any Expense Support Payments that remain unreimbursed three years after such payment will be permanently waived. The 2014 Expense Reimbursement Agreement may be terminated by us at any time, and shall automatically terminate upon termination of the Investment Advisory Agreement or upon our liquidation or dissolution.

During the year ended December 31, 2014, we received an Expense Support Payment of\$328,000, which the Adviser paid to us on October 30, 2014. The Expense Support Payment from the Adviser of \$328,000 may be reimbursed by us within a period not to exceed three years, subject to approval by our board of directors. As discussed above, the reimbursement of this Expense Support Payment from us to the Adviser is only permitted after the reimbursement of the Expense Support Payment of \$153,000 that was made in 2013. As of December 31, 2014, none of these amounts have been approved for reimbursement by theboard of directors.

On April 15, 2015, we and our Adviser agreed to amendments to the 2013 Expense Reimbursement Agreement and the 2014 Expense Reimbursement Agreement, in which reimbursement of Expense Support Payments made under the 2013 Expense Reimbursement Agreement and the 2014 Expense Reimbursement Agreement will be made in accordance with and subject to the Fee Waiver Amendment. Per the Fee Waiver Amendment, reimbursements of waived fees in calendar year 2015 and beyond will be determined quarterly. Thus,

in any quarter where a surplus exists, that surplus will be available, subject to approval of our board of directors, to reimburse waived fees and Expense Support Payments as follows:

- First, to reimburse waived fees related to any preceding calendar quarter(s) within the same calendar year:
- Second, to reimburse 2013 Expense Support Payments;
- 3. Third, to reimburse 2014 Expense Support Payments;
- Fourth, to reimburse waived fees related to prior years, beginning with the earliest year eligible for reimbursement.

#### Administration

Under the Investment Advisory Agreement and Sub-Advisory Agreement, we are required to pay or reimburse the Advisers for administrative services expenses, which include all costs and expenses related to the day-to-day administration and management of the Company not related to advisory services. On April 15, 2015, the Advisers extended the waiver of reimbursement of administrative services expenses from January 1, 2015 through June 30, 2015. For the three months ended March 31, 2015 and 2014, we incurred, and the Advisers waived the reimbursement of, administrative services expenses of \$437,000 and \$329,000, respectively. For the years ended December 31, 2014, 2013 and 2012, we incurred, and the Advisers waived the reimbursement of, administrative services expenses of approximately \$1.5 million, \$1.0 million and \$438,000, respectively. The waiver of the reimbursement of administrative service expenses is not subject to future reimbursement. In the future, we may decide to enter into a separate administration agreement with affiliates of the Advisers or a third party provider, pursuant to which we will reimburse such administrative expenses. See "Administrative Services"

#### **Conflicts of Interest**

Our Advisers and certain of their affiliates may experience certain conflicts of interest in connection with the management of our business affairs including the following:

- Our Advisers and their respective affiliates must allocate their time between advising us and managing other investment activities and business activities in which they may be involved, including, with respect to the Sub-Adviser, Main Street's ordinary day-to-day business of operating a publicly-traded BDC, and, with respect to the Adviser, certain programs sponsored by affiliates of HMS Adviser, as well as certain programs that may be sponsored by such affiliates in the future;
- The compensation payable by us to our Advisers and other affiliates has been approved by our board of directors consistent with the exercise of the requisite standard of care applicable to directors under Maryland law. Such compensation is payable, in most cases, whether or not our stockholders receive distributions and may be based in part on the value of assets acquired with leverage;
- Regardless of the quality of the assets acquired, the services provided to us or whether we pay distributions to our stockholders, our Advisers are entitled to receive compensation pursuant to the Investment Advisory Agreement and the Sub-Advisory Agreement;
- Except for certain restrictions on the Advisers set forth in the Sub-Advisory Agreement, our Advisers and their respective affiliates are not restricted from forming additional investment funds, from entering into other investment advisory relationships or from engaging in other business activities, even though such activities may be in competition with us and/or may involve substantial time and resources of our Advisers and their affiliates;
- To the extent permitted by the 1940 Act and SEC staff interpretations, our Advisers may determine it is appropriate for us and one or more other investment accounts
  managed by Main Street to participate in an investment opportunity. We, Main Street and certain of our respective affiliates have received exemptive relief
  allowing us to co-invest with Main Street pursuant to a specific investment program and subject to certain conditions. These co-investment opportunities may give
  rise to conflicts of interest or perceived conflicts of interest among us and the other participating parties; and
- Since Hines Securities, Inc., our Dealer Manager, is an affiliate of our Adviser, you will not have the benefit of an independent due diligence review and investigation of the type normally performed by an independent underwriter in connection with the offering of securities.

### Reports to Stockholders

Within 60 days after the end of the first three fiscal quarter s, we will distribute our quarterly report on Form 10-Q to all stockholders of record. In addition, we will distribute our annual report on Form 10-K to all stockholders of record within 120 days after the end of each fiscal year. Both our quarterly reports on Form 10-Q and our annual reports on Form 10-K are available on our website at www.HinesSecurities.com within 45 days of the end of each fiscal quarter and within 90 days of the end of each fiscal year, as applicable. These reports are also available on the SEC's website at www.sec.gov.

#### Distributions

Subject to our board of directors' discretion and applicable legal restrictions, our board of directors intends to authorize and we intend to declare ordinary cash distributions quarterly and pay such distributions on a monthly basis. We calculate each stockholder's specific

distribution amount for the month using daily record dates, and your distribution will begin to accrue at a daily distribution rate on the date we accept your subscription for shares of our common stock. Distributions are generally paid on the first business day following the completion of each month to which they relate.

The following table reflects the distributions per share that we have declared on shares of our common stock to date.

Date Declared	I	Record D	ate	Daily Per Share Rate(1)			
May 31, 2012	June 1, 2012	_	June 30, 2012	\$	0.00191781		
June 29, 2012	July 1, 2012	-	September 30, 2012	\$	0.00191781		
September 28, 2012	October 1, 2012	-	December 31, 2012	\$	0.00191781		
December 18, 2012	January 1, 2013	-	March 31, 2013	\$	0.00191781		
March 25, 2013	April 1, 2013	-	June 30, 2013	\$	0.00191781		
June 27, 2013	July 1, 2013	-	September 30, 2013	\$	0.00191781		
September 27, 2013	October 1, 2013	-	December 31, 2013	\$	0.00191781		
December 19, 2013	January 1, 2014	-	March 31, 2014	\$	0.00191781		
March 25, 2014	April 1, 2014	-	June 30, 2014	\$	0.00191781		
June 24, 2014	July 1, 2014	-	September 30, 2014	\$	0.00191781		
September 23, 2014	October 1, 2014	-	December 31, 2014	\$	0.00191781		
December 18, 2014	January 1, 2015	-	March 31, 2015	\$	0.00191781		
March 24, 2015	April 1, 2015	-	June 30, 2015	\$	0.00191781		
June 25, 2015	July 1, 2015	_	September 30, 2015	\$	0.00191781		

<sup>(1)</sup> The daily per share distribution rate represents an annualized distribution yield of 7.00% based on the original offering price of \$10.00 per share or an annualized distribution rate of 7.07% based on the current offering price of \$9.90, if it were maintained every-day for a twelve-month period.

For the period from January 1, 2014 through December 31, 2014, 99.51% of our distributions declared will be taxable to the investor as ordinary income and 0.49% will be treated as long-term capital gain for U.S. federal income tax purpose.

In addition, on September 13, 2012, our board of directors declared a special stock dividend of approximately 2.25 shares of our common stock per 100 shares of common stock. The stock dividend was issued on September 14, 2012 to stockholders of record on September 13, 2012. The purpose of this action was to ensure that our NAV per share did not exceed our current offering price, after deduction of selling commissions and Dealer Manager fees, as required by the 1940 Act.

We may fund our cash distributions from any sources of funds available, including proceeds from this Offering, borrowings, net investment income from operations, capital gains proceeds from the sale of assets, non-capital gains proceeds from the sale of assets, dividends or other distributions paid to us on account of preferred and common equity investments in portfolio companies and fee waivers from our Advisers. We have not established limits on the amount of funds we may use from available sources to make distributions. In addition, a portion of the distributions that we pay in the future may be funded as a result of the conditional fee waiver agreement with our Adviser, which fee waivers may be subject to repayment by us within three years from the date that each respective fee waiver was made. The purpose of this arrangement is to avoid such distributions being characterized as returns of capital for purposes of U.S. federal income tax. For the distributions declared during the year ended December 31, 2014, 20% of such amount was funded by fee waivers pursuant to the conditional fee waiver agreement and 3% were funded by expense support payments from our Adviser. We may still have distributions which could be characterized as a return of capital for tax purposes. You should understand that any such distributions are not entirely based on our investment performance and can only be sustained if we achieve positive investment performance in future periods and/or our Adviser continues to waive fees under the conditional fee waiver agreement. You should also understand that any future reimbursements to our Advisers will reduce the distributions that you would otherwise receive. There can be no assurance that we will achieve the performance necessary to sustain our distributions or that we will be able to pay distributions at all.

Our distributions may exceed our earnings, especially during the period before we have substantially invested the proceeds from this Offering. As a result, a portion of the distributions we make may represent a return of capital for U.S. federal income tax purposes. A return of capital is a return of your investment rather than earnings or gains derived from our investment activities. Stockholders will not recognize tax on a distribution consisting of a return of capital, however, the tax basis of shares must be reduced by the amount of any return of capital distributions. Any return of capital will result in an increase in the amount of any taxable gain (or a reduction in any deductible loss) on a subsequent disposition of such shares. See "Material U.S. Federal Income Tax Considerations." We have not established any limit on the extent to which we may use borrowings, if any, or proceeds from this Offering to fund distributions (which may reduce the amount of capital we ultimately invest in assets). There can be no assurance that we will be able to sustain distributions at any particular level or at all.

#### **Distribution Reinvestment Plan**

We have adopted an "opt in" distribution reinvestment plan pursuant to which you may elect to have the full amount of your cash distributions reinvested in additional shares of our common stock. For example, if our board of directors authorizes, and we declare, a cash distribution, then if you have "opted in" to our distribution reinvestment plan you will have your cash distributions reinvested in additional shares of our common stock, rather than receiving the cash distributions. Your reinvested distributions will purchase shares at a price equal to the current price that shares are sold in the Offering on such date minus the sales load. In the event that this Offering is suspended or terminated, then the reinvestment purchase price will be the NAV per share. See "Distribution Reinvestment Plan" and "Risk Factors — Federal Income Tax Risks."

#### Taxation

We have elected to be treated for U.S. federal income tax purposes as a RIC under Subchapter M of the Code. We intend to annually qualify as a RIC. As a RIC, we generally will not have to pay corporate-level U.S. federal income taxes on any ordinary income or capital gain that we distribute to our stockholders from our taxable earnings and profits. Even if we qualify as a RIC, we generally will be subject to corporate-level U.S. federal income tax on our undistributed taxable income and could be subject to U.S. federal excise, state, local and foreign taxes. To obtain and maintain our RIC tax treatment, we must meet specified source-of-income and asset diversification requirements and distribute annually at least 90% of our ordinary income and net short-term capital gain in excess of net long-term capital loss, if any. Depending on the amount of taxable income earned in a tax year in excess of distributions, we may choose to spill-over taxable income in excess of current year distributions into the next tax year and pay a 4% excise tax on such income in excess of distributions. Any such spill-over taxable income must be distributed through a distribution declared prior to filing the final U.S. federal income tax return related to the year which generated such taxable income. See "Material U.S. Federal Income Tax Considerations." For the three months ended March 31, 2015, we did not accrue an amount for any excise tax on the Company's estimated spillover taxable income.

#### **Corporate Information**

Our principal executive offices are located at 2800 Post Oak Boulevard, Suite 5000, Houston, Texas 77056-6118. We maintain a website atwww.HinesSecurities.com. Information contained on our website is not incorporated by reference into this prospectus, and you should not consider that information to be part of this prospectus.

#### FEES AND EXPENSES

The following table is intended to assist you in understanding the fees and expenses that an investor in this Offering will bear directly or indirectly. We caution you that some of the percentages indicated in the table below are estimates and may vary. Except where the context suggests otherwise, whenever this prospectus contains a reference to fees or expenses paid by "you," "us" or "HMS Income Fund, Inc.," or that "we" will pay fees or expenses, stockholders will indirectly bear such fees or expenses as investors in us.

#### Stockholder Transaction Expenses:

### Expenses (as a percentage of offering price)

Sales load to Dealer Manager <sup>(1)</sup>	10.00%
Offering expenses <sup>(2)</sup>	1.50 %
Distribution reinvestment plan expenses <sup>(3)</sup>	_
Total stockholder transaction expenses	11.50%
Annual expenses (as a percentage of net assets attributable to common stock)(4)	
Management fee <sup>(5)</sup>	3.19 %
Incentive fees <sup>(6)</sup>	0.32 %
Interest payments on borrowed funds <sup>(7)</sup>	1.56 %
Other expenses <sup>(8)</sup>	0.63 %
Total Annual Expenses <sup>(9)</sup>	5.70 %

### Example

The following example demonstrates the projected dollar amount of total cumulative expenses that would be incurred over various periods with respect to a hypothetical investment in shares of our common stock. In calculating the following expense amounts, we have assumed our annual operating expenses would remain at the percentage levels set forth in the table above and that stockholders would pay a selling commission of 7.00% and a Dealer Manager fee of 3.00% with respect to common stock sold by us in this Offering.

		1		3		5		10
	,	Year	1	Years	Y	ears	Y	l'ears
You would pay the following expenses on a \$1,000 investment, assuming a 5.00% annual return:	\$	167	\$	269	\$	369	\$	613
You would pay the following expenses on a \$1,000 investment, assuming a 5.00% annual return from								
realized capital gains:	\$	175	\$	293	\$	406	\$	671

The example and the expenses in the tables above should not be considered a representation of our future expenses, and actual expenses may be greater or less than those shown. While the example assumes, as required by the SEC, a 5.00% annual return, our performance will vary and may result in a return greater or less than 5.00%. The subordinated incentive fee on income under our Investment Advisory Agreement is unlikely to be material, assuming that the 5.00% annual return is generated entirely from investment income. If the 5.00% annual return is generated partly or entirely from realized capital gains, an incentive fee on capital gains under the Investment Advisory Agreement would likely be incurred. See "Investment Advisory and Administrative Services Agreement — Advisory Fees" for information concerning incentive fees. If we achieve sufficient returns on our investments to trigger an incentive fee on income of a material amount, both our distributions to our common stockholders and our expenses would likely be higher. In addition, while the example assumes reinvestment of all distributions at NAV, participants in our distribution reinvestment plan will receive a number of shares of our common stock, determined by dividing the total dollar amount of the distribution payable to a participant by the most recent offering price, net of all sales load. In no event will the shares sold pursuant to the distribution reinvestment plan be sold at a price that is below NAV. See "Distribution Reinvestment Plan" for additional information regarding our distribution expenses.

- (1)As shares are sold, you will pay a maximum sales load of10.00% for combined selling commissions and Dealer Manager fees to our Dealer Manager in accordance with the terms of the Dealer Manager agreement entered into between us and our Dealer Manager. Our Dealer Manager will engage unrelated, third-party participating broker-dealers in connection with offering our Shares. In connection with the sale of shares by participating broker-dealers, our Dealer Manager will collect 10.00% of the gross proceeds as sales load and will generally pay participating broker-dealers 7.00% of the gross proceeds from their allocated sales as a selling commission and retain 3.00% of the gross proceeds as a Dealer Manager fee. Our Dealer Manager may reallow a portion of the Dealer Manager fees to participating broker-dealers. See "Plan of Distribution."
- (2)The maximum size of the Offering is \$1.5 billion or 150 million shares of common stock sold at the current offering price of \$9.90. The offering expense ratio of 1.50% is based on the assumption that we will raise \$360.0 million in gross proceeds, as a result of selling 36.4 million shares of common stock at the current offering price of \$9.90 per share, during the following twelve months. Based on this offering expense ratio, the offering expenses (including due diligence expenses) incurred by the Company would be \$5.4 million, or \$0.15 per share of common stock. If we sold the maximum number of shares offered, or 150 million shares of common stock, at the current offering price of \$9.90 per share, and the offering expense ratio remained 1.50%, the offering expenses (including due diligence expenses) incurred by the Company would be \$22.3 million, or \$0.15 per share of common stock. Under our Investment Advisory Agreement, our Adviser will be responsible for the payment of our organization and offering expenses to the extent they exceed 1.5% of the aggregate gross proceeds from the Offering, without recourse against or reimbursement by us. Additionally, and in accordance with the terms of the Sub-Advisory Agreement, our Adviser and Sub-Adviser will share equally all non-reimbursed organization and offering expenses in excess of \$2 million, exclusive of sales and marketing costs incurred by the Adviser and its affiliates. Assuming that the offering expenses do not exceed the stated ratio of 1.50% of the aggregate gross proceeds from the Offering, our Advisers would not be responsible for the payment of any organization and offering expenses.
- (3)The expenses of the distribution reinvestment plan are included in other expenses. See "Distribution Reinvestment Plan."
- (4)Amount assumes we sell \$360.0 million worth of our common stock during the following twelve months and also assumes we borrow funds equal to 50% of our net assets. Actual expenses will depend on the number of shares we sell in this Offering and the amount of leverage we employ. Our expenses as a percentage of the offering price will increase proportionally to the extent we raise less than \$360.0 million in the Offering, over the next twelve months. There can be no assurance that we will sell \$360.0 million worth of our common stock in the next twelve months.
- (5)Our management fee is calculated at an annual rate of 2.00%, based on the average value of our gross assets, and is payable quarterly in arrears. The term "gross assets" means total assets of the Company as disclosed on the Company's balance sheet.

"Average gross assets" are calculated based on the Company's gross assets at the end of the two most recently completed calendar quarters. See "Investment Advisory and Administrative Services Agreement." If we finance a portion of our investments with borrowed funds, our management fee in relation to our net assets would be higher because the management fee is calculated on the basis of our gross assets (which includes any borrowings for investment purposes). This assumes that the value of net assets does not change during the period to which this table pertains. Under the Sub-Advisory Agreement, our Adviser has agreed to pay to the Sub-Adviser 50% of the fees our Adviser receives from us. Our Adviser has agreed to extend the term of the fee waiver through December 31, 2015, at its sole discretion, to the extent that a waiver would be necessary to ensure that distributions do not exceed realized net investment income. The terms of the fee waiver were not extended with respect to our Sub-Adviser (except for the subordinated incentive fee on income for the period January 1, 2015 to March 31, 2015, which our Sub-Adviser has agreed to waive). In a separate agreement between our Adviser and our Sub-Adviser dated April 15, 2015 and effective January 1, 2015, our Sub-Adviser agreed to conditionally reimburse our Adviser for 50% of the fees waived each quarter in 2015, up to \$200,000 in total waived fees per quarter. If the total amount conditionally reimbursed by our Sub-Adviser in 2015 is less than both (i) 50% of the fees waived by our Adviser for 2015 excluding any previously reimbursed amounts and (ii) \$400,000, then our Sub-Adviser shall reimburse our Adviser, in connection with the payment of management fees to our Sub-Adviser for the fourth quarter of 2015, the difference between (A) 50% of the fees waived by our Adviser for 2015 excluding any previously reimbursed amounts minus (B) any amounts conditionally reimbursed by our Sub-Adviser in 2015, up to a maximum of \$400,000 of total conditional reimbursements b

(6)The estimate for incentive fees assumes that incentive fees payable to our Advisers for the following twelve months will bear the same percentage to average net assets as (i) the incentive fees for 2014 (\$451,000, which were subsequently waived by the Advisers, as reported in our 2014 Form 10-K) bear to (ii) our average net assets for 2014 (\$142.6 million, as reported in our 2014 Form 10-K), which percentage is 0.32% for 2014. The percentage presented in the fees and expenses table is based on the assumptions that we sell \$360.0 million worth of our common stock during the following twelve months, borrow funds equal to 50% of net assets (including such borrowed funds), and achieve average net assets of approximately \$636.7 million during such time. Actual results for 2015 may differ materially from this estimate.

The incentive fees are based on our performance and will not be paid unless we achieve certain goals. In the event that we were to dispose of an investment and such disposition resulted in a capital gain, we may be required to pay the incentive fee on capital gains, as discussed below. The incentive fees, if any, are divided into two parts:

- (i) a subordinated incentive fee on income, calculated and payable quarterly in arrears, which, at a maximum, for any quarter in which our pre-incentive fee net investment income exceeds 1.875% of our adjusted capital (a rate of 7.5% per annum), will equal 20% of the amount of our pre-incentive fee net investment income, expressed as a quarterly rate of return on adjusted capital at the beginning of the most recently completed calendar quarter, subject to a catch-up feature. For purposes of this fee, adjusted capital means cumulative gross proceeds generated from sales of our common stock (including proceeds from our distribution reinvestment plan) reduced for non-liquidating distributions, other than distributions of profits, paid to our stockholders and amounts paid for share repurchases pursuant to our share repurchase program; and
- (ii) an incentive fee on capital gains that will equal 20% of our incentive fee capital gains (defined as cumulative realized capital gains less cumulative realized capital losses and unrealized capital depreciation), if any, less the aggregate amount of any previously paid incentive fee on capital gains.

Once fully invested, we expect the incentive fees we pay to increase to the extent we earn greater interest income or generate capital gains through our investments in portfolio companies. See "Management's Discussion and Analysis of Financial Condition and Results of Operations — Overview-Management Fee, Incentive Fee, and Administrative Expense Waiver" for more information concerning the conditional fee waiver agreement and "Investment Advisory and Administrative Services Agreement — Advisory Fees" for more information concerning the incentive fees.

- (7) We have and may continue to borrow funds to make investments, including before we have fully invested the proceeds of this continuous Offering. To the extent that we determine it is appropriate to borrow funds to make investments, the costs associated with such borrowing are indirectly borne by our investors. The figure in the table assumes we borrow for investment purposes an amount equal to 50% of our net assets and that the average annual interest rate on the amount borrowed is approximately 3.00%. The figure in the table also factors in the impact of the amortization of deferred financing fees. Our ability to incur leverage during the following twelve months depends, in large part, on the amount of money we are able to raise through the sale of shares registered in this Offering. We do not intend to issue preferred stock within a year of the effectiveness date of the registration statement of which this prospectus forms a part.
- (8) Other expenses are based on a projection of expenses we expect to incur in connection with administering our business during the following twelve months, including, specifically, fees pertaining to legal and audit services and the cost of our independent

directors. Also included is an estimate of internal administrative expenses, which include our allocable portion of the cost of our Chief F inancial and Chief C ompliance O fficers, and other administrative personnel. The reimbursement of administrative service expenses has been waived through June 30, 2015. The percentage presented in the table above is based on the assumptions that we sell \$360.0 million worth of our common stock during the following twelve months, borrow funds equal to 50% of net assets, and achieve average net assets of approximately \$636.7 million during such time, and does not reflect the impact of the waiver of the administrative expenses during the next twelve months. The effect of the waiver of administrative expenses reduces the other expenses as a percentage of net assets down to 0.38%. See "Management's Discussion and Analysis of Financial Condition and Results of Operations — Overview — Expenses."

(9)The total annual expenses ratio shown does not take into account the effect of the conditional fee waiver agreement and waivers of internal administrative expenses that are currently in effect. For the year ended December 31, 2014, our ratio of total annual expenses (\$8.0 million as reported in our 2014 Form 10-K) to average net assets for 2014 (\$142.6 million as reported in our 2014 Form 10-K), which included the effect of the conditional fee waiver agreement, internal administrative expense waivers, and expense support payment from our Adviser was 5.62%. Excluding the effect of the conditional fee waiver agreement, internal administrative expense waivers, and expense support payment from our Adviser our ratio of total annual expenses was 8.50%.

### COMPENSATION OF OUR DEALER MANAGER AND THE INVESTMENT ADVISER

Our Dealer Manager will receive compensation and reimbursement for services relating to this Offering, and we will compensate our Advisers for the investment and management of our assets. The most significant items of compensation, fees, expense reimbursements and other payments that we expect to pay to these entities and their affiliates are included in the table below. The selling commissions and Dealer Manager fee may vary for different categories of purchasers. See "Plan of Distribution." This table assumes the shares are sold through distribution channels associated with the highest possible selling commissions and Dealer Manager fees. For illustrations of how the management fee, the subordinated incentive fee on income and the incentive fee on capital gains are calculated, see "Investment Advisory and Administrative Services Agreement - Advisory Fees."

Estimated Amount

Type of Compensation	Determination of Amount	Estimated Amount for Maximum Offering (150 Million Shares) <sup>(1)</sup>
	Fees to our Dealer Manager	
Sales Load Selling commissions <sup>(2)</sup>	7.0% of gross offering proceeds from the Offering; all selling commissions are expected to be reallowed to selected broker-dealers.	\$103,950,000
Dealer Manager fee <sup>(2)</sup>	3.0% of gross proceeds, of which up to $1.5%$ may be reallowed to selected broker-dealers as a marketing fee.	\$44,550,000
	Reimbursement to Our Advisers	
Other organization and offering expenses <sup>(3)</sup>	We will reimburse our Advisers for the offering costs they incur on our behalf only to the extent of 1.5% of gross proceeds from the Offering.	\$22,275,000
	Investment Adviser Fees <sup>(4)</sup>	
Management fee	The management fee is calculated at an annual rate of 2.0% of our average gross assets. The term "gross assets" means total assets of the Company as disclosed on the Company's balance sheet. "Average gross assets" are calculated based on the Company's gross assets at the end of the two most recently completed calendar quarters. The management fee is payable quarterly in arrears. All or any part of the management fee not taken as to any quarter shall be deferred without interest and may be taken in such other quarter as the Adviser will determine. The management fee for any partial month or quarter will be appropriately pro rated.	This amount cannot be estimated since it is based upon the growth of the fund and the value of the investments.
	19	

#### **Determination of Amount**

Subordinated Incentive Fee on Income

The subordinated incentive fee on income is calculated and payable quarterly in arrears based on our pre-incentive fee net investment income for the immediately preceding quarter. The payment of the subordinated incentive fee on income is equal to 20% of our pre-incentive fee net investment income for the previous quarter, expressed as a quarterly rate of return on adjusted capital at the beginning of the most recently completed calendar quarter, exceeding 1.875% (or 7.5% annualized), subject to a "catch up" feature (as described below). We call this the "hurdle rate." For this purpose, pre-incentive fee net investment income means interest income, dividend income and any other income (including any other fees, such as commitment, origination, structuring, diligence and consulting fees or other fees that we receive from portfolio companies) accrued during the calendar quarter, minus our operating expenses for the quarter (including the base management fee, expenses payable under any administration agreement and any interest expense and dividends paid on any issued and outstanding preferred stock, but excluding the incentive fee). Pre-incentive fee net investment income includes, in the case of investments with a deferred interest feature (such as original issue discount debt instruments with payment-in-kind interest and zero coupon securities), accrued income that we have not yet received in cash. Pre-incentive fee net investment income does not include any realized capital gains, realized capital losses or unrealized capital appreciation or depreciation. For purposes of this fee, adjusted capital means cumulative gross proceeds generated from sales of our common stock (including proceeds from our distribution reinvestment plan) reduced for non-liquidating distributions, other than distributions of profits, paid to our stockholders and amounts paid for share repurchases pursuant to our share repurchase program. The subordinated incentive fee on income is payable for each quarter as follows:

- •No subordinated incentive fee on income is payable to the Adviser in any calendar quarter in which our pre-incentive fee net investment income does not exceed 1.875% (or 7.5% annualized) of adjusted capital;
- •100% of our pre-incentive fee net investment income, if any, that exceeds 1.875% (or 7.5% annualized) of adjusted capital but is less than or equal to 2.34375% (or 9.375% annualized) of adjusted capital in any calendar quarter is payable to the Adviser. This portion of the subordinated incentive fee on income is referred to as the "catch up" and is intended to provide the Adviser with an incentive fee of 20.0% on all of our pre-incentive fee net investment income as if the hurdle did not apply when our pre-incentive fee net investment income exceeds 2.34375% (or 9.375% annualized) of adjusted capital in any calendar quarter; and
- •For any quarter in which our pre-incentive fee net investment income exceeds 2.34375% (or 9.375% annualized) of adjusted capital, the subordinated incentive fee on income shall equal 20.0% of the amount of our pre-incentive fee net investment income, as the hurdle rate and catch-up will have been achieved.

These amounts cannot be estimated since they are based upon the performance of the assets held by us. We have limited prior performance, therefore, an estimate of these amounts would not be meaningful.

Type of Compensation	Determination of Amount	Estimated Amount for Maximum Offering (150 Million Shares) <sup>(1)</sup>
Incentive Fee on Capital Gains	The incentive fee on capital gains is earned on realized capital gains from the portfolio of the Company and is determined and payable in arrears as of the end of each calendar year (or upon	These amounts cannot be estimated since they are based
		.1

The incentive fee on capital gains is earned on realized capital gains from the portfolio of the Company and is determined and payable in arrears as of the end of each calendar year (or upon termination of the Investment Advisory Agreement). This fee equals 20.0% of our incentive fee capital gains, which equals our realized capital gains on a cumulative basis from inception, calculated as of the end of each calendar year, computed net of all realized capital losses and unrealized capital depreciation on a cumulative basis, less the aggregate amount of any previously paid capital gain incentive fees.

rnese amounts cannot be estimated since they are based upon the performance of the assets held by us. The amount of any incentive fee on capital gains earned on liquidated investments will be reported by us in our quarterly and annual financial statements filed with the SEC under the Exchange Act.

#### Other Expenses

Other Operating Expenses(3)

We will reimburse the actual expenses incurred by our Advisers or their affiliates, or any third-party administrator, in connection with the provision of Administrative Services (as opposed to investment advisory services) to us, including the personnel and related employment direct costs and overhead of our Advisers or their affiliates, or any third-party administrator. We will not reimburse for personnel costs in connection with services for which our Advisers or their affiliates or any third-party administrator receives a separate fee. In addition, we will not reimburse our Advisers for (i) rent or depreciation, capital equipment or other costs of its own administrative items, or (ii) salaries, fringe benefits, travel expenses and other administrative items incurred or allocated to any controlling person of our Advisers, in connection with the provision of investment advisory services (as opposed to Administrative Services) to us.

Actual expenses are dependent on actual expenses incurred by our Advisers or their affiliates, or any third-party, and, therefore, cannot be determined at this time

- (1) Assumes all shares are sold at the current offering price of \$9.90 per share with no reduction in selling commissions or Dealer Manager fees
- (2) In addition, our Dealer Manager may pay out of its Dealer Manager fee up to an additional 1.0% of gross offering proceeds from the sales of shares sold in the Offering by selected broker-dealers as reimbursement for distribution and marketing-related costs and expenses. The selling commission and Dealer Manager fee may be reduced or waived in connection with certain categories of sales, such as sales for which a volume discount applies, sales through investment advisers or banks acting as trustees or fiduciaries and sales to our affiliates. No selling commission or Dealer Manager fee will be paid in connection with sales under our distribution reinvestment plan.
- (3) The offering expense and other expense reimbursements we incur may include a portion of costs incurred by our Advisers, their respective members and affiliates on our behalf for the SEC registration fee, Financial Industry Regulatory Authority ("FINRA") filing fee, printing and mailing expenses, blue sky filing fees and expenses, accounting fees and expenses, transfer agent fees, advertising and sales literature, due diligence expenses, adviser personnel salaries and bank and other administrative expenses. Any such reimbursements will not exceed actual expenses incurred by our Advisers or their respective members or affiliates.
  - Our Advisers, or their respective affiliates, will be responsible for the payment of our cumulative organizational and offering expenses to the extent they exceed 1.5% of gross proceeds from the Offering of our common stock during our Offering period. Additionally, and in accordance with the terms of the Sub-Advisory Agreement, our Advisers will share equally all non-reimbursed, organization and offering expenses in excess of \$2 million, exclusive of sales and marketing costs incurred by the Advisers and their respective affiliates. For purposes of this paragraph, sales and marketing costs include all costs and expenses relating to advertisements and selling literature or brochures, sales meetings, sales training sessions, investor meetings, website hosting and other expenses directly related to the offer and sale of securities by the Company pursuant to this Prospectus.
- (4) Under the Sub-Advisory Agreement, the Sub-Adviser will receive 50% of all fees payable to HMS Adviser under the Investment Advisory Agreement.

Certain of the advisory fees payable to our Advisers are not based on the performance of our investments. See "Investment Advisory and Administrative Services Agreement" and "Certain Relationships and Related Party Transactions" for a more detailed description of the fees and expenses payable to our Advisers, our Dealer Manager and their affiliates and the conflicts of interest related to these arrangements.

### QUESTIONS AND ANSWERS ABOUT THIS OFFERING

Set forth below are some of the more frequently asked questions and answers relating to our structure, our management, our business and an offering of this type. See "Prospectus Summary" and the remainder of this prospectus for more detailed information about our structure, our management, our business, and this Offering.

# Q: What is a "BDC"?

A: BDCs are closed-end management investment companies that elect to be treated as business development companies under the 1940 Act. As such, BDCs are subject to only certain provisions of the 1940 Act, as well as the Securities Act of 1933, as amended (the "Securities Act"), and the Exchange Act. BDCs typically make investments in private or smaller public companies in the form of long-term debt or equity capital, with the goal of generating current income and/or potential capital growth. BDCs can be internally or externally managed and, if certain requirements are met, may qualify to elect to be taxed as "regulated investment companies" or RICs, for federal tax purposes.

## Q: Who is the Sponsor?

A: Hines is our Sponsor and the parent company of our Adviser. Hines is a fully integrated global real estate investment and management firm that, with its predecessor, has been investing in real estate and providing acquisition, development, financing, property management, leasing and disposition services for over 58 years. This experience includes credit evaluation and underwriting of tenants across numerous industries and geographic markets, including Middle Market companies. Hines provides real estate investment and management services to numerous investors and partners including pension plans, domestic and foreign institutional investors, high net worth individuals and retail investors. Hines is indirectly owned and controlled by Gerald D. Hines and his son Jeffrey C. Hines. As of December 31, 2014, Hines had approximately \$84.9 billion in assets under management, which included 287 projects valued at approximately \$42.7 billion in assets that Hines managed as a fiduciary and included 233 projects valued at approximately \$42.2 billion for which Hines provided third-party property management services. This portfolio represents assets owned by Hines, its affiliates and numerous third-party property management foreign institutional investors, high net worth individuals and retail investors as well as assets Hines serves in an investment management role as a fiduciary, regardless of equity participation. As of December 31, 2014, Hines and its affiliates had raised gross proceeds of \$5.6 billion through sponsored public programs. Please see "Investment Objective and Strategies — About Our Sponsor" for more information regarding Hines.

#### Q: Who is the Sub-Adviser?

A: We have entered in to a sub-advisory agreement pursuant to which MSC Adviser acts as our investment Sub-Adviser to identify, evaluate, negotiate and structure prospective investments, make investment and portfolio management recommendations for approval by our Adviser, monitor our investment portfolio and provide certain ongoing administrative services to our Adviser. For more information regarding the Sub-Adviser, see "Investment Objective and Strategies — About Our Sub-Adviser." MSC Adviser is a registered investment adviser that is a wholly owned subsidiary of Main Street, an internally managed BDC. Our Sub-Adviser's management team includes a unique group of professionals with over 100 years of collective investment experience. The members of our Sub-Adviser's investment team have broad investment backgrounds, with prior experience at private investment funds, investment banks and other financial services companies. Main Street and its wholly owned subsidiaries have developed a reputation in the market place as a responsible and efficient source of financing, which has created a stream of proprietary deal flow. As of March 31, 2015, Main Street had debt and equity investments in customized LMM securities and over-the-counter debt securities with an aggregate fair value o\$1.7 billion in over 190 portfolio companies. We leverage the Sub-Adviser's expertise in analyzing, valuing, structuring, negotiating and closing transactions, which we believe provides us with a competitive advantage in offering customized financing solutions to LMM companies and in executing investments in over-the-counter debt securities. Main Street and our Sub-Adviser are based in Houston, Texas. Main Street's common stock trades on the New York Stock Exchange under the ticker symbol "MAIN."

# Q: What is a "RIC"?

A: A "RIC" is an entity that has elected to be treated and qualifies as a regulated investment company under Subchapter M of the Code. A RIC generally does not have to pay corporate-level U.S. federal income taxes on any income or gain that it distributes to its stockholders from its tax earnings and profits. To qualify as a RIC, a company must, among other things, meet certain source-of-income and asset diversification requirements. In addition, in order to obtain RIC tax treatment, a company must distribute to its stockholders, for each taxable year, at least 90% of its "investment company taxable income," which is generally its net ordinary income plus the excess, if any, of net short-term capital gain over net long-term capital loss. As a RIC, we generally will be subject

to corporate-level U.S. federal income tax on our undistributed taxable income and could be subject to U.S. federal excise, state, local and foreign taxes. See "Material U.S. Federal Income Tax Considerations" for more information regarding RICs.

# Q: How are our investments selected and acquired?

A: Under the Sub-Advisory Agreement, the Sub-Adviser is primarily responsible for identifying and evaluating investment opportunities, providing due diligence information with respect to prospective investments, recommending investments to our Adviser and negotiating and structuring our investments. HMS Adviser oversees all investment activities and is ultimately responsible for making all investment decisions with respect to our portfolio. All investment decisions made by our Adviser will require the approval of its investment committee led by Alejandro Palomo, who serves as a director and member of the investment committee for HMS Adviser. Our board of directors, including a majority of independent directors, oversees and monitors our investment performance, reviews the compensation under the Investment Advisory Agreement and determines whether the provisions of the Investment Advisory Agreement and Sub-Advisory Agreement have been carried out.

As a BDC, we are subject to certain regulatory restrictions in making our investments, including limitations on our ability to co-invest with certain affiliates. However, we received exemptive relief from the SEC that permits us, subject to certain conditions, to co-invest with Main Street in certain transactions originated by Main Street and/or our Advisers. We expect that co-investment between us and Main Street will be the norm rather than the exception, as substantially all potential co-investments that are appropriate investments for us should also be appropriate investments for Main Street, and vice versa.

### Q: How does a "best efforts" offering work?

A: When securities are offered to the public on a "best efforts" basis, the broker-dealers participating in the offering are only required to use their best efforts to sell the offered securities. In this Offering, broker-dealers do not have a firm commitment or obligation to purchase any of the shares of common stock we are offering.

## Q: How long will this Offering last?

A: This is a continuous offering of our shares as permitted by the federal securities laws. We will file post-effective amendments to the registration statement of which this prospectus is a part that are subject to SEC review, to allow us to continue this Offering. Generally, state registrations are for a period of one year. We may be required to discontinue selling shares in any state in which our registration is not renewed or otherwise extended annually. We may terminate the Offering at any time.

# Q: Will I receive a stock certificate?

A: No. Our board of directors has authorized the issuance of shares of our capital stock without certificates. We expect that we will not issue shares in certificated form, although we may decide to issue certificates at such time, if ever, as we list our shares on a national securities exchange. All shares of our common stock are issued in book-entry form only. The use of book-entry registration protects against loss, theft or destruction of stock certificates and reduces the offering costs.

# Q: Who can buy shares of common stock in this Offering?

A: In general, you may buy shares of our common stock pursuant to this prospectus if you have either (1) a net worth of at least \$70,000 and an annual gross income of at least \$70,000, or (2) a net worth of at least \$250,000 (not including home, furnishings and personal automobiles). For this purpose, net worth does not include your home, home furnishings and personal automobiles. Our suitability standards also require that a potential investor (i) can reasonably benefit from an investment in us based on such investor's overall investment objectives and portfolio structuring; (ii) is able to bear the economic risk of the investment based on the prospective stockholder's overall financial situation; and (iii) has an apparent understanding of (a) the fundamental risks of the investment, (b) the risk that such investor may lose his or her entire investment, (c) the lack of liquidity of the shares, (d) the background and qualifications of our Advisers, and (e) the tax consequences of the investment. For specific requirements, see "Suitability Standards."

Generally, you must purchase at least \$2,500 in shares of our common stock. After you have satisfied the applicable minimum purchase requirement, additional purchases must be in increments of at least \$500, except for purchases made pursuant to our distribution reinvestment plan. These minimum net worth and investment levels may be higher in certain states, so you should carefully read the more detailed description under "Suitability Standards."

Certain volume discounts may be available for large purchases. See "Plan of Distribution." The net proceeds to us from a sale eligible for a volume discount will be the same, but the selling commissions payable to the selected broker-dealer will be reduced.

# Q: How do I subscribe for shares of common stock?

A: If you meet the net worth and suitability standards and choose to purchase shares in this Offering, you will need to (1) complete a subscription agreement, the form of which is attached to this prospectus as Appendix A, and (2) pay for the shares at the time you subscribe. We reserve the right to reject any subscription in whole or in part. Subject to the requirements of state securities regulators with respect to sales to residents of their state, there is no minimum number of shares required to be sold in this Offering. We held our initial closing on September 17, 2012, and we currently conduct closings on a weekly basis. All subscription payments are placed in a segregated interest-bearing account and held in trust for our subscribers' benefit, pending release to us at the next

scheduled weekly closing. Subscriptions are accepted or rejected by us within 30 days of receipt by us and, if rejected, all funds are returned to subscribers without deduction for any expenses within ten business days from the date the subscription is rejected. Currently, our shares are offered at a price of \$9.90 per share. To the extent our NAV per share increases, however, we will increase our offering price per share to ensure that shares of our common stock are not sold at a price per share, after deduction of selling commissions and Dealer Manager fees, that is below our NAV per share. In the event of a material decline in our NAV per share that we deem non-temporary and which results in a 2.5% or more decrease of our NAV per share below our then-current offering price, we will reduce our offering price accordingly

# Q: Is there any minimum initial investment required?

A: Yes. To purchase shares in this Offering, you must make an initial purchase of at least \$2,500. Once you have satisfied the minimum initial purchase requirement, any additional purchases of our shares in this Offering must be in amounts of at least \$500 except for additional purchases pursuant to our distribution reinvestment plan. See "Plan of Distribution."

## Q: Can I invest through my IRA, SEP or after-tax deferred account?

A: Yes, subject to the suitability standards. An approved trustee must process and forward to us subscriptions made through IRAs, Keogh plans and 401(k) plans. In the case of investments through IRAs, Keogh plans and 401(k) plans, we will send the confirmation and notice of our acceptance or rejection to the trustee. Please be aware that in purchasing shares, custodians or trustees of employee pension benefit plans or IRAs may be subject to the fiduciary duties imposed by ERISA or other applicable laws and to the prohibited transaction rules prescribed by ERISA and related provisions of the Code. In addition, prior to purchasing shares, the trustee or custodian of an employee pension benefit plan or an IRA should determine that such an investment would be permissible under the governing instruments of such plan or account and applicable law. See "Suitability Standards" for more information.

# Q: How will the payment of fees and expenses affect my invested capital?

A: The payment of fees and expenses will reduce the funds available to us for investment in portfolio companies and the income generated by the portfolio as well as funds available for distribution to stockholders. The payment of fees and expenses will also result in the NAV per share of your common stock initially being less than your purchase price.

## Q: Will the distributions I receive be taxable?

A: For U.S. federal income tax purposes, distributions by us to our stockholders generally constitute ordinary income or capital gain or are treated as a nontaxable return of capital. Distributions of our "investment company taxable income" (which is, generally, our taxable income excluding net capital gain) will be taxable as ordinary income to U.S. stockholders to the extent of our current or accumulated earnings and profits, whether paid in cash or reinvested in additional common stock. To the extent such distributions paid by us to non-corporate stockholders (including individuals) are attributable to "qualified dividends" from U.S. corporations and certain qualified foreign corporations, such distributions may be eligible for a maximum federal income tax rate of 20%. In this regard, it is anticipated that distributions paid by us generally will not be attributable to "qualified dividends" and, therefore, generally will not qualify for the preferential rate applicable to "qualified dividends." Distributions of our net capital gain (which is generally our net long-term capital gain in excess of net short-term capital loss) properly designated by us as "capital gain dividends" generally will be taxable to a U.S. stockholder as long-term capital gain that is currently taxable at a maximum U.S. federal tax rate of 20% in the case of individuals, trusts or estates, regardless of the U.S. stockholder's holding period for his, her or its common stock and regardless of whether the distribution is paid in cash or reinvested in additional common stock. Distributions in excess of our earnings and profits first will reduce a U.S. stockholder's adjusted tax basis in such stockholder's common stock and, after the adjusted basis is reduced to zero, will constitute capital gain to such U.S. stockholder. In addition, stockholders may be subject to a 3.8% Medicare tax, as well as state, local, foreign and other taxes, on distributions received from us.

## Q: When will I get my detailed tax information?

A: We will send to each of our U.S. stockholders, as promptly as possible after the end of each calendar year, in any event, no later than 75 days after the end of each fiscal year, a notice detailing, on a per share and per distribution basis, the amounts includible in such U.S. stockholder's taxable income for such year as ordinary income and as long-term capital gain.

## Q: Will I be notified of how my investment is doing?

A: Yes, periodic updates on the performance of your investment will be made available to you, including:

•distribution

statements;

 periodic prospectus supplements during the Offering;

•an annual

an annual IRS Form 1099-DIV, if required;
 and

•three quarterly financial reports.

We will make this information available to you via one or more of the following methods:

•electronic delivery;

OI

 posting on our website located at www.HinesSecurities.com, along with any required notice.

In addition, to the extent required by law or regulation or, in our discretion, we may make certain of this information available to you via U.S. mail or other courier.

#### Q: Are there any restrictions on the transfer of shares?

A: No. Shares of our common stock have no preemptive, exchange, conversion or redemption rights, but are entitled to the limited repurchase rights described elsewhere in this prospectus relating to our share repurchase program and repurchases upon the death or disability of a stockholder. Additionally, shares of our common stock are freely transferable, except where their transfer is restricted by federal and state securities laws or by contract. We do not intend to list our securities on any securities exchange during the offering period, and we do not expect there to be a public market for our shares in the foreseeable future. As a result, your ability to sell your shares will be limited. We will not charge for transfers of our shares except for necessary and reasonable costs actually incurred by us.

# Q: Who can help answer my questions?

A: If you have more questions about the Offering or if you would like additional copies of this prospectus, you should contact your registered representative or our Dealer Manager at:

Hines Securities, Inc.
2800 Post Oak Boulevard, Suite 4700
Houston, Texas 77056-6118 (888) 446-3773
Attention: Investor Services www.HinesSecurities.com

### SELECTED FINANCIAL DATA

You should read this selected consolidated financial data in conjunction with our "Management's Discussion and Analysis of Financial Condition and Results of Operations" and our audited and unaudited consolidated financial statements and notes thereto included elsewhere in the registration statement. The selected financial and other data below as of December 31, 2014, 2013 and 2012 and the years ended December 31, 2014, 2013, 2012, and the period from inception (November 22, 2011) through December 31, 2011 have been derived from our audited consolidated financial statements. The selected financial and other data below as of March 31, 2014 and March 31, 2015 and for the three months ended March 31, 2015 and 2014 have been derived from our unaudited condensed consolidated financial statements.

		(Unat Three Mo			Year Ended			For the Period from Inception				
	M	arch 31, 2015	M	arch 31, 2014	Ι	December 31, 2014	]	December 31, 2013	I	December 31, 2012	(November 22, 2011) through December 31, 2011	
						(dollars i	in th	ousands)				
Statement of operations data:												
Interest income:												
Non-Control/Non-Affiliate investments	\$	11,358	\$	1,661	\$	19,013	\$	2,758	\$	1,238	\$	90
Affiliate investments		199		_		170		_		635		_
Control investments		236		_		30		_		_		_
Total interest income		11,793		1,661		19,213		2,758		1,873		90
Expenses:				_								
Interest expense		1,975		200		3,325		419		316		16
Base management and incentive fees		3,365		606		6,029		784		358		_
Administrative services expenses		437		329		1,497		1,018		438		_
Professional fees		203		210		478		361		201		_
Insurance		49		46		191		186		108		_
Other general and administrative		232		78		595		240		114		18
Expenses before fee and expense waivers		6,261		1,469		12,115		3,008		1,535		34
Waiver of management and incentive fees		(358)		(303)		(2,274)		(784)		(358)		_
Waiver of administrative services expenses		(437)		(329)		(1,497)		(1,018)		(438)		_
Expense support payment from Adviser		_		_		(328)		(153)		_		_
Total expenses, net of fee and expense waivers		5,466		837		8,016		1,053		739		34
Net investment income		6,327		824		11,197		1,705		1,134	_	56
Total realized gain from investments		20		69		20		27		14		_
Net realized income		6,347		893		11,217		1,732		1,148	_	56
Total net unrealized appreciation (depreciation)		3,840		228		(14,214)		421		87		(36)
Net increase (decrease) in net assets resulting from operations	\$	10,187	\$	1,121	\$	(2,997)	\$	2,153	\$	1,235	\$	20
Net investment income per share/unit – basic and diluted	\$	0.17	\$	0.11	\$	0.70	\$	0.64	\$	0.99	\$	0.05
Net realized income per share/unit – basic and diluted	\$	0.18	\$	0.12	\$	0.70	\$	0.65	\$	1.00	\$	0.05
Net increase (decrease) in net assets from operations per share/unit – basic and diluted	\$	0.28	\$	0.15	\$	(0.19)	\$	0.81	\$	1.08	\$	0.02
Stockholder distributions declared per share/unit – basic and diluted	\$	0.17	\$	0.17	\$	0.70	\$	0.70	\$	0.94	\$	_
Weighted average shares/units outstanding – basic and diluted		36,265,941		7,388,639	6	16,022,853		2,648,689		1,151,554		1,111,111

(Unaudited) Three Months Ended

	(Unaudited) Three Months Ended				 As of December 31,							
	Ma	rch 31, 2015	M	arch 31, 2014	2014		2013		2012		2011	
					(dollars in the	ousand	s)					
Balance sheet data:												
Assets:												
Total portfolio investments at fair value	\$	659,866	\$	141,218	\$ 473,862	\$	66,882	\$	16,132	\$	16,387	
Cash and cash equivalents		23,909		17,549	19,868		6,356		1,832		942	
Interest receivable		6,006		839	4,328		399		58		26	
Receivable for securities sold		1,000		3,010	3,014		_		_		_	
Prepaid and other assets		1,703		86	338		109		82		_	
Due from Main Street Capital Corporation		_		19	_		19		1,003		170	
Deferred offering costs (net of accumulated amortization)		1,467		3,583	2,388		3,688		2,508		_	
Deferred financing costs (net of accumulated amortization)		2,967		741	2,426		168		210		27	
Total assets	\$	696,918	\$	167,045	\$ 506,224	\$	77,621	\$	21,825	\$	17,552	
Liabilities and net assets:												
Accounts payable and other liabilities	\$	306	\$	184	\$ 246	\$	71	\$	114	\$	18	
Payable for unsettled trades		4,450		2,405	6,249		2,608		290		_	
Distribution payable		2,353		521	1,760		295		76		_	
Due to affiliates		4,470		4,139	4,530		3,771		2,922		14	
Payable for securities purchased		68,859		49,216	50,512		8,799		_		_	
Notes payable		264,000		27,500	182,864		14,000		7,000		7,500	
Total liabilities		344,438		83,965	 246,161		29,544		10,402		7,532	
Total net assets		352,480		83,080	 260,063		48,077		11,423		10,020	
Total liabilities and net assets	\$	696,918	\$	167,045	\$ 506,224	\$	77,621	\$	21,825	\$	17,552	
Other data:												
Weighted average effective yield on LMM debt investments (1)		11.9%		15.0%	11.3%		15.0%	)	14.4%		13.7%	
Number of LMM debt portfolio investments		12		2	11		2		6		6	
Weighted average effective yield on Middle Market debt (1)		8.4%		7.1%	8.0%		7.3%	)	8.2%		8.3%	
Number of Middle Market debt portfolio investments		84		66	77		62		11		11	
Weighted average effective yield on Private Loan debt(1)		9.9%		10.7%	9.7%		9.5%	)	_		_	
Number of Private Loan debt portfolio investments		14		3	11		2		_		_	
Weighted average effective yield on total portfolio(1)		8.5%		7.3%	8.1%		7.5%	)	9.9%	1	9.7%	
Number of LMM equity investments (2)		11		_	9		_		_		_	
Number of Private Loan equity investments (2)		1		_	_		_		_		_	
Number of Other Portfolio investments (3)		1		_	1		_		_		_	
Expense ratios (as percentage of average net assets):												
Total expenses		1.78%		1.28%	5.62%		4.23%		7.05%		0.34%	
Operating expenses excluding interest expense		1.14%		0.97%	3.29%		2.55%	)	4.03%		0.18%	

Operating expenses excluding interest expense 1.14% 0.97% 3.29% 2.55% 4.03% 0.18% (1)Weighted-average effective yield is calculated based on our investments at the end of each period and includes accretion of original issue discounts and amortization of premiums, and the amortization of fees received in connection with transactions. Investments on non-accrual status are assumed to have a zero yield in the calculation of weighted-average effective yield. (2)Investments were non-income producing during the quarter ended March 31, 2015 and the year ended December 31,

<sup>(3)</sup>Investments were non-income producing during the year ended December 31, 2014.

The following table presents selected unaudited quarterly financial data for each quarter during theyears ended December 31, 2014, 2013 and 2012 (in thousands except per share and per unit amounts):

	Quarter Ended								
Total interest income		March 31, 2014	June 30, 2014			September 30, 2014	December 31, 2014		
		1,661	\$	3,210	\$	5,647	\$	8,695	
Net investment income	\$	824	\$	1,845	\$	3,673	\$	4,855	
Net realized gain (loss) from investments		69		82		65		(196)	
Net unrealized appreciation (depreciation)	\$	228	\$	44	\$	(1,900)	\$	(12,586)	
Net increase (decrease) in net assets resulting from operations	\$	1,121	\$	1,971	\$	1,838	\$	(7,927)	
Net investment income per share/unit - basic and diluted	\$	0.11	\$	0.16	\$	0.20	\$	0.18	
Net increase (decrease) in net assets resulting from operations per share/unit – basic and diluted	\$	0.15	\$	0.17	\$	0.10	\$	(0.30)	

	Quarter Ended							
	March 31, 2013		June 30, 2013			September 30, 2013		December 31, 2013
Total interest income	\$	392	\$	559	\$	808	\$	999
Net investment income	\$	101	\$	297	\$	498	\$	809
Net realized gain from investments		_		4		_		23
Net unrealized appreciation (depreciation)	\$	207	\$	(69)	\$	250	\$	33
Net increase in net assets resulting from operations	\$	308	\$	232	\$	748	\$	865
Net investment income per share/unit - basic and diluted	\$	0.07	\$	0.15	\$	0.17	\$	0.19
Net increase in net assets resulting from operations per share/unit – basic and diluted	\$	0.22	\$	0.11	\$	0.26	\$	0.21

	Quarter Ended								
	Mar	ch 31, 2012		June 30, 2012	September 30, 2012			December 31, 2012	
Total interest income	\$	415	\$	410	\$	464	\$	584	
Net investment income	\$	339	\$	271	\$	262	\$	262	
Net realized gain from investments		_		_		12		2	
Net unrealized appreciation (depreciation)	\$	155	\$	(2)	\$	33	\$	(99)	
Net increase in net assets resulting from operations	\$	494	\$	269	\$	307	\$	165	
Net investment income per share/unit - basic and diluted	\$	0.30	\$	0.24	\$	0.23	\$	0.22	
Net increase in net assets resulting from operations per share/unit – basic and diluted	\$	0.44	\$	0.24	\$	0.27	\$	0.13	

### RISK FACTORS

Investing in shares of our common stock involves a number of significant risks. In addition to the other information contained in this prospectus, you should consider carefully the following information before making an investment in shares of our common stock. The risks set out below are not the only risks we face. If any of the following events occur, our business, financial condition and results of operations could be materially and adversely affected. In such case, our NAV could decline, and you may lose all or part of your investment.

### Risks Relating to Our Business and Structure

Unfavorable economic conditions or other factors may affect our ability to borrow for investment purposes, and may therefore adversely affect our ability to achieve our investment objective.

Unfavorable economic conditions or other factors could increase our borrowing costs, limit our access to the capital markets or result in a decision by lenders not to extend credit to us. An inability to successfully access the debt capital markets or otherwise borrow money at favorable rates, or at all, could limit our ability to grow our business and fully execute our business strategy and could decrease our earnings, if any.

The amount of our distributions to our stockholders is uncertain. Portions of the distributions that we pay may represent a return of capital to you for U.S. federal income tax purposes which will lower your tax basis in your shares and reduce the amount of funds we have for investment in targeted assets. We may not be able to pay you distributions, and our distributions may not grow over time.

Any distributions we make to our stockholders will be paid out of assets legally available for distribution. We may fund our cash distributions from any sources of funds available, including proceeds of the Offering, borrowings, net investment income from operations, capital gains proceeds from the sale of assets, non-capital gains proceeds from the sale of assets, dividends or other distributions paid to us on account of preferred and common equity investments in portfolio companies, fee waivers from our Advisers and expense support payments from our Adviser. We cannot assure you that we will achieve investment results that will allow us to make a targeted level of distributions or year-to-year increases in distributions. Our ability to pay distributions might be adversely affected by, among other things, the impact of one or more of the risk factors described in this prospectus. In addition, the inability to satisfy the asset coverage test applicable to us as a BDC can limit our ability to pay distributions. All distributions will be paid at the discretion of our board of directors and will depend on our earnings, our financial condition, maintenance of our RIC status, compliance with applicable BDC regulations and such other factors as our board of directors may deem relevant from time to time. We cannot assure you that we will pay distributions to our stockholders in the future.

To the extent that we pay any distributions from the proceeds of the Offering or from borrowings in anticipation of future cash flow, this may constitute a return of your capital and will lower your tax basis in your shares. Distributions from the proceeds of the Offering or from borrowings also could reduce the amount of capital we ultimately invest in debt and equity interests of portfolio companies. We have not established any limit on the extent to which we may use borrowings, if any, or proceeds from the Offering to fund distributions (which may reduce the amount of capital we ultimately invest in assets). There can be no assurance that we will be able to sustain distributions at any particular level or at all. Our Adviser has agreed to waive management and incentive fees for a period from June 4, 2012 to December 31, 2015, in its sole discretion, in order to avoid distributions that are estimated to represent a return of capital for U.S. federal income tax purposes during such period. Our Sub-Adviser stopped waiving its management fees as of January 1, 2014. In a separate agreement between our Adviser and our Sub-Adviser dated April 15, 2015 and effective January 1, 2015, our Sub-Adviser agreed to conditionally reimburse our Adviser for 50% of the fees waived each quarter in 2015, up to \$200,000 in total waived fees per quarter. If the total amounts and (ii) \$400,000, then our Sub-Adviser shall reimburse our Adviser, in connection with the payment of management fees to our Sub-Adviser for the fourth quarter of 2015, the difference between (A) 50% of the fees waived by our Adviser for 2015 excluding any previously reimbursed amounts minus (B) any amounts conditionally reimbursed by our Sub-Adviser in 2015, up to a maximum of \$400,000 of total conditional reimbursements by our Sub-Adviser.

Price declines in the large corporate leveraged loan market may adversely affect the fair value of over-the-counter debt securities we hold, reducing our NAV through increased net unrealized depreciation.

Conditions in the large corporate leveraged loan market may deteriorate, which may cause pricing levels to decline. As a result, we may suffer unrealized depreciation and could incur realized losses in connection with the sale of over-the-counter debt securities we hold, which could have a material adverse impact on our business, financial condition and results of operations.

Our ability to achieve our investment objective depends on our Advisers' ability to manage and support our investment process. If our Adviser or our Sub-Adviser were to lose any members of their respective senior management teams, our ability to achieve our investment objective could be significantly harmed.

We are externally managed and depend upon the investment expertise, diligence, skill and network of business contacts of our Advisers. We also depend, to a significant extent, on our Advisers' access to the investment professionals and the information and deal flow generated by these investment professionals in the course of their investment and portfolio management activities. Our Advisers will evaluate, negotiate, structure, close, monitor and service our investments. Our success depends to a significant extent on the continued service and coordination of our Advisers, including their key professionals. The departure of a significant number of our Adviser's or Sub-Adviser's key professionals could have a materially adverse effect on our ability to achieve our investment objective. In addition, we can offer no assurance that our Advisers will remain our investment adviser and sub-adviser or that we will continue to have access to their investment professionals or their information and deal flow.

Because our business model depends to a significant extent upon relationships with investment banks, business brokers, loan syndication and trading desks, and commercial banks, any inability on the part of our Advisers to maintain or develop these relationships, or the failure of these relationships to generate investment opportunities, w ould adversely affect our business.

We expect that our Advisers will depend on their relationships with investment banks, business brokers, loan syndication and trading desks, commercial banks and other historical sources of deal flow, and we rely to a significant extent upon these relationships to provide us with potential investment opportunities. If our Advisers fail to maintain their existing relationships or develop new relationships with other sources of investment opportunities, we will not be able to grow our investment portfolio. In addition, individuals with whom our Advisers' professionals have relationships are not obligated to provide us with investment opportunities, and, therefore, there is no assurance that such relationships will generate investment opportunities for us.

## We may face increasing competition for investment opportunities, which could delay deployment of our capital, reduce returns and result in losses.

We compete for investments with other BDCs and investment funds (including private equity funds and mezzanine funds), as well as traditional financial services companies such as commercial banks and other sources of funding. Moreover, alternative investment vehicles, such as hedge funds, also make investments in Middle Market private U.S. companies. As a result, competition for investment opportunities in private U.S. companies may intensify. Many of our competitors are substantially larger and have considerably greater financial, technical and marketing resources than we do. For example, some competitors may have a lower cost of capital and access to funding sources that are not available to us. In addition, some of our competitors may have higher risk tolerances or different risk assessments than we have. These characteristics could allow our competitors to consider a wider variety of investments, establish more relationships and offer better pricing and more flexible structuring than we are able to do. We may lose investment opportunities if we do not match our competitors' pricing, terms and structure, we may not be able to achieve acceptable returns on our investments or may bear substantial risk of capital loss. A significant part of our competitive advantage stems from the fact that the market for investments in private U.S. companies is under served by traditional commercial banks and other financial sources. A significant increase in the number and/or the size of our competitors in this target market could force us to accept less attractive investment terms. Furthermore, many of our competitors may have greater experience operating under, or are not subject to, the regulatory restrictions under the 1940 Act that are imposed on us as a BDC.

A significant portion of our investment portfolio is and will continue to be recorded at fair value as determined in good faith by our board of directors and, as a result, there is and will be uncertainty as to the ultimate market value of our portfolio investments.

Under the 1940 Act, we are required to carry our portfolio investments at market value or, if there is no readily available market value, at fair value, as determined in good faith by our board of directors. The majority of our investments are not publicly traded or actively traded on a secondary market and, instead, are traded on a privately negotiated over-the-counter secondary market for institutional investors. As a result, we value these securities at fair value as determined in good faith by our board of directors.

The determination of fair value, and thus the amount of unrealized gains and losses we may incur in any year, is subjective, and our Advisers may have a conflict of interest in making the determination. We value these securities quarterly at fair value as determined in good faith by our board of directors based on input from our Advisers, any third-party independent valuation firm retained by our board of directors, and our audit committee. Certain factors that may be considered in determining the fair value of our investments include dealer quotes for securities traded on the secondary market for institutional investors, the nature and realizable value of any collateral, the portfolio company's earnings and its ability to make payments on its indebtedness, the markets in which the portfolio company does business, comparison to comparable publicly-traded companies, discounted cash flow and other relevant factors. Because such valuations, and particularly valuations of private securities and private companies, are inherently uncertain, may fluctuate over short periods of time and may be based on estimates, our determinations of fair value may differ materially from the values that would have been used if a ready market for these securities existed. Due to this uncertainty, our fair value determinations may cause our NAV on a given date to materially understate or overstate the value that we may ultimately realize upon the sale of one or more of our investments.

Our board of directors may change our operating policies and investment strategies without prior notice or stockholder approval, the effects of which may be adverse,

Our board of directors has the authority to modify or waive our current operating policies, investment criteria and investment strategies without prior notice and without stockholder approval if it determines that doing so will be in the best interests of stockholders. We cannot predict the effect any changes to our current operating policies, investment criteria and investment strategies would have on our business, NAV, operating results and value of our stock. However, the effects might be adverse, which could negatively impact our ability to pay you distributions and cause you to lose all or part of your investment. Moreover, we have significant flexibility in investing the net proceeds of the Offering and may use the net proceeds from the Offering in ways with which investors may not agree or for purposes other than those contemplated at the time of the Offering.

## Changes in laws or regulations governing our operations may adversely affect our business or cause us to alter our business strategy.

We and our portfolio companies are subject to regulation at the local, state and federal level. New legislation may be enacted or new interpretations, rulings or regulations could be adopted, including those governing the types of investments we are permitted to make, any of which could harm us and our stockholders, potentially with retroactive effect.

Additionally, any changes to the laws and regulations governing our operations relating to permitted investments may cause us to alter our investment strategy to avail ourselves of new or different opportunities. Such changes could result in material differences to the strategies and plans set forth in this prospectus and may result in our investment focus shifting from the areas of expertise of our Advisers to other types of investments in which our Advisers may have less expertise or little or no experience. Thus, any such changes, if they occur, could have a material adverse effect on our results of operations and the value of your investment.

### The impact of financial reform legislation on us is uncertain.

The Dodd-Frank Wall Street Reform and Consumer Protection Act (the "Dodd-Frank Act"), which was enacted in 2010, instituted a wide range of reforms that will have an impact on all financial institutions. Many of the requirements called for in the Dodd-Frank Act will be implemented over time, most of which will be subject to implementing regulations over the course of several years. Given the uncertainty associated with the manner in which the provisions of the Dodd-Frank Act will be implemented by various regulatory agencies, the full impact such requirements will have on our business, results of operations or financial condition is unclear. The changes resulting from the Dodd-Frank Act may require us to invest significant management attention and resources to evaluate and make necessary changes in order to comply with new statutory and regulatory requirements. Failure to comply with any such laws, regulations or principles, or changes thereto, may negatively impact our business, results of operations and financial condition. While we cannot predict what effect any changes in the laws or regulations or their interpretations would have on us as a result of the Dodd-Frank Act, these changes could be materially adverse to us and our stockholders.

### Risks Related to our Advisers and their Affiliates

## Our Advisers have conflicts of interest that may create an incentive for the Advisers to enter into investments that are riskier or more speculative than would otherwise be the case.

Our Advisers and their respective affiliates, including our officers and certain of our directors, may have conflicts of interest as a result of compensation arrangements, time constraints and competition for investments, which they will attempt to resolve in a fair and equitable manner, but which may result in actions that are not in your best interests. Our Advisers and their affiliates receive substantial fees from us in return for their services, and these fees could influence the advice provided to us. Among other matters, the compensation arrangements could affect their judgment with respect to public offerings of equity by us, which allow our Dealer Manager to earn additional Dealer Manager fees and our Advisers to earn increased management fees.

## We may be obligated to pay our Advisers incentive compensation even if we incur a net loss due to a decline in the value of our portfolio.

Our Investment Advisory Agreement and Sub-Advisory Agreement entitle our Advisers to receive incentive compensation on income regardless of any capital losses. In such case, we may be required to pay our Advisers incentive compensation for a fiscal quarter even if there is a decline in the value of our portfolio or if we incur a net loss for that quarter.

Any incentive fee payable by us that relates to our net investment income may be computed and paid on income that may include interest that has been accrued but not yet received. If a portfolio company defaults on a loan that is structured to provide accrued interest, it is possible that accrued interest previously included in the calculation of the incentive fee will become uncollectible. Pursuant to the Investment Advisory Agreement and Sub-Advisory Agreement our Adviser and Sub-Adviser, respectively, will not be under any obligation to reimburse us for any part of the incentive fee they received that was based on accrued income that we never received in cash as a result

of a default by an entity on the obligation that resulted in the accrual of such income, and such circumstances would result in our paying an incentive fee on income we never received

For U.S. federal income tax purposes, we may be required to recognize taxable income (such as deferred interest that is accrued as original issue discount) in circumstances in which we do not receive a corresponding payment in cash and to make distributions with respect to such income to maintain our status as a RIC even though we will not have received any corresponding cash amount. Under such circumstances, we may have difficulty meeting the annual distribution requirement necessary to obtain and maintain RIC tax treatment under the Code. Any difficulty in satisfying the annual distribution requirement may be amplified to the extent that we are required to pay an incentive fee with respect to such accrued income for which we have not received a corresponding cash payment. As a result, we may have to sell some of our investments at times and/or at prices we would not consider advantageous, raise additional debt or equity capital or forgo new investment opportunities for this purpose. If we are not able to obtain cash from other sources, we may fail to qualify for RIC tax treatment and thus become subject to corporate-level U.S. federal income tax.

The time and resources that individuals employed by the Advisers devote to us may be diverted and we may face additional competition due to the fact that neither our Advisers nor their affiliates is prohibited from raising money for or managing another entity that makes the same types of investments that we target.

Certain investment professionals utilized by our Sub-Adviser currently manage Main Street and other investment entities. In addition, neither our Adviser nor our Sub-Adviser is prohibited from raising money for and managing future investment entities that make the same types of investments as those we target. However, that during the terms of the Investment Advisory Agreement and Sub-Advisory Agreement, except as otherwise agreed, neither the Adviser nor the Sub-Adviser may serve as an investment adviser to a public, non-traded BDC (other than another fund sponsored by the Adviser or the Sub-Adviser on which the Adviser and the Sub-Adviser work together). Additionally, the investment professionals employed by our Adviser are employees of Hines and its affiliates, and they may hold similar positions in numerous other entities and from time to time may allocate a material amount of their time to the management of other funds or assets unrelated to our business.

As a result, the time and resources that our Advisers devote to us may be diverted, and during times of intense activity in other programs, they may devote less time and resources to our business than is necessary or appropriate. In addition, we may compete with such investment entities for the same investors and investment opportunities.

### Our Sub-Adviser may face conflicts of interest in allocating investment opportunities between us and itself and its affiliates.

The investment professionals utilized by our Sub-Adviser are also the investment professionals responsible for investing and managing Main Street's securities portfolio. These professionals are responsible for allocating investment opportunities between us and Main Street. Our exemptive relief imposes on our Sub-Adviser the obligation to evaluate whether each investment opportunity its investment professionals review for Main Street is also appropriate for us and to propose an allocation of such opportunity to us if it deems such opportunity to be appropriate. If our Sub-Adviser arbitrarily determines that certain investment opportunities are appropriate for Main Street but not appropriate for us, or if our Sub-Adviser proposes an allocation of an investment opportunity to us that is disproportionately small relative to the proposed allocation to Main Street and our ability to fund the investment, our operating results could be adversely affected.

The potential for our Advisers to earn incentive fees under the Investment Advisory Agreement and the Sub-Advisory Agreement may create an incentive for the Advisers to enter into investments that are riskier or more speculative than would otherwise be the case, and our Advisers may have an incentive to increase portfolio leverage in order to earn higher management fees.

The incentive fee payable by us to our Advisers may create an incentive for them to make investments on our behalf that are risky or more speculative than would be the case in the absence of such compensation arrangement. The way in which the incentive fee payable to our Advisers is determined may encourage them to use leverage to increase the return on our investments. In addition, the fact that our management fee is payable based upon our gross assets, which would include any borrowings for investment purposes, may encourage our Advisers to use leverage to make additional investments. Under certain circumstances, the use of leverage may increase the likelihood of default, which would result in higher investment losses.

## The structure of our management fees creates potential conflicts of interest that could impact our investment returns.

We pay management and incentive fees to our Advisers, and reimburse our Advisers for certain expenses they incur. In addition, investors in shares of our common stock will invest on a gross basis and receive distributions on a net basis after expenses, resulting in, among other things, a lower rate of return than one might achieve through direct investments.

The part of the incentive fee payable by us that relates to our pre-incentive fee net investment income is computed and paid on income that may include interest that is accrued but not yet received in cash. If a portfolio company defaults on a loan that is structured to provide accrued interest, it is possible that accrued interest previously used in the calculation of the incentive fee will become uncollectible.

The Sub-Advisory Agreement and the Investment Advisory Agreement contain co-termination provisions. Such provisions, if triggered, may leave us without an investment adviser or sub-adviser which could negatively impact our investment strategy and our ability to achieve our investment objective.

Under the terms of the Sub-Advisory and Investment Advisory Agreements, if either of the Investment Advisory Agreement or Sub-Advisory Agreement is terminated or not renewed, then the other agreement will also terminate. In addition, under the terms of the Investment Advisory Agreement and the Sub-Advisory Agreement, in the event either the Investment Advisory Agreement or the Sub-Advisory Agreement terminates because we terminate or fail to renew either agreement, neither the Adviser, the Sub-Adviser nor any of their affiliates may, except in certain limited circumstances, be re-engaged as Adviser or Sub-Adviser for a period of three years following the date of such termination without the consent of the party not seeking to be re-engaged. Because our success depends to a significant extent on the deal flow and key professionals of our Advisers, the termination of the Sub-Advisory Agreement or Investment Advisory Agreement could have a materially adverse effect on our ability to achieve our investment objective.

### Risks Related to Business Development Companies

### Our failure to invest a sufficient portion of our assets in qualifying assets could result in our failure to maintain our status as a BDC.

As a BDC, we may not acquire any assets other than "qualifying assets" unless, at the time of and after giving effect to such acquisition, at least 70% of our total assets are qualifying assets. See "Regulation." Therefore, we may be precluded from investing in what we believe are attractive investments if such investments are not qualifying assets. Similarly, these rules could prevent us from making additional investments in existing portfolio companies, which could result in the dilution of our position, or could require us to dispose of investments at an inopportune time to comply with the 1940 Act. If we were forced to sell non-qualifying investments in the portfolio for compliance purposes, the proceeds from such sale could be significantly less than the current value of such investments.

### Failure to maintain our status as a BDC would reduce our operating flexibility.

If we do not remain a BDC, we might be regulated as a closed-end investment company under the 1940 Act, which would subject us to substantially more regulatory restrictions under the 1940 Act and correspondingly decrease our operating flexibility.

Regulations governing our operation as a BDC and RIC will affect our ability to raise, and the way in which we raise, additional capital or borrow for investment purposes, which may have a negative effect on our growth.

As a result of the annual distribution requirement to qualify as a RIC, we expect to continue to utilize leverage to fund new investments. We may issue "senior securities," including borrowing money from banks or other financial institutions only in amounts such that our asset coverage, as defined in the 1940 Act, equals at least 200% after such incurrence or issuance. Our ability to issue different types of securities is also limited. Compliance with these requirements may unfavorably limit our investment opportunities and reduce our ability in comparison to other companies to profit from favorable spreads between the rates at which we can borrow and the rates at which we can lend. As a BDC, therefore, we intend to continuously issue equity at a rate more frequent than our privately owned competitors, which may lead to greater stockholder dilution.

We expect to continue to utilize leverage to generate capital to make additional investments. If the value of our assets declines, we may be unable to satisfy the asset coverage test under the 1940 Act, which could prohibit us from paying distributions and could prevent us from qualifying as a RIC. If we cannot satisfy the asset coverage test, we may be required to sell a portion of our investments and, depending on the nature of our debt financing, repay a portion of our indebtedness at a time when such sales and repayments may be disadvantageous.

Under the 1940 Act, we generally are prohibited from issuing or selling our common stock at a price below NAV per share, which may be a disadvantage as compared with other public companies. We may, however, sell our common stock at a price below the current NAV of the common stock if our board of directors and independent directors determine that such sale is in our best interests and the best interests of our stockholders, and our stockholders as well as those stockholders that are not affiliated with us approve such sale. In any such case, the price at which our securities are to be issued and sold may not be less than a price that, in the determination of our board of directors, closely approximates the fair value of such securities.

Our ability to enter into and exit transactions with our affiliates will be restricted.

We are prohibited under the 1940 Act from participating in certain transactions with certain of our affiliates without the prior approval of a majority of the independent members of our board of directors and, in some cases, the SEC. Any person that owns, directly or indirectly, 5% or more of our outstanding voting securities is considered our affiliate for purposes of the 1940 Act and we are generally prohibited from buying or selling any securities from or to such affiliate, absent prior approval of our board of directors. The 1940 Act also prohibits certain "joint" transactions with certain of our affiliates, which could include investments in the same portfolio company (whether at the same or different times), without prior approval of our board of directors and, in some cases, the SEC. If a person acquires more than 25% of our voting securities, we will be prohibited from buying or selling any security from or to such person or certain of that person's affiliates, or entering into prohibited joint transactions with such persons, absent the prior approval of the SEC. Similar restrictions limit our ability to transact business with our officers or directors or their affiliates. We have, however, received an exemptive order from the SEC that permits us, notwithstanding the prohibitions contained in the 1940 Act to co-invest with Main Street under the conditions set forth in the exemptive relief in certain transactions originated by Main Street and/or our Advisers.

We are uncertain of our sources for funding our future capital needs; if we cannot obtain debt or equity financing on acceptable terms, our ability to acquire investments and to expand our operations will be adversely affected.

The net proceeds from the sale of shares of common stock will be used for our investment opportunities, operating expenses, working capital requirements, including distributions payable, and for payment of various fees and expenses such as management fees, incentive fees and other fees. Any working capital reserves we maintain may not be sufficient for investment purposes, and we may require debt or equity financing to operate. Accordingly, in the event that we develop a need for additional capital in the future for investments or for any other reason, these sources of funding may not be available to us. Consequently, if we cannot obtain debt or equity financing on acceptable terms, our ability to acquire investments and to expand our operations will be adversely affected. As a result, we would be less able to achieve portfolio diversification and our investment objective, which may negatively impact our results of operations and reduce our ability to pay distributions to our stockholders.

### Risks Related to Our Investments

Our investments in prospective portfolio companies, which tend to be senior secured term loans, senior lien loans and mezzanine debt and selected equity investments, may be risky, and we could lose all or part of our investment.

We pursue a strategy focused on investing primarily in senior secured term loans, second lien loans and mezzanine debt and selected equity investments issued by Middle Market companies.

Senior Secured Loans and Second Lien Loans. When we make senior secured term loans and second lien loans, we will generally take a security interest in the available assets of these portfolio companies, including the equity interests of their subsidiaries. There is a risk that the collateral securing our loans may decrease in value over time or lose its entire value, may be difficult to sell in a timely manner, may be difficult to appraise and may fluctuate in value based upon the success of the business and market conditions, including as a result of the inability of the portfolio company to raise additional capital. Also, in some circumstances, our lien could be subordinated to claims of other creditors. In addition, deterioration in a portfolio company's financial condition and prospects, including its inability to raise additional capital, may be accompanied by deterioration in the value of the collateral for the loan. Finally, applicable bankruptcy laws may adversely impact the timing and methods used by us to liquidate collateral securing our loans, which could adversely affect the collectability of such loans. Consequently, the fact that a loan is secured does not guarantee that we will receive principal and interest payments according to the loan's terms, or at all, or that we will be able to collect on the loan should we be forced to enforce our remedies.

Mezzanine Debt. Our mezzanine debt investments will generally be subordinated to senior loans and will generally be unsecured. This may result in a heightened level of risk and volatility or a loss of principal which could lead to the loss of the entire investment.

Most loans in which we invest will not be rated, or would be if they were rated by a rating agency, as "below investment grade," or "junk," quality. Indebtedness of below investment grade quality is regarded as having predominantly speculative characteristics with respect to the issuer's capacity to pay interest and repay principal. These investments may involve additional risks that could adversely affect our investment returns. We expect to hold debt and preferred equity instruments in our investment portfolio that contain PIK interest and cumulative dividend provisions. The PIK interest, computed at the contractual rate specified in each debt agreement, is periodically added to the principal balance of the debt and is recorded as interest income. Thus, the actual collection of this interest may be deferred until the time of debt principal repayment. If the debt principal is not repaid in full, then PIK interest will likewise be partially or wholly uncollectible. If our Adviser has collected a fee on an investment that provides for PIK interest, and such investment fails, our Adviser would not be required to re-pay the fee that it received with respect to that investment. To the extent interest payments associated with such debt are deferred, such debt may be subject to greater fluctuations in valuations, and such debt could subject us and our stockholders to non-cash income. Since we will not receive any principal repayments prior to the maturity of some of our mezzanine debt investments, such investments will be of greater risk than amortizing loans.

Equity Investments. We expect to make certain equity investments. In addition, when we invest in first and second lien senior loans or mezzanine debt, we may acquire warrants to purchase equity securities. Our goal is ultimately to dispose of these equity interests and realize gains upon our disposition of such interests. However, the equity interests we receive may not appreciate in value and could decline in value. Accordingly, we may not be able to realize gains from our equity interests, and any gains that we do realize on the disposition of any equity interests may not be sufficient to offset any other losses we experience.

In addition, investing in private companies involves a number of significant risks, including that they:

- may have limited financial resources and may be unable to meet their obligations under their debt securities that we hold, which may be accompanied by a
  deterioration in the value of any collateral and a reduction in the likelihood of us realizing any guarantees we may have obtained in connection with our
  investment.
- have shorter operating histories, narrower product lines and smaller market shares than larger businesses, which tend to render them more vulnerable to competitors' actions and changing market conditions, as well as general economic downturns;
- are more likely to depend on the management talents and efforts of a small group of persons; therefore, the death, disability, resignation or termination of one or more of these persons could have a material adverse impact on our portfolio company and, in turn, on us;
- generally have less predictable operating results, may from time to time be parties to litigation, may be engaged in rapidly changing businesses with products subject to a substantial risk of obsolescence, and may require substantial additional capital to support their operations, finance expansion or maintain their competitive position. In addition, our officers and directors and employees of our Advisers may, in the ordinary course of business, be named as defendants in litigation arising from our investments in the portfolio companies; and
- may have difficulty accessing the capital markets to meet future capital needs, which may limit their ability to grow or to repay their outstanding indebtedness
  upon maturity.

### Our portfolio companies may incur debt that ranks equally with, or senior to, our investments in such companies.

We pursue a strategy focused on investing primarily in first lien, second lien, mezzanine debt, preferred equity and common equity issued by Middle Market companies. Our portfolio companies may have, or may be permitted to incur, other debt that ranks equally with, or senior to, the debt in which we invest. By their terms, such debt instruments may entitle the holders to receive payment of interest or principal on or before the dates on which we are entitled to receive payments with respect to the debt instruments in which we invest. Also, in the event of insolvency, liquidation, dissolution, reorganization or bankruptcy of a portfolio company, holders of debt instruments ranking senior to our investment in that portfolio company would typically be entitled to receive payment in full before we receive any distribution. After repaying such senior creditors, such portfolio company may not have any remaining assets to use for repaying its obligation to us. In the case of debt ranking equally with debt instruments in which we invest, we would have to share on an equal basis any distributions with other creditors holding such debt in the event of an insolvency, liquidation, dissolution, reorganization or bankruptcy of the relevant portfolio company.

### There may be circumstances where our debt investments could be subordinated to claims of other creditors or we could be subject to lender liability claims.

Even though we intend to generally structure certain of our investments as senior loans, if one of our portfolio companies were to go bankrupt, depending on the facts and circumstances, including the extent to which we actually provided managerial assistance to that portfolio company, a bankruptcy court might re-characterize our debt investment and subordinate all or a portion of our claim to that of other creditors. We may also be subject to lender liability claims for actions taken by us with respect to a borrower's business or instances where we exercise control over the borrower.

Second priority liens on collateral securing our loans may be subject to control by senior creditors with first priority liens. If there is a default, the value of the collateral may not be sufficient to repay in full both the first priority creditors and us.

Certain loans of ours may be secured on a second priority basis by the same collateral securing senior secured debt of such companies. The first priority liens on the collateral will secure the portfolio company's obligations under any outstanding senior debt and may secure certain other future debt that may be permitted to be incurred by the company under the agreements governing the loans. The holders of obligations secured by the first priority liens on the collateral will generally control the liquidation of, and be entitled to receive proceeds from, any realization of the collateral to repay their obligations in full before we receive anything. In addition, the value of the collateral in the event of liquidation will depend on market and economic conditions, the availability of buyers and other factors. There can be no assurance that the proceeds, if any, from the sale or sales of all of the collateral would be sufficient to satisfy the loan obligations secured by the second priority liens after payment in full of all obligations secured by the first priority liens on the collateral. If such proceeds are not sufficient to repay amounts outstanding under the loan obligations secured by the second priority liens, then we, to the extent not repaid from the proceeds of the sale of the collateral, will only have an unsecured claim against the company's remaining assets, if any.

The rights we may have with respect to the collateral securing the loans we make to our portfolio companies with senior debt outstanding may also be limited pursuant to the terms of one or more intercreditor agreements that we enter into with the holders of senior debt. Under such an intercreditor agreement, at any time that obligations that have the benefit of the first priority liens are outstanding, any of the following actions that may be taken in respect of the collateral will be at the direction of the holders of the obligations secured by the first priority liens: the ability to cause the commencement of enforcement proceedings against the collateral; the ability to control the conduct of such proceedings; the approval of amendments to collateral documents; releases of liens on the collateral; and waivers of past defaults under collateral documents. We may not have the ability to control or direct such actions, even if our rights are adversely affected.

## We generally will not control our portfolio companies.

We do not expect to control our portfolio companies, even though we may have board representation or board observation rights, and our debt agreements may contain certain restrictive covenants. As a result, we are subject to the risk that a portfolio company in which we invest may make business decisions with which we disagree and the management of such company, as representatives of the holders of their common equity, may take risks or otherwise act in ways that do not serve our interests as debt investors. Due to the lack of liquidity for our investments in non-traded companies, we may not be able to dispose of our interests in our portfolio companies as readily as we would like or at an appropriate valuation. As a result, a portfolio company may make decisions that could decrease the value of our portfolio holdings.

### We will be subject to financial market risks, including changes in interest rates, which may have a substantial negative impact on our investments.

We are subject to financial market risks, including changes in interest rates. While the majority of our investments are floating-rate debt instruments, to the extent that we invest in fixed-rate securities or loans, general interest rate fluctuations may have a substantial negative impact on our investments and investment opportunities and, accordingly have a material adverse effect on our investment objective and our rate of return on invested capital. In addition, an increase in interest rates would make it more expensive to use debt for our financing needs, if any.

### Defaults by our portfolio companies will harm our operating results.

A portfolio company's failure to satisfy financial or operating covenants imposed by us or other lenders could lead to defaults and, potentially, termination of its loans and foreclosure on its secured assets, which could trigger cross-defaults under other agreements and jeopardize a portfolio company's ability to meet its obligations under the debt or equity securities that we hold. We may incur expenses to the extent necessary to seek recovery upon default or to negotiate new terms, which may include the waiver of certain financial covenants, with a defaulting portfolio company.

## We may not realize gains from our equity investments, which may adversely affect our investment returns and stockholders' ability to recover their entire investment in us.

Certain investments that we may make could include warrants or other equity securities. In addition, we may make direct equity investments, including controlling investments, in companies. Our goal is ultimately to realize gains upon our disposition of such equity interests. We believe that we may be unable to significantly increase our NAV per share unless we realize gains on our disposition of equity interests, thus creating risk that we will not ultimately recover our organization and offering costs, including our Dealer Manager fee and commissions on the sale of our shares of common stock. However, the equity interests we receive may not appreciate in value and, in fact, may decline in value. Accordingly, we may not be able to realize gains from our equity interests, and any gains that we do realize on the disposition of any equity interests may not be sufficient to offset any other losses we experience or to produce returns and distributions upon liquidation or sale of all our assets that provide investors with a return of all of their original purchase price for our shares of common stock. We also may be unable to realize any value if a portfolio company does not have a liquidity event, such as a sale of the business, recapitalization or public offering, which would allow us to sell the underlying equity interests. We intend to seek puts or similar rights to give us the right to sell our equity securities back to the portfolio company issuer. We may be unable to exercise these put rights for the consideration provided in our investment documents if the issuer is in financial distress.

## An investment strategy focused primarily on privately held companies presents certain challenges, including the lack of available information about these companies.

Our investments are primarily in debt and equity securities of Middle Market companies, including privately held companies. Investments in private companies pose certain incremental risks as compared to investments in public companies. First, private companies have reduced access to the capital markets, resulting in diminished capital resources and ability to withstand financial distress. Second, the investments themselves tend to be less liquid. As such, we may have difficulty exiting an investment promptly or at a desired price prior to maturity or outside of a normal amortization schedule. Finally, little public information generally exists about private companies. We

must therefore rely on the ability of our Advisers to obtain adequate information through due diligence to evaluate the creditworthiness and potential returns from investing in these companies. These companies and their financial information will generally not be subject to the Sarbanes-Oxley Act and other rules that govern public companies. If we are unable to uncover all material information about these companies, we may not make a fully informed investment decision, and we may lose money on our investments. As a result, the relative lack of liquidity and the potential diminished capital resources of our target portfolio companies may affect our investment returns.

## The lack of liquidity in our investments may adversely affect our business.

We invest in companies whose securities are typically not publicly traded, and whose securities will be subject to legal and other restrictions on resale or will otherwise be less liquid than publicly traded securities. The illiquidity of these investments may make it difficult for us to sell these investments when desired. In addition, if we are required to liquidate all or a portion of our portfolio quickly, we may realize significantly less than the value at which we had previously recorded these investments. As a result, we do not expect to achieve liquidity in our investments in the near-term. We expect that our investments will generally be subject to contractual or legal restrictions on resale or are otherwise illiquid because there is usually no established trading market for such investments. The illiquidity of most of our investments may make it difficult for us to dispose of them at a favorable price, and, as a result, we may suffer losses.

## We may not have the funds or ability to make additional investments in our portfolio companies.

We may not have the funds or ability to make additional investments in our portfolio companies. After our initial investment in a portfolio company, we may be called upon from time to time to provide additional funds to such company or have the opportunity to increase our investment through the exercise of a warrant to purchase common stock. There is no assurance that we will make, or will have sufficient funds to make, follow-on investments. Any decisions not to make a follow-on investment or any inability on our part to make such an investment may have a negative impact on a portfolio company in need of such an investment, may result in a missed opportunity for us to increase our participation in a successful operation or may reduce the expected return on the investment.

## We may concentrate our investments in companies in a particular industry or industries.

In the event we concentrate our investments in companies in a particular industry or industries, any adverse conditions that disproportionately impact that industry or industries may have a magnified adverse effect on our operating results.

## Risks Relating to Debt Financing

We may have limited ability to fund new investments if we are unable to expand, extend or refinance our Capital One Credit Facility or our Deutsche Bank Credit Facility (combined, our "Credit Facilities").

On March 11, 2014, we enteredinto the Capital One Credit Facility with Capital One and the Lenders in the facility. The Capital One Credit Facility amended and restated in its entirety a pre-existing \$15 million senior secured revolving credit facility with Capital One. The Capital One Credit Facility has subsequently been amended on multiple occasions, most recently on May 29, 2015, to, among other things, increase the revolver commitments to \$125 million, and has an accordion provision allowing increases in borrowing of up to \$150 million, subject to certain conditions. The maturity date of the Capital One Credit Facility is March 11, 2017, subsequent to which we have two, one-year extension options, subject to approval of the Lenders.

On June 2, 2014, our wholly owned subsidiary, HMS Funding entered into the Deutsche Bank Credit Facility among HMS Funding, the Company, as equityholder and servicer, Deutsche Bank, as administrative agent, the HMS Funding Lenders, and the Collateral Agent. The Deutsche Bank Credit Facility provided for an initial borrowing capacity of \$50 million, subject to certain limitations, including limitations with respect to HMS Funding's investments, as more fully described in the agreement. The Deutsche Bank Credit Facility has subsequently been amended on multiple occasions, most recently on June 17, 2015, increasing the revolver commitments to \$335 million. The Deutsche Bank Credit Facility matures on June 16, 2020.

As of March 31, 2015, we had borrowings of \$105.0 million outstanding on our Capital One Credit Facility and had borrowings of \$159.0 million outstanding on our Deutsche Bank Credit Facility. As of December 31, 2014, we had borrowings of \$87.9 million outstanding on our Capital One Credit Facility and had borrowings of \$95.0 million outstanding on our Deutsche Bank Credit Facility.

As of July 15, 2015, we had borrowings of \$115.0 million outstanding on our Capital One Credit Facility and had borrowings of \$208.0 million outstanding on the Deutsche Bank Credit Facility.

There can be no guarantee that we will be able to expand, extend or replace the Capital One Credit Facility or the Deutsche Bank Credit Facility on terms that are favorable to us, if at all. Our ability to expand the Capital One Credit Facility and the Deutsche Bank Credit

Facility, and to obtain replacement financing at the time of maturity, will be constrained by then-current economic conditions affecting the credit markets.

As a BDC, we generally are required to meet a coverage ratio of total assets to total borrowings and other senior securities, which include all of our borrowings and any preferred stock that we may issue in the future, of at least 200%. Stated differently, the amount of our total borrowings and other senior securities as a percentage of our total assets cannot exceed 50%. If this ratio declines below 200%, we cannot incur additional debt and could be required to sell a portion of our investments to repay some debt when it is disadvantageous to do so.

In March of 2013, the Board of Governors of the Federal Reserve System, the Federal Deposit Insurance Corporation, and the Office of the Comptroller of the Currency (the "Agencies") jointly issued final guidance on leveraged lending transactions conducted by regulated financial institutions (the "Leveraged Lending Guidance"). The Leveraged Lending Guidance outlines for Agency-supervised institutions high-level principles related to safe-and-sound leveraged lending and contains the Agencies' minimum expectations for a risk management framework that financial institutions should have in place. The Leveraged Lending Guidance provides only common definitions of leveraged lending and directs financial institutions to define leveraged lending in their internal policies. Therefore, banks or other financial institutions that provide financing to a BDC could determine that such financing constitutes leveraged lending under their leveraged lending policies. This would impose heightened regulatory requirements on such banks and other financial institutions when they make loans or provide other financing to a BDC, which may make financing more expensive and less available to BDCs. In November of 2014, the Agencies issued "Frequently Asked Questions" ( "FAQ ") for Implementing March 2013 Interagency Guidance on Leveraged Lending" that were designed to foster industry and examiner understanding of the Leveraged Lending Guidance and supervisory expectations for safe and sound underwriting and to promote consistent application of the Leveraged Lending Guidance. With regard to BDCs, the FAQ for example states that the risk management and reporting aspects of the Leveraged Lending Guidance should be applied to underlying loans in structured transactions if an institution originates or retains credit risk in the individual loans. If the financial institution originates or participates in a loan to a BDC that holds leveraged lending, making it more difficult for us to obtain financing.

In addition to regulatory limitations on our ability to raise capital, our Credit Facilities contain various covenants, which, if not complied with, could accelerate our repayment obligations under the Credit Facilities, thereby materially and adversely affecting our liquidity, financial condition, results of operations and ability to pay distributions.

We will have a continuing need for capital to finance our operations. The Capital One Credit Facility contains affirmative and negative covenants usual and customary for leveraged financings, including:

- maintaining an interest coverage ratio of at least 2.0 to
- maintaining an asset coverage ratio of at least 2.25 to 1.0
- maintaining a minimum consolidated tangible net worth, excluding Structured Subsidiaries, of at least \$50 million.

The Deutsche Bank Credit Facility contains affirmative and negative covenants usual and customary for leveraged financings, including maintaining a positive tangible net worth and limitations on industry concentration. Further, the Credit Facilities contains usual and customary default provisions including:

- a default in the payment of interest and principal;
- insolvency or bankruptcy of the Company;
- a material adverse change in the Company's business; or
- breach of any covenant, representation or warranty in the loan agreement or other credit documents and failure to cure such breach within defined periods.

Additionally, the Capital One Credit Facility requires us to obtain written approval from the administrative agent prior to entering into any material amendment, waiver or other modification of any provision of the Investment Advisory Agreement. The Capital One Credit Facility permits us to fund additional loans and investments as long as we are within the conditions set out in the agreement. Our continued compliance with the covenants contained in the Credit Facilities depends on many factors, some of which are beyond our control. There are no assurances that we will continue to comply with these covenants. Any failure to satisfy these covenants could result in foreclosure by our lenders, which would accelerate our repayment obligations under one or both of our Credit Facilities and thereby have a material adverse effect on our business, liquidity, financial condition, results of operations and ability to pay distributions to our stockholders.

Because we borrow money, the potential for gain or loss on amounts invested in us is magnified and may increase the risk of investing in us.

Borrowings, also known as leverage, magnify the potential for gain or loss on invested equity capital. As we use leverage to partially finance our investments, you will experience increased risks associated with investing in our securities. We may borrow from banks and other lenders, including under our Credit Facilities, and may issue debt securities or enter into other types of borrowing arrangements in the future. Our Credit Facilities contain financial and operating covenants that could restrict our business activities. Breach of any of those covenants could cause a default under those instruments. Such a default, if not cured or waived, could have a material adverse effect on us. If the value of our assets increases, then leveraging would cause the NAV attributable to our common stock to increase more sharply than it would have had we not leveraged. Conversely, if the value of our assets decreases, leveraging would cause NAV to decline more sharply than it otherwise would have had we not leveraged. Similarly, any increase in our income in excess of interest payable on the borrowed funds would cause our net investment income to increase more than it would without the leverage, while any decrease in our income would cause our net investment income to decline more sharply than it would have had we not borrowed. Such a decline could negatively affect our ability to make distributions to our stockholders. Leverage is generally considered a speculative investment technique.

### Changes in interest rates may affect our cost of capital and net investment income.

Since we use debt to finance investments, our net investment income will depend, in part, upon the difference between the rate at which we borrow funds and the rate at which we invest those funds. As a result, we can offer no assurance that a significant change in market interest rates will not have a material adverse effect on our net investment income. In periods of rising interest rates when we have debt outstanding, our cost of funds will increase, which could reduce our net investment income. We expect that our long-term fixed-rate investments will be financed primarily with equity and long-term debt. We may use interest rate risk management techniques in an effort to limit our exposure to interest rate fluctuations. These techniques may include various interest rate hedging activities to the extent permitted by the 1940 Act. These activities may limit our ability to participate in the benefits of lower interest rates with respect to the hedged portfolio. Adverse developments resulting from changes in interest rates or hedging transactions could have a material adverse effect on our business, financial condition and results of operations. Also, we have limited experience in entering into hedging transactions, and we will initially have to purchase or develop such expertise.

## Risks Relating to the Offering and Our Common Stock

Investors will not know the purchase price per share at the time they submit their subscription agreements and could pay a premium for their shares of common stock if our board of directors does not decrease the offering price in the event of a decline to NAV per share.

The purchase price at which you purchase shares of common stock will be determined at each weekly closing date to ensure that sharesof common stock are not sold at a price per share, after deduction of selling commissions and Dealer Manager fees, that is below our NAV. In the event of a decrease to our NAV per share, you could pay a premium for your shares of common stock if our board of directors does not decrease the offering price. A decline in our NAV per share to an amount more than 2.5% below our current offering price, net of selling commissions and Dealer Manager fees, creates a rebuttable presumption that there has been a material change in the value of our assets such that a reduction in the offering price per share is warranted. This presumption may only be rebutted if our board of directors, in consultation with our management, reasonably and in good faith determines that the decline in NAV per share is the result of a temporary movement in the credit markets or the value of our assets, rather than a more fundamental shift in the valuation of our portfolio. In the event that (i) NAV per share decreases to more than 2.5% below our current net offering price and (ii) our board of directors believes that such decrease in NAV per share is the result of a non-temporary movement in the credit markets or the value of our assets, our board of directors will undertake to establish a new net offering price that is not more than 2.5% above our NAV per share. If our board of directors determines that the decline in our NAV per share is the result of a temporary movement in the credit markets, investors will purchase shares of common stock at an offering price per share, net of selling commissions and Dealer Manager fees, which represents a premium to the NAV per share of greater than 2.5%. See "Determination of Net Asset Value."

As a result of this policy, your purchase price may be higher than the prior closing price per share. Therefore you may receive a smaller number of shares than if you had subscribed at the prior closing date.

If we are unable to raise substantial funds in our ongoing, continuous "best efforts offering," we will be limited in the number and type of investments we may make, and the value of your investment in us may be reduced in the event our assets under-perform.

Our continuous Offering is being made on a best efforts basis, whereby our Dealer Manager and broker-dealers participating in the Offering are only required to use their best efforts to sell our shares of common stock and have no firm commitment or obligation to purchase any of the shares of common stock. In addition, selling brokers have more than one BDC offering to emphasize to prospective purchasers, a choice that may make success in conducting the Offering more difficult. To the extent that less than the maximum number of shares of common stock is subscribed for, the opportunity for diversification of our investments may be decreased and the returns achieved on those investments may be reduced as a result of allocating all of our expenses over a smaller capital base.

Our shares of common stock are not listed on an exchange or quoted through a quotation system and will not be listed for the foreseeable future, if ever. Therefore, you will have limited liquidity and may not receive a full return of your invested capital if you sell your shares of common stock.

Our shares of common stock are illiquid assets for which there is not a secondary market nor is it expected that any will develop in the future. We intend to explore a potential liquidity event for our stockholders between four and six years following the completion of our Offering period, which may include follow-on offerings after completion of this Offering. However, there can be no assurance that we will complete a liquidity event within such time or at all. We expect that our board of directors, in the exercise of its duties to us, will determine to pursue a liquidity event when it believes that then-current market conditions are favorable for a liquidity event, and that such an event is in our best interests. A liquidity event could include (1) the sale of all or substantially all of our assets either on a complete portfolio basis or individually followed by a liquidation, (2) a listing of our shares of common stock on a national securities exchange or (3) a merger or another transaction approved by our boardof directors in which our stockholders will receive cash or shares of a publicly traded company.

In making the decision to apply for listing of our sharesof common stock, our directors will try to determine whether listing our sharesof common stock or liquidating our assets will result in greater value for our stockholders. In making a determination of what type of liquidity event is in our best interests, our board of directors, including our independent directors, may consider a variety of criteria, including market conditions, portfolio diversification, portfolio performance, our financial condition, potential access to capital as a listed company, market conditions for the sale of our assets or listing of our common stock, internal management requirements to become a perpetual life company and the potential for stockholder liquidity. If our shares of common stock are listed, we cannot assure you a public trading market will develop. Since a portion of the offering price from the sale of shares of common stock in the Offering will be used to pay expenses and fees, the full offering price paid by stockholders will not be invested in portfolio companies. As a result, even if we do complete a liquidity event, you may not receive a return of all of your invested capital.

You should also be aware that shares of publicly traded closed-end investment companies frequently trade at a discount to their NAV. If our shares of common stock are eventually listed on a national exchange, we would not be able to predict whether our common stock would trade above, at or below NAV. This risk is separate and distinct from the risk that our NAV per share may decline.

## Because our Dealer Manager is an affiliate of our Adviser you will not have the benefit of an independent review of us customarily performed in underwritten offerings.

Our Dealer Manager is an affiliate of Hines and did not make an independent review of us or the Offering. Accordingly, you will have to rely on your own broker-dealer to make an independent review of the terms of the Offering. If your broker-dealer does not conduct such a review, you will not have the benefit of an independent review of the terms of the Offering. Further, the due diligence investigation of us by our Dealer Manager cannot be considered to be an independent review and, therefore, may not be as meaningful as a review conducted by an unaffiliated broker-dealer or investment banker. You will not have the benefit of an independent review and investigation of the Offering of the type normally performed by an unaffiliated, independent underwriter in an underwritten public securities offering. In addition, we do not, and do not expect to, have research analysts reviewing our performance or our securities on an ongoing basis. Therefore, you will not have an independent review of our performance and the value of our common stock relative to publicly traded companies.

Our share repurchase program allows us to repurchase your shares on a quarterly basis, subject to certain restrictions and limitations. As a result, you will have limited opportunities to sell your shares and, to the extent you are able to sell your shares under the program, you may not be able to recover the amount of your investment in our shares.

In September 2013, we commenced a share repurchase program allowing us to repurchase approximately 10% of our weighted average number of outstanding shares in any 12-month period, allowing you to sell back your shares to us on a quarterly basis at a price equal to the NAV per share, as determined within 48 hours of the repurchase date. The share repurchase program includes numerous restrictions that will limit your ability to sell your shares. Unless our board of directors determines otherwise, we will limit the number of shares to be repurchased (i) during any calendar year to the number of shares we can repurchase with the proceeds we receive from the issuance of shares of our common stock under our distribution reinvestment plan during the trailing four quarters and (ii) in any calendar quarter to 2.5% of the weighted average number of shares of common stock outstanding during the trailing four quarters. At the discretion of our board of directors, we may also use cash on hand, cash available from borrowings and cash from the sale of our investments as of the end of the applicable period to repurchase shares. To the extent that the number of shares put to us for repurchase exceeds the number of shares that we are able to purchase, we will repurchase shares on a pro rata basis, not on a first-come, first-served basis. Further, we will have no obligation to repurchase shares if the repurchase would violate the restrictions on distributions under federal law or Maryland law, which prohibits distributions that would cause a corporation to fail to meet statutory tests of solvency. These limits may prevent us from accommodating all repurchase requests made in any year. In addition, our board of directors may suspend or terminate the share repurchase program. We will notify you of such developments: (i) in our quarterly reports or in prospectus supplements or (ii) by means of a separate mailing to you. In addition, even if we implement a share repurchase program, we will have discretion to suspend or terminate

the program, and to cease repurchases. Further, the program may have many limitations and should not be relied upon as a method to sell shares promptly and at a desired price.

### The timing of our repurchase offers pursuant to our share repurchase program may be at a time that is disadvantageous to our stockholders.

When we make quarterly repurchase offers pursuant to the share repurchase program, we may offer to repurchase shares of common stock at a price that is lower than the price that investors paid for shares of common stock in our Offering. As a result, to the extent investors paid an Offering price that includes the related sales load and to the extent investors have the ability to sell their shares of common stock pursuant to our share repurchase program, then the price at which an investor may sell shares of common stock, which will be at the NAV per share, as determined within 48 hours prior to the repurchase date, may be lower than what an investor paid in connection with the purchase of shares of common stock in our Offering.

### We may be unable to invest a significant portion of the net proceeds of the Offering on acceptable terms in an acceptable time frame.

Delays in investing the net proceeds of the Offering may impair our performance. We cannot assure you that we will be able to identify any investments that meet our investment objective or that any investment that we make will produce a positive return. We may be unable to invest the net proceeds of the Offering on acceptable terms within the time period that we anticipate or at all, which could harm our financial condition and operating results.

Before making investments, we will invest the net proceeds of our public Offering primarily in cash, cash equivalents, U.S. government securities, repurchase agreements and high-quality debt instruments maturing in one year or less from the time of investment, which may produce returns that are significantly lower than the returns which we expect to achieve when our portfolio is fully invested in securities meeting our investment objective. As a result, any distributions that we pay while our portfolio is not fully invested in securities meeting our investment objective may be lower than the distributions that we may be able to pay when our portfolio is fully invested in securities meeting our investment objective.

## Under the terms of our charter, our board of directors is authorized to issue shares of preferred stock with rights and privileges superior to common stockholders without common stockholder approval.

Under the terms of our charter, our board of directors is authorized to issue shares of preferred stock in one or more classes or series without stockholder approval. The boardof directors has discretion to set the terms, preferences, conversion or other rights, voting powers, restrictions, limitations as to dividends or other distributions, qualifications and terms or conditions of redemption for each class or series of preferred stock. Every issuance of preferred stock will be required to comply with the requirements of the 1940 Act. The 1940 Act requires that (1) immediately after issuance and before any distribution is made with respect to our common stock and before any purchase of common stock is made, such preferred stock together with all other senior securities must not exceed an amount equal to 50% of our total assets after deducting the amount of such distribution or purchase price, as the case may be, and (2) the holders of shares of preferred stock, if any are issued, must be entitled as a class to elect two directors at all times and to elect a majority of the directors if distributions on such preferred stock are in arrears by two years or more. Certain matters under the 1940 Act require the separate vote of the holders of any issued and outstanding preferred stock.

### Your interest in us will be diluted if we issue additional shares, which could reduce the overall value of your investment.

Our investors do not have preemptive rights to any shares we issue in the future. Our charter authorizes us to issue 450,000,000 shares of common stock. Pursuant to our charter, a majority of our entire board of directors may amend our charter from time to time to increase or decrease the aggregate number of authorized shares of stock or the number of authorized shares of stock of any class or series without stockholder approval. After your purchase in the Offering, our board of directors may elect to sell additional shares in this or future public offerings, issue equity interests in private offerings or issue share-based awards to our independent directors or employees of our Advisers. To the extent we issue additional equity interests after your purchase in the Offering, your percentage ownership interest in us will be diluted. In addition, depending upon the terms and pricing of any additional offerings and the value of our investments, you may also experience dilution in the book value and fair value of your shares of common stock.

## Certain provisions of our charter and bylaws as well as provisions of the Maryland General Corporation Law could deter takeover attempts and have an adverse impact on the value of our common stock.

Our charter and bylaws, as well as certain statutory and regulatory requirements, contain certain provisions that may have the effect of discouraging a third party from attempting to acquire us. Under the Maryland General Corporation Law (the "MGCL"), "control shares" acquired in a "control share acquisition" have no voting rights except to the extent approved by a vote of two-thirds of the votes entitled to be cast on the matter, excluding shares owned by the acquiror, by officers or by employees who are directors of the corporation. Our bylaws contain a provision exempting from the Control Share Acquisition Act under the MGCL any and all acquisitions by any person of our shares of stock. There c

an be no assurance that such provision will not be amended or eliminated at some time in the future. The Control Share Acquisition Act (if we amend our bylaws to be subject to that Act) may discourage others from trying to acquire control of us and increase the difficulty of consummating any offer. However, we will amend our bylaws to be subject to the Control Share Acquisition Act only if our board of directors determines that it would be in the best interests of our stockholders and if the SEC staff expressly approves that our being subject to the Control Share Acquisition Act does not conflict with the 1940 Act. The SEC staff has issued informal guidance setting forth its position that certain provisions of the Control Share Acquisition Act, if implemented, would violate Section 18(i) of the 1940 Act. Under the MGCL, specified "business combinations," including mergers, consolidations, share exchanges, or, in circumstances specified in the statute, asset transfers or issuances or reclassifications of equity securities, between a Maryland corporation and any person who beneficially owns, directly or indirectly, 10% or more of the voting power of the corporation's outstanding voting stock, and certain other parties (each an "interested stockholder"), or an affiliate of the interested stockholder, are prohibited for five years after the most recent date on which the interested stockholder becomes an interested stockholder. Thereafter any of the specified business combinations must be approved by two super majority votes of the stockholders unless, among other conditions, the corporation's common stockholders receive a minimum price for their shares.

Under the MGCL, certain statutory provisions permit a corporation that is subject to the Exchange Act and that has at least three independent directors to be subject to certain corporate governance provisions notwithstanding any contrary provision in the corporation's charter and bylaws. Among other provisions, a board of directors may classify itself without the vote of stockholders. Further, the board of directors, by electing into certain statutory provisions and notwithstanding any contrary provision in the charter or bylaws, may (i) provide that a stockholder-requested special meeting of stockholders will be called only at the request of stockholders entitled to cast at least a majority of the votes entitled to be cast at the meeting, (ii) reserve for itself the right to fix the number of directors, and (iii) retain for itself the exclusive power to fill vacancies created by the death, removal or resignation of a director, which is permitted under our charter. A corporation may be prohibited by its charter or by resolution of its board of directors from electing to be subject to any of the provisions of the statute. We are not prohibited from implementing any or all of the statute.

Additionally, our board of directors may, without stockholder action, authorize the issuance of shares of stock in one or more classes or series, including preferred stock; and our board of directors may, without stockholder action, amend our charter from time to time to increase or decrease the aggregate number of shares of stock or the number of shares of stock of any class or series that we have authority to issue. These provisions may inhibit a change of control in circumstances that could give the holders of our common stock the opportunity to realize a premium over the value of our common stock.

Because there is no public trading market for shares of our common stock and we are not obligated to effectuate a liquidity event by a specified date, it will be difficult for you to sell your shares of common stock.

We intend to explore a potential liquidity event for our stockholders between four to six years following the completion of our Offering period. We expect that our board of directors, in the exercise of the requisite standard of care applicable to directors under Maryland law, will determine to pursue a liquidity event when it believes that then-current market conditions are favorable for a liquidity event, and that such a transaction is in our best interests. A liquidity event could include (1) the sale of all or substantially all of our assets either on a complete portfolio basis or individually followed by a liquidation, (2) a listing of our shares of common stock on a national securities exchange or (3) a merger or another transaction approved by our board of directors in which our stockholders will receive cash or shares of a publicly traded company. However, there can be no assurance that we will complete a liquidity event within such time or at all. If we do not successfully complete a liquidity event, liquidity for your shares of common stock will be limited to our share repurchase program which we have no obligation to maintain.

### Federal Income Tax Risks

We will be subject to corporate-level U.S. federal income tax if we are unable to satisfy the various RIC qualification requirements.

To obtain and maintain RIC tax treatment under the Code, we must meet the following annual distribution, income source and asset diversification requirements:

• In order to obtain RIC tax treatment, we must distribute to our stockholders, for each taxable year, at least 90% of our "investment company taxable income," which is generally our net ordinary income plus the excess, if any, of realized net short-term capital gain over realized net long-term capital loss. We will be subject to corporate-level U.S. federal income tax on any of our undistributed income or gain. Additionally, we will be subject to a 4% nondeductible federal excise tax to the extent that we do not satisfy certain additional minimum distribution requirements on a calendar-year basis. Because we may use debt financing, we are subject to an asset coverage ratio requirement under the 1940 Act and may in the future become subject to certain financial covenants under loan and credit agreements that could, under certain circumstances, restrict us from making distributions necessary to satisfy the distribution requirement. If we are unable to obtain cash from

- other sources, we could fail to qualify for RIC tax treatment and thus become subject to corporate-levelU.S. federal income tax.
- The income source requirement will be satisfied if we obtain at least 90% of our gross income for each year from dividends, interest, gains from the sale of stock or securities or similar sources.
- The asset diversification requirement will be satisfied if we meet certain asset diversification requirements at the end of each quarter of our taxable year. To satisfy this requirement, at least 50% of the value of our assets must consist of cash, cash equivalents, U.S. government securities, securities of other RICs, and other acceptable securities. Also no more than 25% of the value of our assets can be invested in the securities (other than U.S. government securities or of other RICs) of one issuer, of two or more issuers that are controlled, as determined under applicable Code rules, by us and that are engaged in the same or similar or related trades or businesses or of certain "qualified publicly traded partnerships." Failure to meet these requirements may result in our having to dispose of certain investments quickly in order to prevent the loss of our RIC status. Because most of our investments will be in private companies, and therefore will be relatively illiquid, any such dispositions could be made at disadvantageous prices and could result in substantial economic losses.

If we fail to satisfy the income test or the diversification test in any taxable year, we may nevertheless continue to qualify as a RIC for such year if certain relief provisions are applicable (which may require us to pay certain corporate-level U.S. federal taxes or dispose of certain assets).

If we fail to qualify for, or to maintain, RIC tax treatment for any reason or do not qualify to cure the disqualification, the resultingcorporate-level U.S. federal income taxes could substantially reduce our net assets, the amount of income available for distribution and the amount of our distributions. We may also be subject to certain U.S. federal excise taxes, as well as state, local and foreign taxes. See "Material U.S. Federal Income Tax Considerations."

### We may have difficulty paying our required distributions if we recognize taxable income before or without receiving a corresponding cash payment.

For U.S. federal income tax purposes, we may be required to recognize taxable income in circumstances in which we do not receive a corresponding payment in cash. For example, if we hold debt obligations that are treated under applicable tax rules as having original issue discount (such as debt instruments with PIK interest or, in certain cases, increasing interest rates or debt instruments that were issued with warrants), we must include in income each year a portion of the original issue discount that accrues over the life of the obligation, regardless of whether cash representing such income is received by us in the same taxable year. We may also have to include in income other amounts that we have not yet received in cash, such as deferred loan origination fees that are paid after origination of the loan or are paid in non-cash compensation such as warrants or stock. We anticipate that a portion of our income may constitute original issue discount or other income required to be included in taxable income prior to receipt of cash. Further, we may elect to amortize market discount and include the amount of the market discount in our taxable income over the remaining term of the market discount instrument, instead of upon disposition, as failing to make such an election could limit our ability to deduct interest expenses for tax purposes.

Because any original issue discount or other amounts accrued will be included in our investment company taxable income for thetaxable year of the accrual, we may be required to make a distribution to our stockholders in order to satisfy the annual distribution requirement, even though we will not have received any corresponding cash amount. As a result, we may have difficulty meeting the annual distribution requirement necessary to obtain and maintain RIC tax treatment under the Code. We may have to sell some of our investments at times and/or at prices we would not consider advantageous, raise additional debt or equity capital or forgo new investment opportunities for this purpose. If we are not able to obtain cash from other sources, we may fail to qualify for RIC tax treatment and thus become subject to corporate-level income tax. For additional discussion regarding the tax implications of a RIC, see "Material U.S. Federal Income Tax Considerations."

## You may have current tax liability on distributions you elect to reinvest in our common stock but would not receive cash from such distributions to pay such tax liability.

If you participate in our distribution reinvestment plan, you will be deemed to have received, and for U.S. federal income tax purposes will be taxed on, the amount reinvested in our common stock to the extent the amount reinvested was not a tax-free return of capital. As a result, unless you are a tax-exempt entity, you may have to use funds from other sources to pay your tax liability on the value of our common stock received from the distribution.

## If we do not qualify as a "publicly offered regulated investment company," as defined in the Code, you will be taxed as though you received a distribution of some of our expenses.

A "publicly offered regulated investment company" is a RIC whose shares are either (i) continuously offered pursuant to a public offering, (ii) regularly traded on an established securities market or (iii) held by at least 500 persons at all times during the taxable year. If we are not a publicly offered RIC for any period, a non-corporate stockholder's allocable portion of our affected expenses, including our

management fees, will be treated as an additional distribution to the stockholder and will be deductible by such stockholder only to the extent permitted under the limitations described below. For non-corporate stockholders, including individuals, trusts, and estates, significant limitations generally apply to the deductibility of certain expenses of a non-publicly offered RIC, including advisory fees. In particular, these expenses, referred to as miscellaneous itemized deductions, are deductible to an individual only to the extent they exceed 2% of such a stockholder's adjusted gross income, and are not deductible for alternative minimum tax purposes. Because shares of our common stock currently are continuously offered pursuant to a public offering, we believe that we currently constitute a publicly offered regulated investment company. There can be no assurance, however, that shares of our common stock will continue to be continuously offered pursuant to a public offering or that we will otherwise constitute a publicly offered regulated investment company in the future.

### SPECIAL NOTE REGARDING FORWARD-LOOKING STATEMENTS

Some of the statements in this prospectus constitute forward-looking statements because they relate to future events or our future performance or financial condition. The forward-looking statements contained in this prospectus may include statements as to:

- our future operating results;
   our business prospects and the prospects of our portfolio companies;
   the impact of the investments that we expect to make;
   the ability of our portfolio companies to achieve their objectives;
   our expected financings and investments;
- the adequacy of our cash resources and working capital; and
- the timing of cash flows, if any, from the operations of our portfolio companies.

In addition, words such as "anticipate," "expect" and "intend" indicate a forward-looking statement, although not all forward-looking statements include these words. The forward-looking statements contained in this prospectus involve risks and uncertainties. Our actual results could differ materially from those implied or expressed in the forward-looking statements for any reason, including the factors set forth in "Risk Factors" and elsewhere in this prospectus. Other factors that could cause actual results to differ materially include:

- •changes in the economy;
- risks associated with possible disruption in our operations or the economy generally due to terrorism or natural disasters;
- future changes in laws or regulations and conditions in our operating areas.

We have based the forward-looking statements included in this prospectus on information available to us on the date of this prospectus, and we assume no obligation to update any such forward-looking statements. Except as required by the federal securities laws, we undertake no obligation to revise or update any forward-looking statements, whether as a result of new information, future events or otherwise. You should consult any additional disclosures that we may make directly to you or through reports that we in the future may file with the SEC, including annual reports on Form 10-K, quarterly reports on Form 10-Q and current reports on Form 8-K. The forward-looking statements and projections contained in this prospectus are excluded from the safe harbor protection provided by Section 27A of the Securities Act.

### ESTIMATED USE OF PROCEEDS

## **Use of Proceeds**

We intend to use a substantial portion of the proceeds from this Offering, net of expenses, to make debt and equity investments primarily in accordance with our investment objective and using the strategies described in this prospectus. We have not established limits on the use of proceeds, nor have we established a limit on the amount of offering proceeds we may use to fund distributions. There can be no assurance that we will be able to sell all of the shares we are presently offering. If we sell only a portion of the shares offered hereby, we may be unable to achieve our investment objective.

During our Offering period, we intend to use net proceeds of the Offering and proceeds from the sale or repayment or other liquidation of existing investments to invest in LMM securities, depending on the availability of appropriate investment opportunities consistent with our investment objective and market conditions. By the end of our Offering period, we expect to have invested a significant portion of our net proceeds in LMM securities. We will view our Offering period to have ended as of the termination date of our most recent public offering if we have not conducted a public equity offering in any continuous two year period. We cannot assure you we will achieve our targeted investment pace. See "Risk Factors — Risks Relating to the Offering and Our Common Stock."

The following table sets forth our estimates of the net proceeds from this Offering if we sell: (1)600 million worth of shares in this Offering, and (2) the maximum number of shares registered in this Offering, or 150 million shares, both at the current offering price of \$9.90 per share. The amount of net proceeds may be more or less than the amount depicted in the table below depending on the offering price of the common stock and the actual number of shares of common stock we sell in the Offering.

The amounts in this table assume that the full fees and commissions are paid on all shares of our common stock offered to the public on a best efforts basis and that the maximum amount of organization and offering expenses that we are obligated to pay or reimburse to the Adviser pursuant to the Investment Advisory Agreement (1.5% of gross offering proceeds) are actually paid or reimbursed. All or a portion of the selling commission and Dealer Manager fee may be reduced or eliminated in connection with certain categories of sales such as sales for which a volume discount applies, sales through investment advisers or banks acting as trustees or fiduciaries and sales to our affiliates. The reduction in these fees will be accompanied by a corresponding reduction in the per share purchase price but will not affect the amounts available to us for investments.

Because amounts in the following table are estimates, they may not accurately reflect the actual receipt or use of the offering proceeds.

		\$600 Million Capital Raise			Maximum Offering		
	A		%	Amount		%	
Gross Proceeds	\$	600,000,000	100.0%	\$	1,485,000,000	100.0%	
Less:							
Selling Commission		42,000,000	7.0%		103,950,000	7.0%	
Dealer Manager Fee		18,000,000	3.0%		44,550,000	3.0%	
Offering Expenses		9,000,000	1.5%		22,275,000	1.5%	
Net Proceeds/Amount Available for Investments	\$	531,000,000	88.5%	\$	1,327,500,000	88.5%	

In addition to the sales load, we estimate that, at a maximum, we will incur in connection with this Offering approximately\$42.0 million of expenses (approximately 1.5% of the gross proceeds), assuming gross proceeds of \$600.0 million from an assumed 36.4 million common shares sold at the current offering price \$9.90 per share; and approximately \$22.3 million of expenses (approximately 1.5% of the gross proceeds) if the maximum number of common shares is sold at the current offering price of 9.90 per share.

### DISTRIBUTIONS

Subject to our board of directors' discretion and applicable legal restrictions, we intend to declare distributions on a quarterly basis payable to stockholders as of daily record dates and aggregate and pay such distributions monthly. Your distribution will begin to accrue at a daily distribution rate on the date we accept your subscription for shares of our common stock. Distributions are generally paid on the first business day following the completion of each month to which they relate. From time to time, we may also pay interim distributions, including capital gains distributions, at the election of our board of directors. Each year a statement on IRS Form 1099-DIV (or such successor form) identifying the source of the distribution (i.e., paid from ordinary income, paid from net capital gain on the sale of securities, and/or a return of paid-in capital surplus which is a nontaxable distribution) is mailed to our stockholders.

Our distributions may exceed our earnings, especially during the period before we have substantially invested the proceeds from this Offering. As a result, a portion of the distributions we make may represent a return of capital for U.S. federal income tax purposes. Stockholders will not recognize tax on a distribution consisting of a return of capital; however, the tax basis of shares must be reduced by the amount of any return of capital distributions. Any return of capital will result in an increase in the amount of any taxable gain (or a reduction in any deductible loss) on a subsequent disposition of such shares. Our Advisers agreed to waive management and incentive fees, for a period from June 4, 2012 to December 31, 2013, in its sole discretion to the extent required in order to avoid distributions that are estimated to represent a return of capital for U.S. federal income tax purposes during such period. Our Adviser has agreed to extend its waiver of management and incentive fees until December 31, 2015. The Sub-Adviser has not extended the waiver of management and incentive fees it is due under the Sub-Advisory Agreement. In a separate agreement between our Adviser and our Sub-Adviser dated April 15, 2015 and effective January 1, 2015, our Sub-Adviser agreed to conditionally reimburse our Adviser for 50% of the fees waived each quarter in 2015, up to \$200,000 in total waived fees per quarter. If the total amount conditionally reimbursed by our Sub-Adviser in 2015 is less than both (i) 50% of the fees waived by our Adviser for 2015 excluding any previously reimbursed amounts and (ii) \$400,000, then our Sub-Adviser shall reimburse our Adviser, in connection with the payment of management fees to our Sub-Adviser for the fourth quarter of 2015, the difference between (A) 50% of the fees waived by our Adviser for 2015 excluding any previously reimbursed amounts minus (B) any amounts conditionally reimbursed by our Sub-Adviser in 2015, up to a maximum of \$400,000 of total conditional reimbursements by our Su

The following table reflects the distributions per share that we have declared on shares of our common stock to date.

Date Declared	Record Date	Daily Per Share Rate(1)		
May 31, 2012	June 1, 2012 – June 30, 2012	\$	0.00191781	
June 29, 2012	July 1, 2012 – September 30, 2012	\$	0.00191781	
September 28, 2012	October 1, 2012 – December 31, 2012	\$	0.00191781	
December 18, 2012	January 1, 2013 – March 31, 2013	\$	0.00191781	
March 25, 2013	April 1, 2013 – June 30, 2013	\$	0.00191781	
June 27, 2013	July 1, 2013 – September 30, 2013	\$	0.00191781	
September 27, 2013	October 1, 2013 – December 31, 2013	\$	0.00191781	
December 19, 2013	January 1, 2014 – March 31, 2014	\$	0.00191781	
March 25, 2014	April 1, 2014 – June 30, 2014	\$	0.00191781	
June 24, 2014	July 1, 2014 – September 30, 2014	\$	0.00191781	
September 23, 2014	October1, 2014 – December 31, 2014	\$	0.00191781	
December 18, 2014	January 1, 2015 - March 31, 2015	\$	0.00191781	
March 24, 2015	April 1, 2015 – June 30, 2015	\$	0.00191781	
June 25, 2015	July 1, 2015 - September 30, 2015	\$	0.00191781	

<sup>(1)</sup> The daily per share distribution rate represents an annualized distribution yield of 7.00% based on the initial offering price per share of \$10.00 or an annualized distribution rate of 7.07% based on the current offering price of \$9.90, if it were maintained everyday for a twelve-month period.

The following table reflects the sources of the cash distributions that we declared and, in some instances, paid on our common stock during the three months ended March 31, 2015 and 2014 (unaudited) and during the years ended December 31, 2014, 2013 and 2012.

	Tì		hs Ended March (Unaudited)	T	Three Months Ended March 31, 2014 (Unaudited)				r Ended ber 31, 20	)14			r Ended ber 31, 20	)13	Year Ende December 31,			2	
Source of Distribution	A	Amount	Percentage	A	Amount	Percen	tage	A	Amount	Perce	entage	A	Amount	Perc	entage	A	mount	Percen	tage
Net realized income from operations (net of waiver of base management and incentive fees and expense support payment from Adviser)		5,989	96%	\$	590		46%	\$	8,615		77%	\$	795		43%	\$	790		73%
Waiver of base management and incentive fees		271	4%		303		24%		2,274		20%		784		42%		291		27%
Expense support payment from Adviser		_	%		_		<b></b> %		328		3%		153		8%		_		<b>%</b>
Other Sources		_	%		383		30%		_		%		_		%		_		%
Prior period net investment income in excess of prior period distributions declared			<b>—</b> %				_%				%		123		7%				%
Total	\$	6,260	100%	\$	1,276	1	.00%	\$	11,217		100%	\$	1,855		100%	\$	1,081	1	100%

For the period from January 1, 2014 through December 31, 2014, 99.51% of our distributions declared will be taxable to the investor as ordinary income and 0.49% will be treated as long-term capital gain for U.S. federal income tax purpose.

In addition to the regular dividends set forth in the above table, on September 13, 2012, our board of directors declared a special stock dividend of approximately 2.25 shares of our common stock per 100 shares of common stock. The stock dividend was issued on September 14, 2012 to stockholders of record on September 13, 2012. The purpose of this action was to ensure that our NAV per share did not exceed our current net offering price, after deduction of selling commissions and Dealer Manager fees, as required by the 1940 Act.

From time to time, but not less than quarterly, we will review our operating results, taxable income and cash flows to determine whether distributions to our stockholders are appropriate. We have not established any limit on the extent to which we may use borrowings, if any, or proceeds from this Offering to fund distributions (which may reduce the amount of capital we ultimately invest in assets). We may fund our cash distributions to stockholders from any sources of funds available, including proceeds of this Offering, borrowings, net investment income from operations, capital gains proceeds from the sale of assets, non-capital gains proceeds from the sale of assets, dividends or other distributions paid to us on account of preferred and common equity investments in portfolio companies and fee waivers from our Advisers. We have not established limits on the amount of funds we may use from available sources to make distributions. In addition, a portion of the distributions that we pay in the future may be funded as a result of the conditional fee waiver agreement with our Adviser, which fee waivers may be subject to repayment by us within three years from the date that each respective fee waiver was made. The purpose of this arrangement is to avoid such distributions being characterized as returns of capital for purposes of U.S. federal income tax. We may still have distributions which could be characterized as a return of capital for tax purposes. For the distributions declared during the year ended December 31, 2014, 20% of such amount was funded by fee waivers pursuant to the conditional fee waiver agreement and 3% were funded by expense support payments from our Adviser. There can be no assurance that we will be able to sustain distributions at any particular level.

To obtain and maintain RIC tax treatment, we must, among other things, distribute at least 90% of our net ordinary income and net short-term capital gain in excess of net long-term capital loss, if any. In order to avoid certain excise taxes imposed on RICs, we currently intend to distribute, or be deemed to distribute, during each calendar year an amount at least equal to the sum of (1) 98.0% of our net ordinary income for the calendar year, (2) 98.2% of our capital gain in excess of capital loss for the calendar year and (3) any net ordinary income and net capital gain for preceding year that was not distributed during such year and on which we paid no U.S. federal income tax. We can offer no assurance that we will achieve results that will permit the payment of any distributions and, if we issue senior securities, we will be prohibited from paying distributions if doing so causes us to fail to maintain the asset coverage ratios stipulated by the 1940 Act or if distributions are limited by the terms of any of our borrowings. See "Regulation" and "Material U.S. Federal Income Tax Considerations."

Listed below is a reconciliation of "Net increase in net assets resulting from operations" to taxable income and to total distributions declared to common stockholders for the three months ended March 31, 2015 and 2014 and the years ended December 31, 2014, 2013, and 2012 (in thousands). The data below for the years ended December 31, 2014, 2013, and 2012, has been derived from our audited consolidated financial statements. The data below for thethree months ended March 31, 2015 and 2014 (in thousands) has been derived from our unaudited condensed consolidated financial statements.

	,	ıdited)			
	Three Mo	nths Ended		Year Ended	
	March 31, 2015	March 31, 2014	December 31, 2014	December 31, 2013	December 31, 2012
Net increase in net assets resulting from operations	\$ 10,187	\$ 1,121	\$ (2,997)	\$ 2,153	\$ 1,235
Net change in unrealized appreciation	(3,840)	(228)	14,214	(421)	(87)
Income tax provision	6	(4)	(3)	5	8
Pre-tax book (income) loss not consolidated for tax purposes	10	_	_	_	_
Book income and tax income differences, including debt origination, structuring fees, dividends, realized gains and changes in estimates	(136)	_	54	(4)	(3)
Estimated taxable income (1)	6,227	889	11,268	1,733	1,153
Taxable income earned in prior year and carried forward for distribution in current year	143	8	8	130	_
Taxable income earned prior to period end and carried forward for distribution next period	(2,463)	(142)	(1,819)	(303)	(130)
Adjustment for non-RIC period	_	_	_	_	(18)
Dividend accrued as of period end and paid in the following period	2,353	521	1,760	295	76
Total distributions accrued or paid to common stockholders	\$ 6,260	\$ 1,276	\$ 11,217	\$ 1,855	\$ 1,081

<sup>(1)</sup> The Company's taxable income for each period is an estimate and will not be finally determined untilwe file our tax return for each year. Therefore, the final taxable income, and the taxable income earned in each period and carried forward for distribution in the following period, may be different than this estimate.

We have adopted an "opt in" distribution reinvestment plan for our common stockholders. As a result, if we make a distribution, the stockholders who have chosen to "opt in" to the distribution reinvestment plan will have their cash distributions reinvested in additional shares of our common stock. See "Distribution Reinvestment Plan."

Our charter provides that distributions in-kind shall not be permitted, except for distributions of readily marketable securities, distributions of cash from a liquidating trust established for our dissolution of the Company and the liquidation of its assets in accordance with the terms of our charter, or in-kind distributions in which (i) the board of directors advises each stockholder of the risks associated with direct ownership of the property, (ii) the board of directors offers each stockholder the election of receiving such in-kind distributions, and (iii) in-kind distributions are made only to those stockholders that accept such offer.

Shortly after each of our Quarterly Reports on Form 10-Q and Annual Report on Form 10-K are filed with SEC, we will send a notice to our stockholders residing in the state of Maryland including information regarding the source(s) of such stockholder distributions.

## SENIOR SECURITIES

Information about our senior securities is shown in the following table as of the years endedDecember 31, 2012, 2013, and 2014 and as of March 31, 2015. We had no senior securities outstanding as of December 31, 2011. The report of our independent registered public accounting firm, Grant Thornton LLP, on the senior securities table as of December 31, 2014, is attached as an exhibit to the registration statement of which this prospectus is a part. The information as ofMarch 31, 2015 is unaudited.

On March 11, 2014, we entered into the Capital One Credit Facility, a \$70 million senior secured credit facility with Capital One, as the administrative agent, and with the Lenders. The Capital One Credit Facility has subsequently been amended on multiple occasions, most recently on May 29, 2015, increasing the revolver commitments to \$125 million, with an accordion provision allowing borrowing capacity to increase to \$150 million. Borrowings under the Capital One Credit Facility bear interest, subject to the Company's election, on a per annum basis equal to (i) the adjusted LIBOR rate plus 2.75% or (ii) the base rate plus 1.75%. The base rate is defined as the higher of (a) the prime rate or (b) the Federal Funds Rate (as defined in the credit agreement) plus 0.5%. The adjusted LIBOR rate is

defined in the credit agreement for the Capital One Credit Facility as the LIBOR rate plus such amount as adjusted for statutory reserve requirements for Eurocurrency liabilities. We pay an annual unused commitment fee of 0.25% on the unused revolver commitments if more than 50% of the revolver commitments are being used andan annual commitment fee of 0.375% on the unused revolver commitments if less than 50% of the revolver commitments are being used. The Capital One Credit Facility has a three - year term, maturing March 11, 2017, with two one-year extension options, subject to approval of the Lenders. The Capital One Credit Facility, as amended, permits the creation of certain "Structured Subsidiaries," which are not guarantors under the Capital One Credit Facility and which are permitted to incur debt outside of the Capital One Credit Facility. Borrowings under the Capital One Credit Facility are secured by all of our assets, other than the assets of the Structured Subsidiaries, as well as all of the assets, and a pledge of equity ownership interests, of any future subsidiaries of the Company (other than Structured Subsidiaries), which would be joined as guarantors. The credit agreement for the Capital One Credit Facility contains affirmative and negative covenants usual and customary for credit facilities of this nature, including: (i) maintaining an interest coverage ratio of at least 2.0 to 1.0 (ii) maintaining an asset coverage ratio of at least 2.25 to 1.0 and (iii) maintaining a minimum consolidated tangible net worth, excluding Structured Subsidiaries, of at least \$50 million. Further, the Capital One Credit Facility contains limitations on incurrence of other indebtedness (other than by Structured Subsidiaries), limitations on industry concentration, and an anti-hoarding provision to protect the collateral under the Capital One Credit Facility. Additionally, we must provide information to Capital One on a regular basis, preserve our corporate existence, comply with applicable laws, including the 1940 Act, pay obligations when they become due, and invest the proceeds of the Offering in accordance with our investment objectives and strategies (as set forth in the Capital One Credit Facility). Further, the credit agreement contains usual and customary default provisions including: (i) a default in the payment of interest and principal; (ii) insolvency or bankruptcy of the Company; (iii) a material adverse change in our business; or (iv) breach of any covenant, representation or warranty in the loan agreement or other credit documents and failure to cure such breach within defined periods. Additionally, the Capital One Credit Facility requires us to obtain written approval from the administrative agent prior to entering into any material amendment, waiver or other modification of any provision of the Investment Advisory Agreement.

On June 2, 2014, our wholly owned Structured Subsidiary, HMS Funding, entered into the Deutsche Bank Credit Facility, which provided for an initial borrowing capacity of \$50 million, subject to certain limitations, including limitations with respect to HMS Funding's investments, as more fully described in the Deutsche Bank Credit Facility. The Deutsche Bank Credit Facility has subsequently been amended on multiple occasions, most recently on June 17, 2015, increasing the revolver commitments to \$335 million. We contribute certain assets to HMS Funding from time to time, as permitted under our Capital One Credit Facility, as collateral to secure the Deutsche Bank Credit Facility.

Under the Deutsche Bank Credit Facility, interest is calculated as the sum of the index plus the applicable margin of 2.50%. If the Deutsche Bank Credit Facility is funded via an asset backed commercial paper conduit, the index will be the related commercial paper rate; otherwise, the index will be equal to one - month LIBOR. The Deutsche Bank Credit Facility provides for a revolving period until December 16, 2017, unless otherwise extended with the consent of the HMS Funding Lenders. The amortization period begins the day after the last day of the revolving period and ends on June 16, 2020, the maturity date. During the amortization period, the applicable margin will increase by 0.25%. During the revolving period, HMS Funding will pay a utilization fee equal to 2.50% of the undrawn amount of the required utilization, which is 75% of the loan commitment amount. Additionally, HMS Funding will incur an undrawn fee equal to 0.40% of the difference between the aggregate commitments and the outstanding advances under the facility, provided that the undrawn fee relating to any utilization shortfall will not be payable to the extent that the utilization fee relating to such utilization shortfall is incurred.

HMS Funding's obligations under the Deutsche Bank Credit Facility are secured by a first priority security interest in its assets, including all of the present and future property and assets of HMS Funding. The Deutsche Bank Credit Facility contains affirmative and negative covenants usual and customary for credit facilities of this nature, including maintaining a positive tangible net worth, limitations on industry concentration and complying with all applicable laws. The Deutsche Bank Credit Facility contains usual and customary default provisions including: (i) a default in the payment of interest and principal; (ii) insolvency or bankruptcy of the Company; (iii) the occurrence of a change of control; or (iv) any uncured breach of a covenant, representation or warranty in the Deutsche Bank Credit Facility.

As of March 31, 2015, we had borrowings of \$105.0 million outstanding on our Capital One Credit Facility and had borrowings of \$159.0 million outstanding on the Deutsche Bank Credit Facility, both of which we estimated approximate fair value. As of December 31, 2014, we had borrowings of \$87.9 million outstanding on our Capital One Credit Facility and had borrowings of \$95.0 million outstanding on the Deutsche Bank Credit Facility, both of which we estimated approximated fair value.

As of July 15, 2015, we had approximately \$115.0 million outstanding and \$10.0 million available under our Capital One Credit Facility and \$208.0 million outstanding and \$127.0 million available under the Deutsche Bank Credit Facility, subject to the asset coverage restrictions under the 1940 Act, as discussed below.

Information about our senior securities, which comprise borrowings under our Capital One Credit Facility and Deutsche Bank Credit Facility, is shown in the following table below as of December 31, 2012, 2013, and 2014 and March 31, 2015 (in thousands).

Year Ended Revolving Credit Facility	Exclu	Total Amount Outstanding usive of Treasury Securities(1)	Asset Coverage per Unit <sup>(2)</sup>	Involuntary Liquidation Preference per Unit <sup>(3)</sup>	Average Market Value per Unit <sup>(4)</sup>
2012	\$	7,000	2.63	_	N/A
2013	\$	14,000	4.43	_	N/A
2014	\$	182,864	2.42	_	N/A
2015 (as of March 31, 2015, unaudited)	\$	264,000	2.22	<u> </u>	N/A

- Total amount (in thousands) of each class of senior securities outstanding at the end of the period presented.
- (2) Asset coverage per unit is the ratio of the carrying value of our total assets, less all liabilities and indebtedness not represented by senior securities, in relation to the aggregate amount of senior securities representing indebtedness.
- (3) The amount to which such class of senior security would be entitled upon the voluntary liquidation of the issuer in preference to any security junior to it. The "—" in this column indicates that the SEC expressly does not require this information to be disclosed for certain types of senior securities.
- (4) Not applicable because senior securities are not registered for public trading.

# MANAGEMENT'S DISCUSSION AND ANALYSIS OF FINANCIAL CONDITION AND RESULTS OF OPERATIONS

The information in this section contains forward-looking statements that involve risks and uncertainties. Please see "Risk Factors" and "Special Note Regarding Forward-Looking Statements" for a discussion of the uncertainties, risks and assumptions associated with these statements. You should read the following discussion in conjunction with the financial statements and related notes and other financial information appearing elsewhere in this prospectus.

### Overview

We are a specialty finance company sponsored by Hines that makes debt and equity investments inMiddle Market and LMM companies. We are an externally managed, non-diversified closed-end investment company that has elected to be treated as a BDC under the 1940 Act. We are, therefore, required to comply with certain regulatory requirements. We have elected to be treated for U.S. federal income tax purposes as a RIC under the Code.

Our primary investment objective is to generate current income through debt and equity investments. A secondary objective is to generate long-term capital appreciation through equity and equity-related investments including warrants, convertible securities, and other rights to acquire equity securities. We will invest in senior secured and second lien debt securities issued by Middle Market companies in private placements and negotiated transactions, which are traded in private over-the-counter markets for institutional investors. We will also invest in a significant portion of our assets invested in, customized direct secured and unsecured loans to and equity securities of LMM companies, referred to as LMM securities. Typically, our investments in LMM companies will require us to co-invest with Main Street and/or its affiliates. We categorize some of our investments in LMM companies and Middle Market companies as Private Loan portfolio investments, often referred to in the debt markets as "club deals," are investments, generally in debt instruments, that we originate on a collaborative basis with other investment funds. Private Loan investments are typically similar in size, structure, terms and conditions to investments we hold in our LMM portfolio and Middle Market portfolio. Our portfolio also includes Other Portfolio investments which primarily consist of investments that are not consistent with the typical profiles for our LMM portfolio investments, Middle Market portfolio investments or Private Loan portfolio investments, including investments which may be managed by third parties.

As a BDC, we are subject to certain regulatory restrictions in making our investments, including limitations on our ability to co-invest with certain affiliates, including Main Street. However, we received an order from the SEC that permits us, subject to certain conditions, to co-invest with Main Street in certain transactions originated by Main Street and/or our Advisers. The exemptive relief permits us, and certain of our directly or indirectly wholly owned subsidiaries on one hand, and Main Street, and/or certain of its affiliates on the other hand, to co-invest in the same investment opportunities where such investment would otherwise be prohibited under Section 57(a)(4) of the 1940 Act. In addition, we may continue to co-invest with Main Street and/or its affiliates in syndicated deals and secondary loan market purchases where price is the only negotiated point.

As of March 31, 2015, we had investments in 84 Middle Market debt investments, 14 Private Loan debt investments, 12 LMM debt investments, 11 LMM equity investments, 1 Private Loan equity investment and 1 Other Portfolio investment with an aggregate fair value of approximately\$659.9 million, a cost basis of approximately \$669.8 million, and a weighted average effective annual yield of approximately 8.5%. The weighted average annual yield was calculated using the effective interest rates for all investments at March 31, 2015, including accretion of original issue discount and amortization of the premium to par value, the amortization of fees received in connection with transactions, and assumes zero yield for investments on non-accrual status. Approximately 76.5% and 20.5% of our portfolio investments at fair value (excluding our Other Portfolio investments) were secured by first priority liens and second priority liens on portfolio company assets, respectively, with the remainder in unsecured debt investments and equity investments.

As of December 31, 2014, we had debt investments in 77 Middle Market investments, 11 Private Loan investments, 11 LMM debt investments, 9 LMM equity investments and 1 Other Portfolio investment with an aggregate fair value of approximately \$473.9 million, a cost basis of approximately \$487.6 million, and a weighted average effective annual yield of approximately 8.1%. The weighted - average annual yield was calculated using the effective interest rates for all debt investments at December 31, 2014, including accretion of original issue discount and amortization of the premium to par value, the amortization of fees received in connection with transactions, and assumes zero yield for investments on non-accrual status. Approximately 79.1% and 18.0% of our total portfolio investments (at fair value) were secured by first priority liens and second priority liens on portfolio company assets, respectively, with the remainder in unsecured debt investments and equity investments.

The level of new portfolio investment activity will fluctuate from period to period based upon the status of our capital raising efforts under the Offering, our view of the current economic fundamentals, our ability to identify new investment opportunities that meet our investment criteria, and our ability to close on the identified transactions. The level of new investment activity, and associated

interest and fee income will directly impact future investment income. While we intend to grow our portfolio and our investment income over the long-term, our growth and our operating results may be more limited during depressed economic periods. However, we intend to appropriately manage our cost structure and liquidity position based on applicable economic conditions and our investment outlook. The level of realized gains or losses and unrealized appreciation or depreciation will also fluctuate depending upon portfolio activity and the performance of our individual portfolio companies. The changes in realized gains and losses and unrealized appreciation or depreciation could have a material impact on our operating results.

### Investment Income

We have generated, and plan to continue to generate, investment income primarily in the form of interest on the debt securities that we hold, dividends and other distributions with respect to any equity interests that we hold and capital gains, if any, on convertible debt or other equity interests that we acquire in portfolio companies. In addition, we may generate revenue in the form of commitment, origination, structuring or diligence fees, monitoring fees, and possibly consulting fees and performance-based fees. All such fees will be generated in connection with our investments and recognized as earned or as additional yield over the life of the debt investment. To date our investment income has been interest income on debt investments, accretion of original issue discounts, dividend income, amortization of premiums and fees received from transactions and net realized/unrealized appreciation (depreciation).

## Expenses

On both a short-term and long-term basis, our primary use of funds will be investments in portfolio companies and cash distributions to our stockholders. Our primary operating expenses will be debt service payments, general and administrative expenses, and payment of advisory fees under the Investment Advisory Agreement. The investment advisory fees paid to our Adviser (and the fees paid by our Adviser to our Sub-Adviser pursuant to the Sub-Advisory Agreement) will compensate our Advisers for their work in identifying, evaluating, negotiating, executing, monitoring and servicing our investments. We expect our expenses to fluctuate based upon the amount of assets under management.

We bear all other expenses of our operations and transactions, including fees and expenses relating to:

- Ocorporate and organizational expenses relating to offerings of our common stock, subject to certain limitations;
- 1 the cost of calculating our NAV, including the cost of any third-party valuation services;
- 1 the cost of effecting sales and repurchase of shares of our common stock and other securities;
- Gees payable to third parties relating to, or associated with, monitoring our financial and legal affairs, making investments, and valuing investments, including fees and expenses associated with performing due diligence reviews of prospective investments;
- I interest payable on debt, if any, incurred to finance our investments;
- ☐ investment advisory fees;
- transfer agent and custodial fees;
- I fees and expenses associated with marketing efforts;
- federal and state registration fees;
- federal, state and local taxes;
- I independent directors' fees and expenses, including travel expenses;
- Costs of director and stockholder meetings, proxy statements, stockholders' reports and notices;
- acost of fidelity bond, directors and officers/errors and omissions liability insurance and other insurance premiums;
- direct costs such as printing of stockholder reports and advertising or sales materials, mailing, long distance telephone, and staff;
- Gees and expenses associated with independent audits and outside legal costs, including compliance with the Sarbanes-Oxley Act of 2002, the 1940 Act, and other applicable federal and state securities laws;
- Costs associated with our reporting and compliance obligations under the 1940 Act and other applicable federal and state securities laws;

- ☐ brokerage commissions for our investments;
- all other expenses incurred by our Advisers, in performing their obligations subject to the limitations included in the Investment Advisory Agreement and Sub-Advisory Agreement; and
- all other expenses incurred by us or any administrator in connection with administering our business, including payments under any administration agreement that will be based upon our allocable portion of overhead and other expenses incurred by any administrator in performing its obligations under any proposed administration agreement, including rent and our allocable portion of the costs of compensation and related expenses of our Chief Compliance Officer and Chief Financial Officer and their respective staffs.

Base Management and Incentive Fee, Administrative Services Expense Waiver and Expense Support and Conditional Reimbursement Agreement

On May 31, 2012, we and our Advisers entered into a conditional fee waiver agreement and subsequent amendments, pursuant to which, for a period from June 4, 2012 to December 31, 2013, our Advisers could waive all fees upon the occurrence of any event that, in our Advisers' sole discretion, is deemed necessary, including (but not automatically triggered by) our estimate that a distribution declared and payable to our stockholders during the fee waiver period represents, or would represent when paid, a return of capital for U.S. federal income tax purposes. We refer to this conditional fee waiver agreement, as amended from time to time, as the "Conditional Fee Waiver Agreement." Further, the agreement contains a clause which states that at the sole and absolute discretion of our board of directors, in future periods, previously waived fees may be paid to our Advisers if and only to the extent that our cumulative net increase in net assets resulting from operations exceeds the amount of cumulative distributions paid to stockholders. The previously waived fees are potentially subject to repayment by us, if at all, within a period not to exceed three years from the date of each respective fee waiver.

On December 30, 2013, we and our Advisers agreed to an amendment to the Conditional Fee Waiver Agreement which extended the term of the fee waiver with respect to our Adviser through December 31, 2014. The terms of the fee waiver were not extended with respect to the Sub-Adviser, whose waiver expired on December 31, 2013 (except with respect to a subordinated incentive fee on income payable for the period October 1, 2014 to December 31, 2014, which the Sub-Adviser agreed to waive).

On April 15, 2015, we and our Advisers agreed to the Fee Waiver Amendment to the Conditional Fee Waiver Agreement. Under the Fee Waiver Amendment, our Advisers have agreed to extend the term of the fee waiver with respect to our Adviser through December 31, 2015. Our Adviser has no obligation to waive fees pursuant to the Conditional Fee Waiver Agreement after December 31, 2015, unless the fee waiver period is further extended. The terms of the fee waiver were not extended with respect to our Sub-Adviser (except for the subordinated incentive fee on income for the period January 1, 2015 to March 31, 2015, which our Sub-Adviser has agreed to waive).

In a separate agreement between our Adviser and our Sub-Adviser dated April 15, 2015 and effective January 1, 2015, our Sub-Adviser agreed to conditionally reimburse our Adviser for 50% of the fees waived each quarter in 2015, up to \$200,000 in total waived fees per quarter. If the total amount conditionally reimbursed by our Sub-Adviser in 2015 is less than both (i) 50% of the fees waived by our Adviser for 2015 excluding any previously reimbursed amounts and (ii) \$400,000, then our Sub-Adviser shall reimburse our Adviser, in connection with the payment of management fees to our Sub-Adviser for the fourth quarter of 2015, the difference between (A) 50% of the fees waived by our Adviser for 2015 excluding any previously reimbursed amounts minus (B) any amounts conditionally reimbursed by our Sub-Adviser in 2015, up to a maximum of \$400,000 of total conditional reimbursements by our Sub-Adviser.

Reimbursement of previously waived fees will only be permitted with the approval of our board of directors and if our operating expense ratio is equal to or less than our operating expense ratio at the time the corresponding fees were waived and if the annualized rate of regular cash distributions to stockholders is equal to or greater than the annualized rate of the regular cash distributions at the time the corresponding fees were waived.

For the three months ended March 31, 2015 and 2014, we incurred base management fees of approximately \$3.0 million and \$606,000, respectively, and the Advisers waived base management fees of \$0 and \$303,000, respectively. Accordingly, net of waivers, we paid base management fees of approximately \$3.0 million for the three months ended March 31, 2015 and paid base management fees of approximately \$303,000 for the three months ended March 31, 2014. For the three months ended March 31, 2015 and 2014, we incurred capital gains incentive fees of \$0 and \$0, respectively, and subordinated incentive fees on income of \$358,000 and \$0, respectively. For the three months ended March 31, 2015 and 2014, the Advisers waived capital gains incentive fees of \$0 and \$0, respectively, and subordinated incentive fees on income of \$358,000 and \$0, respectively. For the three months ended March 31, 2015 and 2014, we did not record an accrual for any previously waived fees. Any future reimbursement of previously waived fees to the

Advisers will not be accrued until the reimbursement of the waived fees becomes probable and estimable, which will be upon approval of our board of directors. To date none of the previously waived fees has been approved by the board of directors for reimbursement.

For the years ended December 31, 2014, 2013, and 2012, we incurred base management fees of approximately\$5.6 million, \$779,000 and \$232,000, respectively, and our Advisers waived base management fees of \$1.8 million, \$779,000 and \$232,000, respectively. Accordingly, net of waivers, we paid base management fees of approximately \$3.8 million for the year ended December 31, 2014, and no base management fees for either of the years ended December 31, 2013 and 2012. For theyears ended December 31, 2014, 2013, and 2012, we incurred capital gains incentive fees of approximately\$0, \$5,000 and \$3,000, respectively, and subordinated incentive fees on income of \$451,000, \$0 and \$123,000, respectively. For the years ended December 31, 2014, 2013 and 2012, our Advisers waived capital gains incentive fees of \$0, \$5,000 and \$3,000, respectively, and subordinated incentive fees on income of \$451,000, \$0 and \$123,000, respectively. During the years ended December 31, 2014, 2013 and 2012, we did not record an accrual for any previously waived fees. Any reimbursement of previously waived fees to our Advisers will not be accrued until the reimbursement of the waived fees become probable and estimable, which will be upon approval by our board of directors. To date, none of the previously waived fees has been approved by the board of directors for reimbursement.

On November 11, 2013, we entered into the 2013 Expense Reimbursement Agreement with the Adviser. Under the 2013 Expense Reimbursement Agreement, until December 31, 2013 or a prior date mutually agreed to by both parties, the Adviser will pay us the Expense Support Payment in order to achieve the Operating Expense Objective. Operating expenses are defined as 2013 third party operating costs and expenses incurred by us under generally accepted accounting principles for investment management companies. The board of director s, in its sole discretion, may approve the repayment of unreimbursed Expense Support Payments (a "Reimbursement Payment") upon a determination by the board of directors that we have achieved the Operating Expense Objective in any quarter following receipt by us of an Expense Support Payment. Under the 2013 Expense Reimbursement Agreement, any unreimbursed Expense Support Payment may be reimbursed by us within a period not to exceed three years from the date each respective Expense Support Payment was determined. Any Expense Support Payments that remain unreimbursed three years after such payment will be permanently waived. Pursuant to the terms of the 2013 Expense Reimbursement Agreement, for the year ended December 31, 2013, the Adviser made an Expense Support Payment of \$153,000 to us.

On December 30, 2013, we agreed to an Expense Support and Conditional Reimbursement Agreement with the Adviser, which was subsequently amended on March 31, 2014, June 30, 2014 and September 30, 2014 (as amended, the "2014 Expense Reimbursement Agreement"). Under the 2014 Expense Reimbursement Agreement, until December 31, 2014, or a prior date mutually agreed to by both parties, the Adviser, at its sole discretion, will pay to us an Expense Support Payment in order to achieve the Operating Expense Objective. Operating expenses are defined as third party operating costs and expenses incurred by the Company between January 1, 2014, and December 31, 2014, under generally accepted accounting principles for investment management companies. The board of directors , in its sole discretion, may approve the repayment of unreimbursed Expense Support Payments (a "Reimbursement Payment") upon a determination by the board of directors that we have achieved the Operating Expense Objective in any quarter following receipt by us of an Expense Support Payment. Under the 2014 Expense Reimbursement Agreement, any unreimbursed Expense Support Payment may be reimbursed by us within a period not to exceed three years from the date each respective Expense Support Payment was determined, but only after any Expense Support Payment amounts have been reimbursed under the 2013 Expense Reimbursement Agreement. Any Expense Support Payments that remain unreimbursed three years after such payment will be permanently waived. The 2014 Expense Reimbursement Agreement may be terminated by us at any time, and will automatically terminate upon termination of the Investment Advisory Agreement or upon our liquidation or dissolution.

During the year ended December 31, 2014, we received an Expense Support Payment of\$328,000, which the Adviser paid to us on October 30, 2014. The Expense Support Payment from the Adviser of \$328,000 may be reimbursed by us within a period not to exceed three years, subject to approval by our board of directors. As discussed above, the reimbursement of this Expense Support Payment from us to the Adviser is only permitted after the reimbursement of the Expense Support Payment of \$153,000 that was made in 2013. As of December 31, 2014, none of these amounts has been approved for reimbursement by the board of directors.

On April 15, 2015, we and our Adviser agreed to amendments to the 2013 Expense Reimbursement Agreement and the 2014 Expense Reimbursement Agreement, in which reimbursement of Expense Support Payments made under the 2013 Expense Reimbursement Agreement and the 2014 Expense Reimbursement Agreement will be made in accordance with and subject to the Fee Waiver Amendment. Per the Fee Waiver Amendment, reimbursements of waived fees in calendar year 2015 and beyond will be determined quarterly. Thus, in any quarter where a surplus exists, that surplus will be available, subject to approval of our board of directors, to reimburse waived fees and Expense Support Payments as follows:

- First, to reimburse waived fees related to any preceding calendar quarter(s) within the same calendar year;
- Second, to reimburse 2013 Expense Support Payments;
- 3. Third, to reimburse 2014 Expense Support Payments;

Fourth, to reimburse waived fees related to prior years, beginning with the earliest year eligible for reimbursement.

Pursuant to the Investment Advisory Agreement and Sub-Advisory Agreement, we are required to pay or reimburse the Advisers for administrative services expenses, which include all costs and expenses related to the day-to-day administration and management of the Company not related to advisory services. For the three months ended March 31, 2015 and 2014,we incurred, and the Advisers waived the reimbursement of, administrative services expenses of \$437,000 and \$329,000, respectively. For the years ended December 31, 2014, 2013 and 2012, we incurred, and the Advisers waived the reimbursement of, administrative services expenses of approximately \$1.5 million, \$1.0 million and \$438,000, respectively. The waiver of the reimbursement of administrative service expenses is not subject to future reimbursement.

## **Critical Accounting Policies**

### Basis of Presentation

Our consolidated financial statements have been prepared in accordance with accounting principles generally accepted in the United States of America ("GAAP") and include the accounts of our wholly-owned consolidated subsidiaries. All intercompany accounts and transactions have been eliminated in consolidation. Under the 1940 Act rules and regulations pursuant to Article 6 of Regulation S-X, we are precluded from consolidating portfolio company investments, including those in which we have a controlling interest, unless the portfolio company is another investment company. An exception to this general principle occurs if we own a controlled operating company whose purpose is to provide services to us such as an investment adviser or transfer agent. None of the investments we have made qualifies for this exception. Therefore, our portfolio investments are carried on the balance sheet at fair value, as discussed below, with changes to fair value recognized as "Net Unrealized Appreciation (Depreciation)" on the Consolidated Statements of Operations until the investment is realized, usually upon exit, resulting in any gain or loss on exit being recognized as a realized gain or loss.

### Transactions Between Entities of Common Control

When evaluating the accounting for our initial formation transaction, we determined that this was a transaction between entities under common control. Consistent with this determination, we recognized the assets and liabilities transferred at their carrying amounts at the time of the initial formation transaction. We have reported the results of operations and cash flows for the period prior to which the initial formation transaction occurred as though the exchange of equity interests had occurred at the beginning of the period.

### Investment Classification

We classify our investments in accordance with the requirements of the 1940 Act. Under the 1940 Act, (a) "Control" investments are defined as investments in companies in which the Company owns more than 25% of the voting securities or has rights to nominate greater than 50% of the directors or managers of the entity, (b) "Affiliate" investments are defined as investments in which between 5% and 25% of the voting securities are owned, or an investment in an investment company's investment adviser, and the investments are not classified as Control investments and (c) "Non-Control/Non-Affiliate" investments are defined as investments that are neither Control investments nor Affiliated investments.

On December 12, 2011, HMS Income LLC acquired interests in 17 investments from Main Street and certain of its affiliates for approximately \$16.5 million (the "Purchase Transaction"), as evidenced by an Assignment and Assumption Agreement (the "Assignment Agreement"). Concurrently with the Purchase Transaction, HMS Income LLC and Main Street entered into a Servicing Agreement (the "Servicing Agreement"), pursuant to which Main Street agreed to perform certain services for HMS Income LLC with respect to the investments acquired in the Purchase Transaction. As of March 31, 2015 and December 31, 2014, we owned zero investments with respect to which Main Street continues to provide service pursuant to the Servicing Agreement.

The legal nature of the Purchase Transaction and the intent of both HMS Income LLC and Main Street was to effectuate a sale thereby providing HMS Income LLC with an ownership of undivided interests in the acquired investments. In evaluating the transaction for sale accounting under the Accounting Standards Codification ("Codification" or "ASC") 860, *Transfers and Servicing ("ASC 860")*, it was determined that, due to certain provisions within the Servicing Agreement, the investments acquired in the Purchase Transaction represented a secured loan to Main Street. The interest income related to these investments is reported as interest income of Affiliate investments for the period from June 1, 2012 to November 1, 2012 on the Consolidated Statements of Operations.

On November 2, 2012, we and Main Street and its affiliates amended the Assignment Agreement and amended and restated the Servicing Agreement to conform the Assignment Agreement and the Servicing Agreement with the intent of the parties at the time of the consummation of the Purchase Transaction and to account for certain changed facts and circumstances. As a result of the amended Assignment and the amended and restated Servicing Agreement, as of November 2, 2012, the Purchase Transaction was, and, for the subsequent periods thereafter, will continue to be, reported as a sale for accounting purposes under ASC 860 in the financial statements and the related investments have been classified as Non-Control/Non-Affiliate investments.

### Valuation of Portfolio Investments

We account for our portfolio investments at fair value under the provisions of the Financial Accounting Standards Board ("FASB") ASC 820, Fair Value Measurements and Disclosures ("ASC 820"). ASC 820 defines fair value, establishes a framework for measuring fair value, establishes a fair value hierarchy based on the quality of inputs used to measure fair value and enhances disclosure requirements for fair value measurements. ASC 820 requires us to assume that the portfolio investment is to be sold in the principal market to independent market participants, which may be a hypothetical market. Market participants are defined as buyers and sellers in the principal market that are independent, knowledgeable, and willing and able to transact.

Our portfolio strategy calls for us to invest primarily in illiquid debt and equity securities issued by private, LMM companies and debt securities issued by Middle Market companies that are generally larger in size than the LMM companies. We categorize some of our investments in LMM companies and Middle Market companies as Private Loan portfolio investments . Private Loan investments, often referred to in the debt markets as "club deals," are investments, generally in debt instruments, that we originate on a collaborative basis with other investment funds. Private Loan investments are typically similar in size, structure, terms and conditions to investments we hold in our LMM portfolio and Middle Market portfolio. Our portfolio also includes Other Portfolio investments which primarily consist of investments that are not consistent with the typical profiles for our LMM portfolio investments, Middle Market portfolio investments or Private Loan portfolio investments, including investments which may be managed by third parties. Our portfolio investments may be subject to restrictions on resale.

LMM investments and Other Portfolio investments generally have no established trading market while Middle Market securities generally have established markets that are not active. Private Loan investments may include investments which have no established trading market or have established markets that are not active. We determine in good faith the fair value of our Investment Portfolio pursuant to a valuation policy in accordance with ASC 820 and a valuation process approved by our b oard of directors and in accordance with the 1940 Act. Our valuation policies and processes are intended to provide a consistent basis for determining the fair value of the portfolio.

For LMM portfolio investments, we generally review external events, including private mergers, sales and acquisitions involving comparable companies, and includes these events in the valuation process by using an enterprise value waterfall ("Waterfall") for our LMM equity investments and an income approach using a yield-to-maturity model ("Yield-to-Maturity") for our LMM debt investments. For Middle Market portfolio investments, we use observable inputs such as quoted prices in the valuation process. We determine the appropriateness of the use of third-party broker quotes, if any, in determining fair value based on our understanding of the level of actual transactions used by the broker to develop the quote and whether the quote was an indicative price or binding offer, the depth and consistency of broker quotes and the correlation of changes in broker quotes with underlying performance of the portfolio company and other market indices. We often cannot observe the inputs considered by the third party in determining their quotes. For Middle Market and Private Loan portfolio investments in debt securities for which it has determined that third-party quotes or other independent pricing are not available or appropriate, we generally estimate the fair value based on the assumptions that we believe hypothetical market participants would use to value the investment primarily based on the NAV of the fund. All of the valuation approaches for our Other Portfolio equity investments, we generally calculate the fair value of the investment as if we were to sell, or exit, the investment as of the measurement date.

Under the Waterfall valuation method, we estimate the enterprise value of a portfolio company using a combination of market and income approaches or other appropriate valuation methods, such as considering recent transactions in the equity securities of the portfolio company or third-party valuations of the portfolio company, and then perform a waterfall calculation by using the enterprise value over the portfolio company's securities in order of their preference relative to one another. The enterprise value is the fair value at which an enterprise could be sold in a transaction between two willing parties, other than through a forced or liquidation sale. Typically, private companies are bought and sold based on multiples of earnings before interest, taxes, depreciation and amortization ("EBITDA"), cash flows, net income, revenues, or in limited cases, book value. There is no single methodology for estimating enterprise value. For any one portfolio company, enterprise value is generally described as a range of values from which a single estimate of enterprise value is derived. In estimating the enterprise value of a portfolio company, we analyze various factors including the portfolio company's historical and projected financial results. The operating results of a portfolio company may include unaudited, projected,

budgeted or pro forma financial information and may require adjustments for non-recurring items or to normalize the operating results that may require significant judgment in its determination. In addition, projecting future financial results requires significant judgment regarding future growth assumptions. In evaluating the operating results, we also analyze the impact of exposure to litigation, loss of customers or other contingencies. After determining the appropriate enterprise value, we allocate the enterprise value to investments in order of the legal priority of the various components of the portfolio company's capital structure. In applying the Waterfall valuation method, we assume the loans are paid off at the principal amount in a change in control transaction and are not assumed by the buyer, which we believe is consistent with our past transaction history and standard industry practices.

Under the Yield-to-Maturity valuation method, we also use the income approach to determine the fair value of debt securities based on projections of the discounted future free cash flows that the debt security will likely generate, including analyzing the discounted cash flows of interest and principal amounts for the debt security, as set forth in the associated loan agreements, as well as the financial position and credit risk of the portfolio investments. We estimate the expected repayment date of our debt securities is generally the legal maturity date of the instrument, as we generally intend to hold our loans and debt securities to maturity. The Yield-to-Maturity analysis also considers changes in leverage levels, credit quality, portfolio company performance and other factors. We will generally use the value determined by the Yield-to-Maturity analysis as the fair value for that security. However, it is our position that assuming a borrower is outperforming underwriting expectations and because these respective investments do not generally contain pre-payment penalties, the borrower would most likely prepay or refinance the borrowing if the market interest rate, given the borrower's credit quality, is loans to maturity, we generally do not believe that the fair value of the investment should be adjusted in excess of the face amount. A change in the assumptions that we use to estimate the fair value of our debt securities using the Yield-to-Maturity valuation method could have a material impact on the determination of fair value. If there is deterioration in credit quality or if a debt security is in workout status, we may consider other factors in determining the fair value of the debt security, including the value attributable to the debt security from the enterprise value of the portfolio company or the proceeds that would most likely be received in a liquidation analysis.

Under the NAV valuation method, for an investment in an investment fund that does not have a readily determinable fair value, we measure the fair value of the investment predominately based on the NAV of the investment fund as of the measurement date. However, in determining the fair value of the investment, we may consider whether adjustments to the NAV are necessary in certain circumstances, based on the analysis of any restrictions on redemption of our investment as of the measurement date, recent actual sales or redemptions of interests in the investment fund, and expected future cash flows available to equity holders, including the rate of return on those cash flows compared to an implied market return on equity required by market participants, or other uncertainties surrounding our ability to realize the full NAV of our interests in the investment fund.

Pursuant to our internal valuation process and the requirements under the 1940 Act, we perform valuation procedures on our investments in each LMM portfolio company once a quarter. In addition to our internal valuation process, in arriving at estimates of fair value for our investments in our LMM portfolio companies, we, among other things, consult with a nationally recognized independent advisor. The nationally recognized independent advisor is generally consulted relative to our investments in each LMM portfolio company at least once in every calendar year, and for our investments in new LMM portfolio companies, at least once in the twelve-month period subsequent to the initial investment. In certain instances, we may determine that it is not cost-effective, and as a result is not in our stockholders' best interest, to consult with the nationally recognized independent advisor on our investments in one or more LMM portfolio companies. Such instances include situations where the fair value of our investment in a LMM portfolio company is determined to be insignificant relative to the total Investment Portfolio. For the three months ended March 31, 2015, we consulted with our independent advisor in arriving at our determination of fair value on our investments in a total of three LMM portfolio companies representing approximately 3.1% of the total Private Loan portfolio at fair value. Forthe three months ended March 31, 2014, we did not consult with our independent advisor in arriving at our determination of fair value on any investments in the portfolio.

For the years ended December 31, 2014 and 2013, we consulted with our independent advisor in arriving at our determination of fair value on our investments in a total ofwo LMM portfolio companies representing approximately 8.2% of the total LMM portfolio at fair value and in a total ofzero LMM portfolio companies representing approximately 0.0% of the total LMM portfolio at fair value, respectively.

Due to the inherent uncertainty in the valuation process, our estimate of fair value may differ materially from the values that would have been used had an active market for the securities existed. In addition, changes in the market environment, portfolio company performance and other events that may occur over the lives of the investments may cause the gains or losses ultimately realized on these investments to be materially different than the valuations currently assigned. We estimate the fair value of each individual investment and record changes in fair value as unrealized appreciation or depreciation in the Consolidated Statements of Operations.

#### Interest Income

Interest income is recorded on the accrual basis to the extent amounts are expected to be collected. Prepayment penalties received by us are recorded as income upon receipt. Accrued interest is evaluated for collectability. When a debt security becomes 90 days or more past due and we do not expect the debtor to be able to service all of its debt or other obligations, the debt security will generally be placed on non-accrual status, and we will cease recognizing interest income on that debt security until the borrower has demonstrated the ability and intent to pay contractual amounts due. Additionally, if a debt security has deferred interest payment terms and we become aware of a deterioration in the credit quality, we will evaluate the collectability of the deferred interest payment. If it is determined that the deferred interest in unlikely to be collected, we will place the security on non-accrual status and cease recognizing interest income on that debt security until the borrower has demonstrated the ability and intent to pay the contractual amounts due. If a debt security's status significantly improves with respect to the debtor's ability to service the debt or other obligations, or if a debt security is fully impaired, sold or written off, it will be removed from non-accrual status. As of March 31, 2015 and December 31, 2014, we did not have any investments that were more than 90 days past due. Our two investments in one portfolio company, Clarius BIGS, LLC, were on non-accrual status as of March 31, 2015 and December 31, 2014. Given the credit deterioration, no interest income has been recognized on these investments during the three months ended March 31, 2015 or during the year ended December 31, 2014. Aside from the two investments on non-accrual status as of March 31, 2015 and as of December 31, 2014, we are not aware of any material changes to the creditworthiness of the borrowers underlying its debt investments.

From time to time, we may hold debt instruments in our investment portfolio that contain PIK interest provision. If these borrowers elect to pay or are obligated to pay interest under the optional PIK provision, and if deemed collectible in our judgment, then the interest would be computed at the contractual rate specified in the investment's credit agreement, recorded as interest income and periodically added to the principal balance of the investment. Thus, the actual collection of this interest may be deferred until the time of debt principal repayment. As of March 31, 2015 and December 31, 2014, we held five and four investments, respectively, which contained a PIK provision. As discussed above, two of the investments with PIK provisions, as of March 31, 2015 and as of December 31, 2014, were on non-accrual status, and no PIK income was recorded on these investments during the three months ended March 31, 2015 or during the year ended December 31, 2014 For the three months ended March 31, 2015 and 2014, we capitalized \$194,000 and \$0, respectively, of PIK interest income. For the years ended December 31, 2014, 2013 and 2012, we capitalized \$274,000, \$80,000 and \$25,000, respectively, of PIK interest income.

### Unearned Income - Original Issue Discount / Premium to Par Value

We purchased some of our debt investments for an amount different than their respective principal values. For purchases at less than par value a discount is recorded at acquisition, which is accreted into interest income based on the effective interest method over the life of the debt investment. For investments purchased at greater than par value, a premium is recorded at acquisition, which is amortized as a reduction to interest income based on the effective interest method over the life of the investment. Upon repayment or sale, any unamortized discount or premium is also recognized into interest income. For the three months ended March 31, 2015 and 2014, we accreted approximately \$489,000 and \$215,000, respectively. For the years ended December 31, 2014, 2013 and 2012, we accreted approximately \$1.1 million, \$194,000 and \$146,000 respectively, into interest income.

## Organizational and Offering Costs

In accordance with the Investment Advisory Agreement and the Sub-Advisory Agreement, we reimburse the Adviser and Sub-Adviser for any organizational expenses and offering costs that are paid on our behalf, which consist of expenses of our organization, actual legal, accounting, bona fide out-of-pocket itemized and detailed due diligence costs, printing, filing fees, transfer agent costs, postage, escrow fees, data processing fees, advertising and sales literature and other Offering-related costs. Pursuant to the terms of the Investment Advisory Agreement and Sub-Advisory Agreement, the Advisers are responsible for the payment of offering costs to the extent they exceed 1.5% of the aggregate gross proceeds from the Offering.

As of March 31, 2015 and March 31, 2014, the Adviser and Sub-Adviser had incurred approximately \$7.4 million and \$6.8 million, respectively, of offering costs on the Company's behalf. As of December 31, 2014 and December 31, 2013, the Adviser and Sub-Adviser incurred approximately \$6.8 million and \$4.3 million, respectively, of offering costs on the Company's behalf. On May 31, 2012, the Company recorded a due to affiliate liability and capitalized the deferred offering costs as it is expected that the Company will raise sufficient capital that it will be required to reimburse the Advisers for these costs. As of March 31, 2015, the balance of the due to affiliate liability related to organizational and offering costs was\$2.4 million. On a regular basis, management reviews capital raise projections to evaluate the likelihood of the capital raise reaching a level that would require the Company to reimburse the Advisers for the offering costs incurred on the Company's behalf. Based on the \$7.4 million of offering costs incurred by the Advisers throughMarch 31, 2015, the Company would ha

ve to raise approximately \$493.3 million to be obligated to reimburse the Advisers for all of these costs. Commencing with the Company's initial closing, which occurred on September 17, 2012, and continuing with every closing thereafter, 1.5% of the proceeds of such closings will be amortized as a charge to additional paid - in capital and a reduction of deferred offering costs, until such asset is fully amortized. As of March 31, 2015, approximately \$5.9 million had been amortized. From inception through December 31, 2014, approximately \$4.4 million had been amortized. The Company expects to reimburse the Advisers for such costs incurred on its behalf on a monthly basis up to a maximum aggregate amount of 1.5% of the gross offering proceeds. Pursuant to the terms of the Investment Advisory Agreement and Sub-Advisory Agreement, the Adviser and Sub-Adviser will be responsible for the payment of organizational and offering expenses to the extent they exceed 1.5% of gross proceeds from the Offering.

### **Portfolio Investment Composition**

Our Middle Market portfolio investments primarily consist of direct or secondary purchases of interest-bearing debt securities in companies that are generally larger in size than the LMM companies included in our LMM portfolio. While our Middle Market debt investments are generally secured by a first priority lien, 21.9% of the fair value of our Middle Market portfolio is secured by second priority liens as of March 31, 2015.

Our current LMM portfolio consists of debt investments secured by first and second priority liens 62.4% and 2.4% of the total fair value of the LMM portfolio, respectively) on the assets of the portfolio companies and equity investments (35.2% of the total fair value of the LMM portfolio) in privately held LMM companies as ofMarch 31, 2015. The LMM debt investments generally bear interest at fixed rates and generally mature between five and seven years from the original investment date. However, since we purchased some of these investments subsequent to their original investment dates, the maturities range from approximately one to five years. The LMM equity investments represent an equity position or the right to acquire an equity position through warrants.

Our Private Loan portfolio primarily consists of investments in interest-bearing debt securities in companies that are consistent with the size of companies in our LMM portfolio or our Middle Market portfolio . Private Loan investments, often referred to in the debt markets as "club deals," are investments, generally in debt instruments, that we originate on a collaborative basis with other investment funds. Private Loan investments are typically similar in size, structure, terms and conditions to investments we hold in our LMM portfolio and Middle Market portfolio. Our Private Loan portfolio primarily consists of debt investments secured by first and second priority liens \$\circ{0}{6}.7\%\$ and 23.1\% of the total fair value of the Private Loan portfolio) on the assets of the portfolio companies as of March 31, 2015 and typically have a term of between three and seven years from the original investment date.

Our Other Portfolio investments consist of investments which are not consistent with the typical profiles for LMM, Middle Market and Private Loan portfolio investments, including investments which may be managed by third parties. In the Other Portfolio investments, we may incur indirect fees and expenses in connection with investments managed by third parties, such as investments in other investment companies or private funds.

During the three months ended March 31, 2015, we funded investment purchases of approximately \$187.2 million and had 15 investments under contract to purchase as of March 31, 2015, for approximately \$68.9 million, which settled or are scheduled to settle after March 31, 2015. We also received proceeds from sales and repayments of existing portfolio investments of approximately \$24.6 million including \$21.1 million in full prepayment and \$3.5 million in sales. Additionally, we had one investment under contract to sell as of March 31, 2015, for approximately \$1.0 million, which represented the contract sales price. The combined result of which increased our portfolio, on a cost basis, by approximately \$182.2 million, or 37.4%, and the number of portfolio investments by 14, or 12.8%, compared to the portfolio as of December 31, 2014. As of March 31, 2015, the largest investment in an individual portfolio company represented approximately 2.2% of our portfolio's fair value with the remaining investments ranging from 0.002% to 2.2%. The average investment in our portfolio is approximately \$5.4 million or 0.8% of the total portfolio. As a result of the aforementioned transactions, our portfolio has become increasingly diversified across individual portfolio investments, geographic regions, and industries. Further, our total portfolio investment composition (including Other Portfolio investments) is comprised of 76.3% first lien debt securities, 20.5% second lien debt securities, with the remainder in unsecured debt investments and equity investments. First lien debt securities have priority over subordinated or other unsecured debt owed by the issuer with respect to the collateral pledged as security for the loan. Due to the priority of first lien investments, these generally have lower yields than lower priority, less secured investments.

During the three months ended March 31, 2014, we made investment purchases of approximately \$49.4 million and had 32 investments under contract to purchase as of March 31, 2014 for approximately \$49.2 million, which settled after March 31, 2014. We also received proceeds from sales and repayments of existing portfolio investments of approximately \$12.9 million including \$8.0 million in full repayment and \$3.9 million in sales and had two investments under contract to sell as of March 31, 2014 for approximately \$3.0 million represents the contract sales price.

During the year ended December 31, 2014, we funded investment purchases of approximately\$477.5 million and had eleven investments under contract to purchase as of December 31, 2014, for approximately \$50.5 million, which settled or are scheduled to settle after December 31, 2014. We also received proceeds from sales and repayments of existing portfolio investments of approximately \$96.3 million including \$32.9 million in full prepayment and \$58.9 million in sales. Additionally, we had three investments under contract to sell as of December 31, 2014, for approximately \$3.0 million, which represents the contract sales price. The combined result of which increased our portfolio, on a cost basis, by approximately \$421.2 million, or 634.2%, and the number of portfolio investments by 43, or 65%, compared to the portfolio as of December 31, 2013. As of December 31, 2014, the largest investment in an individual portfolio company represented approximately 2.1% of our portfolio's fair value with the remaining investments ranging from 0.01% to 2.0%. The average investment in our portfolio is approximately\$4.3 million or 0.9% of the total portfolio. As a result of the aforementioned transactions our portfolio has become increasingly diversified across individual portfolio investments, geographic regions, and industries. Further, our portfolio investment composition is comprised of 79.1% first lien debt securities, 18.0% second lien debt securities, with the remainder in unsecured debt investments and equity investments. First lien debt securities have priority over subordinated or other unsecured debt owed by the issuer with respect to the collateral pledged as security for the loan. Due to the priority of first lien investments, these generally have lower yields than lower priority, less secured investments.

During the year ended December 31, 2013, we made investment purchases of approximately \$57.9 million and had 9 investments under contract to purchase as of December 31, 2013 for approximately \$8.8 million, which settled after December 31, 2013. We also received proceeds from sales and repayments of existing portfolio investments of approximately \$16.6 million including \$7.1 million in full repayment and \$7.7 million in sales and had no investments under contract to sell as of December 31, 2013.

See "— Portfolio Asset Quality" for further discussion of the investment rating system. The result of the aforementioned transactions further diversified our geographic and industry concentrations and based upon our investment rating system, the weighted average rating of our LMM was approximately 3.0 as of both March 31, 2015 and December 31, 2014. Lastly, the overall weighted average effective yield on our investment portfolio has increased from 8.1% at December 31, 2014 to 8.5% as of March 31, 2015.

As of December 31, 2014 and 2013, the weighted average rating of our LMM was approximately 3.0 and 1.5, respectively. Lastly, the overall weighted average effective yield on our investment portfolio increased from 7.5% at December 31, 2013 to 8.1% as of December 31, 2014. For a discussion of calculation of effective yield, see "Management's Discussion and Analysis of Financial Condition and Results of Operation - Overview."

Summaries of the composition of our total investment portfolio at cost and fair value are shown in the following tables (this information excludes Other Portfolio investments):

		March	n 31, 2015		December 31, 2014						
Cost:	LMM	Private Loan	Middle Market	Total	LMM	Private Loan	Middle Market	Total			
First Lien Secured Debt	63.4%	77.7%	77.6%	76.6%	67.9%	76.2%	80.8%	79.4%			
Second Lien Secured Debt	2.5%	22.1%	21.9%	20.5%	2.9%	23.8%	18.6%	18.1%			
Equity	32.7%	0.2%	%	2.4%	29.0%	-%	-%	2.0%			
Equity warrants	1.4%	%	%	0.1%	0.2%	%	%	%			
Unsecured Debt	_%	-%	0.5%	0.4%	%	_%	0.6%	0.5%			
Total	100.0%	100.0%	100.0%	100.0%	100.0%	100.0%	100.0%	100.0%			

		Maici	1 31, 2013		December 31, 2014				
Fair Value:	LMM	Private Loan	Middle Market	Total	LMM	Private Loan	Middle Market	Total	
First Lien Secured Debt	62.4%	76.7%	77.7%	76.5%	67.9%	74.9%	80.9%	79.4%	
Second Lien Secured Debt	2.4%	23.1%	21.9%	20.5%	2.9%	25.1%	18.5%	18.0%	
Equity	33.8%	0.2%	—%	2.6%	29.0%	—%	<b>—</b> %	2.1%	
Equity warrants	1.4%	-%	-%	0.1%	0.2%	%	—%	-%	
Unsecured Debt	%	-%	0.4%	0.3%	_%	%	0.6%	0.5%	
Total	100.0%	100.0%	100.0%	100.0%	100.0%	100.0%	100.0%	100.0%	

December 31, 2014

March 31, 2015

The following tables show our total investment portfolio composition by geographic region of the Unites States at cost and fair value as a percentage of the total portfolio. The geographic composition is determined by the location of the corporate headquarters of the portfolio company (dollars in thousands) (since the Other Portfolio investment does not represent a single geographic region, this information excludes Other Portfolio investments):

		March 31, 2015							
	_	Investments at Cost		Cost Percentage of Total Portfolio		Investments at Fair Value	Fair Value Percentage of Total Portfolio		
Northeast	\$	\$	164,872	24.7 %	\$	165,580	25.2 %		
Southeast			134,516	20.1 %		134,833	20.5 %		
Southwest			109,301	16.4 %		106,161	16.1 %		
West			132,499	19.8 %		124,672	18.9 %		
Midwest			98,557	14.7 %		99,619	15.1 %		
Non-United States			28,446	4.3 %	\$	27,426	4.2 %		
Total	9	\$	668,191	100.0 %	\$	658,291	100.0%		

			Decembe	er 31,	2014	
	Inve	estments at Cost	Cost Percentage of Total Portfolio		rvestments at Fair Value	Fair Value Percentage of Total Portfolio
Northeast	\$	128,556	26.5 %	\$	127,734	27.0 %
Southwest		116,737	24.0 %		116,803	24.7 %
West		77,402	15.9 %		73,993	15.7 %
Southeast		85,291	17.5 %		77,183	16.3 %
Midwest		57,270	11.8 %		56,970	12.1 %
Non-United States		20,773	4.3 %		19,604	4.2 %
Total	\$	486,029	100.0%	\$	472,287	100.0%

The following tables show our total investment portfolio composition of portfolio investments by industry at cost and fair value (since the Other Portfolio investment does not represent a single industry, this information excludes Other Portfolio investments).

	Cos	Cost Fair Value					
	March 31, 2015	December 31, 2014	March 31, 2015	December 31, 2014			
Media	8.1 %	9.4 %	7.9 %	9.2 %			
IT Services	6.8 %	7.1 %	6.8 %	7.1 %			
Diversified Consumer Services	6.3 %	4.5 %	6.4 %	4.6 %			
Hotels, Restaurants, and Leisure	6.3 %	7.5 %	6.3 %	7.6 %			
Oil, Gas, and Consumable Fuels	6.3 %	5.6 %	5.6 %	4.7 %			
Internet Software and Services	5.1 %	2.9 %	5.2 %	3.0 %			
Health Care Providers and Services	5.1 %	3.7 %	5.1 %	3.8 %			
Food Products	4.1 %	5.1 %	4.2 %	5.1 %			
Pharmaceuticals	3.7 %	2.1 %	3.8 %	2.2 %			
Specialty Retail	3.2 %	2.5 %	3.2 %	2.4 %			
Software	3.0 %	3.7 %	3.0 %	3.8 %			
Construction and Engineering	2.6 %	3.5 %	2.6 %	3.7 %			
Chemicals	2.7 %	3.0 %	2.8 %	3.1 %			
Auto Components	2.7 %	3.8 %	2.8 %	3.9 %			
Leisure Equipment and Products	2.6 %	1.6 %	2.7 %	1.6 %			
Energy Equipment and Services	2.9 %	3.3 %	2.5 %	2.7 %			
Machinery	2.3 %	3.0 %	2.4 %	3.1 %			
Commercial Services and Supplies	2.1 %	2.3 %	2.2 %	2.3 %			
Tobacco	1.9 %	1.7 %	1.9 %	1.8 %			
Electronic Equipment, Instruments & Components	1.8 %	2.6 %	1.9 %	2.7 %			
Diversified Telecommunication Services	1.7 %	1.4 %	1.7 %	1.4 %			
Textiles, Apparel, & Luxury Goods	1.6 %	2.1 %	1.6 %	2.2 %			
Aerospace and Defense	1.5 %	1.4 %	1.5 %	1.4 %			
Diversified Financial Services	1.3 %	—%	1.4 %	—%			
Metals and Mining	1.2 %	1.6 %	1.2 %	1.6 %			
Marine	1.2 %	1.6 %	1.2 %	1.7 %			
Distributors	1.1 %	1.6 %	1.2 %	1.6 %			
Building Products	1.1 %	—%	1.1 %	—%			
Household Products	1.1 %	1.6 %	1.1 %	1.6 %			
Internet and Catalog Retail	1.1 %	1.5 %	1.1 %	1.5 %			
Personal Products	1.1 %	-%	1.1 %	-%			
Health Care Equipment and Supplies	1.0 %	1.4 %	1.0 %	1.4 %			
Insurance	1.0 %	1.3 %	1.0 %	1.4 %			
Automobiles	0.9 %	1.2 %	0.9 %	1.3 %			
Professional Services	0.9 %	1.2 %	0.8 %	1.2 %			
Healthcare Technology	0.7 %	1.0 %	0.8 %	1.0 %			
Air Freight & Logistics	0.5 %	0.6 %	0.6 %	0.7 %			
Containers and Packaging	0.3 %	0.5 %	0.3 %	0.5 %			
Consumer Finance	0.5 %	0.5 %	0.5 %	0.5 %			
Life Sciences Tools and Services	0.2 %	0.3 %	0.2 %	0.3 %			
Electric Utilities	0.2 %	0.3 %	0.2 %	0.3 %			
Airlines	0.2 %	—%	0.2 %	_%			
Total	100.0 %	100.0 %	100.0 %	100.0 %			

Our portfolio investments carry a number of risks including (1) investing in companies which may have limited operating histories and financial resources; (2) holding investments that generally are not publicly traded and which may be subject to legal and other restrictions on resale; and (3) other risks common to investing in below investment grade debt in LMM and Middle Market companies.

### Portfolio Asset Quality

As of March 31, 2015, we owned a diversified portfolio of 123 investments in 106 companies representing a wide range of industries. We believe that this diversity adds to the structural protection of the portfolio, revenue sources, income, cash flows and dividends. The portfolio included the following:

- 84 debt investments in 81 Middle Market portfolio companies with an aggregate fair value of approximately \$550.5 million and a cost basis of approximately \$559.4 million. The Middle Market portfolio had a weighted average annual effective yield of approximately 8.4% and 77.7% of the investments were secured by first priority liens. Further, 86.0% of the Middle Market investments contain variable rates, though a majority of the investments with variable rates are subject to contractual minimum base interest rates between 100 and 150 basis points.
- 14 debt investments in 12 Private Loan portfolio companies with an aggregate fair value of approximately \$58.6 million and a cost basis of approximately \$60.5 million. The Private Loan portfolio had a weighted average annual effective yield of approximately \$9.9%, which is calculated assuming the investments on non-accrual status are non-yielding, and 76.7% of the Private Loan investments were secured by first priority liens. Further, 64.8% of the Private Loan investments contain variable rates, though a majority of the investments with variable rates are subject to contractual minimum base interest rates between 100 and 150 basis points.
- 12 debt investments in 12 LMM portfolio companies with an aggregate fair value of approximately \$31.8 million and a cost basis of approximately \$31.7 million. The LMM debt investments had a weighted average annual effective yield of approximately 11.9% and 96.2% of the debt investments were secured by first priority liens. Further, 70.0% of the LMM debt investments are fixed rate investments with fixed interest rates between 9.0% and 12.0%. Two LMM debt investments, representing approximately 30.0% of the LMM debt investments, have variable interest rates, subject to a contractual minimum base interest rate of 100 basis points.
- 10 equity investments and three equity warrant investments in 9 LMM portfolio companies, one Private Loan portfolio company and one Other Portfolio company with an aggregate fair value of approximately \$18.9 million and a cost basis of approximately \$18.1 million.

Overall, our investment portfolio had a weighted average effective yield of approximately 8.5%, and 76.3% of our total portfolio's investment composition (including our Other Portfolio investments) was secured by first-priority liens.

As of March 31, 2015, we had two investments in one portfolio company, Clarius BIGS, LLC, that were in default for failure to pay the combined outstanding principal balance of \$4.4 million due upon the maturity of the loan. Our Advisers are currently working with the borrower to maximize recovery of the amounts borrowed. As of March 31, 2015, these two investments on non-accrual status comprised approximately 0.3% of the total Investment Portfolio at fair value and 0.6% of the total Investment Portfolio at cost. As of December 31, 2014, none of our investments were in default, but these two investments were on non-accrual status. For those investments in which S&P credit ratings are available, approximately 54.1% of the portfolio, the portfolio had a weighted average effective credit rating of B.

We utilize a rating system developed by our Sub-Adviser to rate the performance of each LMM portfolio company. The investment rating system takes into consideration various factors, including each investment's expected level of returns, collectability, comparisons to competitors and other industry participants, and the portfolio company's future outlook.

- Investment Rating 1 represents a LMM portfolio company that is performing in a manner which significantly exceeds
  expectations.
- Investment Rating 2 represents a LMM portfolio company that, in general, is performing above expectations.
- Investment Rating 3 represents a LMM portfolio company that is generally performing in accordance with expectations. All new LMM portfolio investments receive an initial Investment Rating 3.
- Investment Rating 4 represents a LMM portfolio company that is underperforming expectations, requiring increased monitoring and scrutiny by
- Investment Rating 5 represents a LMM portfolio company that is significantly underperforming, requiring heightened levels of monitoring and scrutiny by us and involves the recognition of significant unrealized depreciation on such investment.

The following table shows the distribution of our LMM portfolio investments on the 1 to 5 investment rating scale at fair value as of March 31, 2015 and December 31, 2014 (dollars in thousands):

		March 3	31, 2015	Decemb	er 31, 2014
Investment Rating	Investments at Fair Percentage of Total LMM Portfolio		Investments at Fair Value	Percentage of Total LMM Portfolio	
1	\$	_	-%	\$	-%
2		4,782	9.7%	750	2.2 %
3		41,816	85.2 %	31,996	95.2 %
4		2,502	5.1 %	870	3 %
5					%
Totals	\$	49,100	100.0 %	\$ 33,616	100.0 %

Based upon the investment rating system, the weighted average rating of our LMM portfolio at fair value was approximatel §3.0 as of both March 31, 2015 and December 31, 2014

#### DISCUSSION AND ANALYSIS OF RESULTS OF OPERATIONS

## RESULTS COMPARISONS FOR THE THREE MONTHS ENDED MARCH 31, 2015 AND MARCH 31, 2014

## Total Investment Income, Operating Expenses, Net Assets

For the three months ended March 31, 2015 and 2014, our total investment income was approximately\$11.8 million and \$1.7 million, respectively, consisting predominately of interest income. As of March 31, 2015 the portfolio had a weighted average annual effective yield on investments of approximately8.5% compared to 7.3% as of March 31, 2014, and our average investment portfolio for thethree months ended March 31, 2015 was \$566.9 million compared to \$104.1 million for the three months ended March 31, 2014. Additionally, during the three months ended March 31, 2015 and 2014, we accreted approximately\$489,000 and \$215,000, respectively, of unearned income into interest income. The increase in interest income is primarily due to the growth in our total portfolio resulting from the investment of additional equity capital raised and borrowings under our Credit Facilities. We expect further increases in investment income in future periods due to (i) a growing base of portfolio company investments, and (ii) investments being held for the entire period relative to incremental net investment activity during each quarter.

For the three months ended March 31, 2015, expenses, net of base management fee, incentive fee and administrative services expenses waivers and expense support payment, were approximately \$5.5 million as compared to expenses of approximately \$837,000 for the three months ended March 31, 2014. The increase in expenses is primarily due to increases in management and incentive fees (net of fee waivers) of \$2.7 million, interest expense of \$1.8 million, and other general and administrative expense of \$154,000. Interest expense increased due to an increase in the average borrowings during the period. Average borrowings were \$223.4 million for the three months ended March 31, 2015 compared to \$20.8 million for the three months ended March 31, 2014. Additionally, interest expense was higher for the three months ended March 31, 2015, due to the increase in amortization of deferred financing costs as a result of costs paid in connection with the Credit Facilities. As of March 31, 2015 and March 31, 2014, the annualized interest rate on borrowings was approximately 3%. Other general and administrative expenses increased due to additional banking costs, trade costs and other costs associated with the increase in the overall portfolio size.

Beginning January 1, 2014, our Sub-Adviser no longer waived its fees, except the subordinated incentive fee on income for the period October 1, 2014 to December 31, 2014 totaling approximately \$226,000 and for the period January 1, 2015 to March 31, 2015 totaling approximately \$179,000, which our Sub-Adviser has agreed to waive. Our Adviser waived its fees in 2014 in an amount necessary for distributions declared to not represent a return of capital for federal tax purposes. During the three months ended March 31, 2014, our Adviser's management fees were waived, and no incentive fees were accrued or waived during the period. For thethree months ended March 31, 2015, the base management and incentive fees, net of fee waivers, were approximately \$3.0 million compared to a net fee of \$303,000 for the three months ended March 31, 2014.

For the three months ended March 31, 2015, the net increase in net assets resulting from operations (gross of stockholder distributions declared) was approximately\$10.2 million. The increase was attributable to net investment income of approximately\$6.3 million, realized gains of approximately\$20,000, and unrealized appreciation on investments of approximately \$3.8 million.

For the three months ended March 31, 2014, the net increase in net assets was approximately \$1.1 million. The increase was primarily attributable to net investment income of approximately \$824,000, realized gains of approximately \$69,000 and unrealized appreciation on investments of approximately \$228,000.

## RESULTS COMPARISONS FOR THE YEARS ENDED DECEMBER 31, 2014 AND 2013

## Total Investment Income, Operating Expenses, Net Assets

For the years ended December 31, 2014 and 2013, our total investment income was approximately\$19.2 million and \$2.8 million, respectively, consisting predominately of interest income. As of December 31, 2014 the portfolio had a weighted average annual effective yield on investments of approximately8.1% compared to 7.5% as of December 31, 2013, and our average investment portfolio for theyear ended December 31, 2014 was \$258.9 million compared to \$33.7 million for the year ended December 31, 2013. Additionally, during the years ended December 31, 2014 and 2013, we accreted approximately\$1.1 million and \$194,000, respectively, of unearned income into interest income. The increase in interest income was primarily due to the growth in our total portfolio resulting from the investment of additional equity capital raised and borrowings under our Credit Facilities. We believe further increases in investment income in future periods may arise due to (i) a growing base of portfolio company investments, and (ii) investments being held for the entire period relative to incremental net investment activity during each quarter. The increase in yield is largely due to the additional investments in LMM and Private Loan companies during the year, which are higher yielding than the Middle Market investments.

For the year ended December 31, 2014, expenses, net of base management fee, incentive fee and administrative services expenses waivers and expense support payment, were approximately \$8.0 million as compared to expenses of approximately \$1.1 million for the year ended December 31, 2013. The increase in expenses is primarily due to an increase in management fees (net of fee waivers) of \$3.8 million, interest expense of \$2.9 million, professional fees expense of \$117,000, other general and administrative expense of \$355,000. Interest expense increased due to an increase in the average borrowings during the period. Average borrowings were\$89.8 million for the year ended December 31, 2014 compared to \$9.7 million for the year ended December 31, 2013. Additionally, interest expense was higher for the year ended December 31, 2014, due to the increase in amortization of deferred financing costs as a result of costs paid in connection with the Credit Facilities. As of December 31, 2014 and December 31, 2013, the annualized interest rate on borrowings was approximately 3%. Professional fees increased due to additional legal costs related to the share repurchase program and our application for exemptive relief. Other general and administrative expenses increased due to additional banking costs, trade costs and other costs associated with the increase in the overall portfolio size. During the year, we entered into an expense support and conditional reimbursement agreement with our Adviser, in which the Adviser agreed to pay us an amount necessary to achieve a reasonable level of expenses in relation to investment income. Pursuant to this agreement, the Adviser made a payment to us during year ended December 31, 2014 for \$328,000, reducing our expenses, compared to an expense support payment of \$153,000 made to us during the year ended December 31, 2013.

During the year ended December 31, 2013, all management and incentive fees were waived. Beginning January 1, 2014, our Sub-Adviser no longer waived its fees, except the subordinated incentive fee on income for the period October 1, 2014 to December 31, 2104, totaling approximately \$226,000, which the Sub-Adviser has agreed to waive. The Adviser waived its fees in 2014 in an amount necessary for distributions declared to not represent a return of capital for federal tax purposes. For the year ended December 31, 2014, the base management and incentive fees, net of fee waivers, were approximately \$3.8 million compared to a net fee of zero for the year ended December 31, 2013.

For the year ended December 31, 2014, the net decrease in net assets resulting from operations (gross of stockholder distributions declared) was approximately\$3.0 million. The decrease was attributable to net investment income of approximately \$11.2 million, realized gains of approximately\$20,000, and offset unrealized depreciation on investments of approximately \$14.2 million. The unrealized depreciation on investments in our portfolio was primarily driven by the decline in the fair value of two investments, in one portfolio company, which went into default after December 31, 2014, and the recent impact of broad price declines in the high yield bond and leveraged loan markets and the effect of declining oil prices on our investments in companies in the oil and gas sector. While these macroeconomic events have impacted our investment valuations, management believes that these valuation declines are generally not indicative of a decline in credit quality.

For the year ended December 31, 2013, the net increase in net assets was approximately \$2.2 million. The increase was primarily attributable to net investment income of approximately \$1.7 million, realized gains of approximately \$27,000 and unrealized appreciation on investments of approximately \$421,000.

RESULTS COMPARISONS FOR THE YEARS ENDED DECEMBER 31, 2013 AND 2012

## Total Investment Income, Operating Expenses, Net Assets

For the years ended December 31, 2013 and 2012, our total investment income was approximately \$2.8 million and \$1.9 million, respectively, consisting predominately of interest income. As of December 31, 2013, the portfolio had a weighted average annual effective yield on investments of approximately 7.5% compared to 9.9% as of December 31, 2012, and our average investment portfolio for theyear ended December 31, 2013 was \$33.7 million compared to \$16.4 million for the year ended December 31, 2012. The increase in interest income is primarily due to the growth in our total portfolio resulting from the investment of additional equity capital raised and borrowings under our Capital One Credit Facility offset by the decline in the effective yield on investments. The decline in yield is largely due to the repayment of four LMM investments in 2013, which are higher yielding than the Middle Market investments. The decline in yield is also attributable to an overall lower interest rate environment. Additionally, during the year ended December 31, 2013, we recognized \$80,000 of PIK interest income compared to \$25,000 for the same period in 2012. This increase is largely due to an investment which had a technical default during the period, resulting in additional PIK interest being earned. This investment was sold in the fourth quarter of 2013.

For the year ended December 31, 2013, expenses, net of base management fee, incentive fee and administrative services expenses waivers and expense support payment, were approximately \$1.1 million as compared to expenses of approximately \$739,000 for the year ended December 31, 2012. The increase in expenses is primarily due to an increase in interest expense of \$103,000, professional fees expense of \$160,000, other general and administrative expense of \$126,000. Interest expense increased due to an increase in the average borrowings during the period. Average borrowings were \$9.7 million for the year ended December 31, 2013 compared to \$7.2 million for the year ended December 31, 2012. As of December 31, 2013 and December 31, 2012, the interest rate on borrowings was approximately 3%. The average borrowing rate for the year ended December 31, 2012 was LIBOR plus 2.85% compared to the borrowing rate in effect for the year endedDecember 31, 2013 of LIBOR plus 2.75%. Professional fees increased due to additional legal costs related to the share repurchase program and the application for exemptive relief. Other general and administrative expenses increased due to additional banking costs, trade costs and other costs associated with the increase in the overall portfolio size. During the year ended December 31, 2013, we entered into an expense support and conditional reimbursement agreement with our Adviser, in which the Adviser agreed to pay us an amount necessary to achieve a reasonable level of expenses in relation to investment income. Pursuant to this agreement, the Adviser made a payment to us for \$153,000, reducing our expenses. The Adviser did not make an expense support payment in 2012.

For the year ended December 31, 2013, the net increase in net assets resulting from operations (gross of stockholder distributions declared) was approximately\$2.2 million. The increase was attributable to net investment income of approximately\$1.7 million, realized gains of approximately\$27,000, and unrealized appreciation on investments of approximately\$421,000.

For the year ended December 31, 2012, the net increase in net assets was approximately \$1.2 million. The increase was primarily attributable to net investment income of approximately \$1.1 million, realized gains of approximately \$14,000 and unrealized appreciation on investments of approximately \$87,000.

## RESULTS COMPARISONS FOR THE THREE MONTHS ENDED MARCH 31, 2015 AND MARCH 31, 2014

#### Liquidity and Capital Resources

Cash Flows

For the three months ended March 31, 2015, we experienced a net increase in cash and cash equivalents of approximately \$4.0 million. During that period, approximately \$157.7 million of cash was used in our operating activities, which primarily consisted of the purchase of new portfolio investments of \$187.2 million, offset by a net increase in net assets resulting from operations of approximately \$10.2 million and principal repayments from and sales of investments in portfolio companies of \$24.6 million. During the three months ended March 31, 2015, approximately \$161.7 million was generated from financing activities, which principally consisted of a net \$81.1 million increase in borrowings under the Credit Facilities, and \$84.4 million in net O ffering proceeds received, offset by \$2.8 million in cash distributions paid to stockholders and \$752,000 paid for financing costs related to our Credit Facilities during the three months ended March 31, 2015.

For the three months ended March 31, 2014, we experienced a net increase in cash and cash equivalents of approximately \$11.2 million. During that period, approximately \$35.5 million of cash was used in our operating activities, which primarily consisted of the purchase of new portfolio debt investments of \$49.4 million, offset by a net increase in net assets resulting from the operations of approximately \$1.1 million and principal repayments from and sales of investments in portfolio companies of \$12.9 million. During the three months ended March 31, 2014, approximately \$46.6 million was generated from financing activities, which principally

consisted of a net \$13.5 million increase in borrowings under the Capital One Credit Facility and \$34.3 million in net O ffering proceeds received, offset by \$631,000 in cash distributions paid to stockholders and \$520,000 paid for fees related to our Capital One Credit Facility amendment entered into during the quarter.

## Initial Offering

During the three months ended March 31, 2015, we raised proceeds of \$98.9 million from the Initial Offering, including proceeds from the distribution reinvestment plan, and made payments of \$8.7 million for selling commissions and Dealer Manager fees. We also incurred an obligation for \$1.5 million of offering costs related to the Initial Offering.

During the three months ended March 31, 2014, we raised proceeds of \$39.3 million from the Initial Offering, including proceeds from the distribution reinvestment plan, and made payments of \$3.4 million for selling commissions and Dealer Manager fees. We also incurred an obligation for \$590,000 of offering costs related to the Initial Offering.

## RESULTS COMPARISONS FOR THE YEARS ENDED DECEMBER 31, 2014, 2013 AND 2012

## Liquidity and Capital Resources

## Cash Flows

For the year ended December 31, 2014, we experienced a net increase in cash and cash equivalents of approximately \$13.5 million. During that period, approximately \$36.3 million of cash was used in our operating activities, which principally consisted of a netdecrease in net assets resulting from operations of approximately \$3.0 million and the repayment of portfolio debt investments of \$96.3 million, offset by the purchase of new portfolio debt investments of \$477.5 million. During the year ended December 31, 2014, approximately \$378.8 million was generated from financing activities, which principally consisted of a net\$168.9 million increase in borrowings under the Credit Facilities, and \$217.9 million in net Offering proceeds received, offset by \$5.1 million in cash distributions paid to stockholders and \$2.7 million paid for financing costs related to the Credit Facilities during the year ended December 31, 2014.

For the year ended December 31, 2013, we experienced a net increase in cash and cash equivalents of approximately \$4.5 million. During that period, approximately \$36.5 million of cash was used in our operating activities, which principally consisted of a netincrease in net assets resulting from operations of approximately \$2.2 million and the repayment of portfolio debt investments of \$16.6 million, offset by the purchase of new portfolio debt investments of \$57.9 million. During the year ended December 31, 2013, approximately \$41.0 million was generated from financing activities, which principally consisted of a net\$7.0 million increase in borrowings under the Capital One Credit Facility and \$35.3 million in net offering proceeds received, offset by and \$1.2 million in cash distributions paid to stockholders.

For the year ended December 31, 2012, we experienced a net increase in cash and cash equivalents of approximately \$890,000. During that period, approximately \$1.3 million of cash was generated from our operating activities, which principally consisted of a netincrease in net assets resulting from operations of approximately \$1.2 million and the repayment of portfolio debt investments of \$9.7 million, offset by the purchase of new portfolio debt investments of \$9.1 million. During the year ended December 31, 2012, approximately \$384,000 was used in financing activities, which principally consisted of a net\$500,000 decrease in borrowings, \$1.3 million in net offering proceeds received, and \$1.0 million in cash distributions paid to stockholders.

## Initial Offering

During the year ended December 31, 2014, we raised proceeds of \$253.1 million from the Initial Offering, including proceeds from the distribution reinvestment plan, and made payments of \$23.0 million for selling commissions and Dealer Manager fees. We also incurred an obligation for \$3.8 million of offering costs related to the Initial Offering.

During the year ended December 31, 2013, we raised proceeds of \$40.7 million from the Initial Offering, including proceeds from the distribution reinvestment plan, and made payments of \$3.7 million for selling commissions and Dealer Manager fees. We also incurred an obligation for \$610,000 of offering costs related to the Initial Offering.

During the year ended December 31, 2012, we raised proceeds of \$1.4 million from the Initial Offering, including proceeds from the distribution reinvestment plan, and made payments of \$109,000 for selling commissions and Dealer Manager fees. We also incurred an obligation for \$21,000 of offering costs related to the Initial Offering.

## Distributions

The following table reflects the cash distributions per share that we have declared on our common stock during theix months ended June 30, 2015 (in thousands except per share amounts).

	 Distributions		
For the Period Ended	Per Share		Amount
Three months ended June 30, 2015	\$ 0.18	\$	7,634
Three months ended March 31, 2015	\$ 0.17	\$	6,260

The following table reflects the cash distributions per share that the Company has declared on its common stock during theyear ended December 31, 2014 (in thousands except per share amounts).

		Distributions		
For the Period Ended	I	er Share		Amount
Three months ended December 31, 2014	\$	0.18	\$	4,658
Three months ended September 30, 2014	\$	0.17	\$	3,234
Three months ended June 30, 2014	\$	0.18	\$	2,049
Three months ended March 31, 2014	\$	0.17	\$	1,276

The following table reflects the cash distributions per share that the Company has declared on its common stock during theyear ended December 31, 2013 (in thousands except per share amounts).

	 Distributions			
For the Period Ended	 Per Share		Amount	
Three months ended December 31, 2013	\$ 0.18	\$	743	
Three months ended September 30, 2013	\$ 0.17	\$	513	
Three months ended June 30, 2013	\$ 0.18	\$	356	
Three months ended March 31, 2013	\$ 0.17	\$	243	

The following table reflects the cash distributions per share that the Company has declared on its common stock during theyear ended December 31, 2012 (in thousands except per share amounts).

	Distributions					
For the Period Ended	Per Share		Amount			
Three months ended December 31, 2012	\$ 0.17	\$	217			
Three months ended September 30, 2012	\$ 0.18	\$	199			
One month ended June 30, 2012	\$ 0.06	\$	65			
Five months ended May 31, 2012	\$ 0.53	\$	600			

On June 25, 2015, with the authorization of our board of directors, we declared distributions to our stockholders for the period offuly 1, 2015 through September 30, 2015. These distributions have been, or will be, calculated based on stockholders of record each day from July 1, 2015 through September 30, 2015 in an amount equal to \$0.00191781 per share, per day. Distributions are paid on the first business day following the completion of each month to which they relate.

The following table reflects the stock dividend per share that we declared on our common stock through December 31, 2012:

Date Declared	Decord Date	Dividend Date	Dividend	Shares
Date Declared	Record Date	Dividend Date	Percentage	Issued
September 13, 2012	September 13, 2012	September 14, 2012	2.25%	25,274

The purpose of this stock dividend was for the Company to maintain aNAV per share that was below the then-current offering price, after deducting selling commissions and Dealer Manager fees, as required by the 1940 Act, subject to certain limited exceptions. Our board of directors determined that our portfolio performance sufficiently warranted taking this action.

The stock dividend increased the number of shares of common stock outstanding, thereby reducing out NAV per share. However, because the stock dividend was payable to all stockholders as of the applicable record date in proportion to their holdings as of such date, the reduction in NAV per share as a result of the stock dividend was offset exactly by the increase in the number of shares of common stock owned by each stockholder. Also, as the stock dividend did not change any stockholder's proportionate interest in us, it did not represent a taxable dividend. Lastly, as the overall value to the stockholders was not reduced as a result of the stock dividend, our board of directors determined that the stock dividend would not be dilutive to stockholders as of the applicable record date. Specific tax characteristics of all distributions are reported to stockholders annually on Form 1099-DIV.

We have adopted an "opt in" distribution reinvestment plan for our stockholders. As a result, if we make a distribution, our stockholders will receive distributions in cash unless they specifically "opt in" to the distribution reinvestment plan so as to have their cash distributions reinvested in additional shares of our common stock.

We may fund our cash distributions from any sources of funds available, including proceeds of the Offering, borrowings, net investment income from operations, capital gains proceeds from the sale of assets, non-capital gains proceeds from the sale of assets, dividends or other distributions paid to it on account of preferred and common equity investments in portfolio companies and fee waivers from our Advisers. We have not established any limit on the extent to which we may use borrowings or proceeds from the Offering to fund distributions. Our distributions may exceed our earnings, especially during the period before we have substantially invested the proceeds from the Offering. As a result, a portion of the distributions we make may represent a return of capital for U.S. federal income tax purposes.

The timing and amount of any future distributions to stockholders are subject to applicable legal restrictions and the sole discretion of our board of directors.

In order to satisfy the Code requirements applicable to a RIC, we must distribute to our stockholders substantially all of our taxable income on an annual basis H owever, we may elect to spill over certain excess undistributed taxable income from one tax year into the next tax year, which would require us to pay a 4% non-deductible excise tax on such excess undistributed taxable income. In 2012, we estimated approximately \$117,000, or \$0.09 per share, of our taxable income for 2012 which was distributed in 2013 prior to the filing of our U.S. federal income tax return for the 2012 taxable year. This was subject to the 4% nondeductible excise tax. In 2013, we estimated that approximately \$7,000, or \$0.001 per share, of our taxable income for 2013 was distributed in 2014, prior to the filing of our U.S. federal income tax return for our 2013 taxable year. None of this was subject to the 4% nondeductible excise tax as the Company distributed enough to eliminate an excise tax liability. In 2014, we estimated that approximately \$59,000, or \$0.0019 per share, of our taxable income for 2014 will be distributed in 2015, prior to the filing of our U.S. federal income tax return for our 2014 taxable year. We anticipate none of this will be subject to the 4% nondeductible excise tax. In order to avoid excise tax, we need to distribute, during each calendar year an amount at least equal to the sum of (1) 98.0% of our net ordinary income for the calendar year, (2) 98.2% of our capital gain in excess of capital loss for the calendar year and (3) any net ordinary income and net capital gain for the preceding year that was not distributed during such year and on which we paid no U.S. federal income tax.

## Capital Resources

As of December 31, 2014, we had approximately \$19.9 million in cash and cash equivalents and our NAV totaled approximately \$260.1 million equating to approximately \$8.40 per share. The change from the December 31, 2013 NAV per share of \$8.91 was largely due to the unrealized depreciation on investments in the portfolio. The unrealized depreciation on investments in our portfolio was primarily driven by the decline in the fair value of two investments in one portfolio company, which went into default after December 31, 2014, and the recent impact of broad price declines in the high yield bond and leveraged loan markets and the effect of declining oil prices on our investments in the oil and gas sector. While these macroeconomic events have impacted our investment valuations, management believes that these valuation declines are generally not indicative of a decline in credit quality.

On March 11, 2014, we entered into the Capital One Credit Facility, a \$70 million senior secured revolving credit facility with Capital One, as the administrative agent, and with the Lenders. The Capital One Credit Facility has subsequently been amended on multiple occasions, most recently on May 29, 2015, increasing the revolver commitments to \$125 million. The Capital One Credit Facility has an accordion provision allowing the borrowing capacity to increase up to \$150 million. Borrowings under the Capital One Credit Facility bear interest, subject to the Company's election, on a per annum basis equal to (i) the adjusted LIBOR rate plus 2.75% or (ii) the base rate plus 1.75%. The base rate is defined as the higher of (a) the prime rate or (b) the Federal Funds Rate (as defined in the credit agreement) plus 0.5%. The adjusted LIBOR rate is defined in the credit agreement for the Capital One Credit Facility as the LIBOR rate plus such amount as adjusted for statutory reserve requirements for Eurocurrency liabilities. We pay unused commitment fees of 0.25% per annum on the unused revolver comm

itments if more than 50% of the revolver commitments are being used and a commitment fee of 0.375% per annum on the unused revolver commitments if less than 50% of the revolver commitments are being used.

The Capital One Credit Facility, as amended, permits the creation of certain "Structured Subsidiaries," which are not guarantors under the Capital One Credit Facility and which are permitted to incur debt outside of the Capital One Credit Facility, subject to certain conditions. Borrowings under the Capital One Credit Facility are secured by all of our assets, except the assets of Structured Subsidiaries, as well as all of the assets of, and a pledge of equity ownership interests in, any of our future subsidiaries, which would be joined as guarantors. The credit agreement for the Capital One Credit Facility contains affirmative and negative covenants usual and customary for credit facilities of this nature, including maintaining a certain interest coverage ratio and asset coverage ratio, maintaining a minimum consolidated tangible net worth, excluding the Structured Subsidiaries, limitations regarding industry concentration and anti-hoarding provisions to protect the collateral under the Capital One Credit Facility. Further, the credit agreement contains usual and customary default provisions including: (i) a default in the payment of interest and principal; (ii) insolvency or bankruptcy; (iii) a material adverse change in our business; or (iv) breach of any covenant, representation or warranty in the loan agreement or other credit documents and failure to cure such breach within defined periods. Additionally, the Capital One Credit Facility requires us to obtain written approval from the administrative agent prior to entering into any material amendment, waiver or other modification of any provision of the Investment Advisory Agreement. As of March 31, 2015 and December 31, 2014, we were not aware of any instances of noncompliance with covenants related to the Capital One Credit Facility. The maturity date of the Capital One Credit Facility is March 11, 2017, and the Company has two, one-year extension options subject to approval of the Lenders.

On June 2, 2014, our wholly owned Structured Subsidiary, HMS Funding, entered into the Deutsche Bank Credit Facility, a credit agreement among HMS Funding, as borrower, the Company, as equityholder and as servicer, Deutsche Bank, as administrative agent, the HMS Funding Lenders, and the Collateral Agent. The Deutsche Bank Credit Facility provided for an initial borrowing capacity of \$50 million, subject to certain limitations, including limitations with respect to HMS Funding's investments, as more fully described in the Deutsche Bank Credit Facility. The Deutsche Bank Credit Facility has subsequently been amended on multiple occasions, most recently on June 17, 2015, increasing the revolver commitments to \$335 million. We contribute certain assets to HMS Funding from time to time, as permitted under our Capital One Credit Facility, as collateral to secure the Deutsche Bank Credit Facility. The Deutsche Bank Credit Facility matures on June 16, 2020, at which point all outstanding advances are due.

Under the Deutsche Bank Credit Facility, as amended, interest is calculated as the sum of the one-month LIBOR plus the applicable margin of 2.50%. The Deutsche Bank Credit Facility provides for a revolving period until December 16, 2017, unless otherwise extended with the consent of the HMS Funding Lenders. The amortization period begins the day after the last day of the revolving period and ends on the maturity date. During the amortization period, HMS Funding cannot borrow any remaining unfunded commitment, the applicable margin will increase by 0.25%, and a portion of interest income and all principal collections are applied to the outstanding loan balance. During the revolving period, HMS Funding will pay a utilization fee equal to 2.50% of the undrawn amount of the required utilization, which is 75% of the loan commitment. Additionally, HMS Funding will incur an undrawn fee equal to 0.40% of the difference between the aggregate commitments and the outstanding advances under the facility, provided that the undrawn fee relating to any utilization shortfall shall not be payable to the extent that the utilization fee relating to such utilization shortfall is incurred.

HMS Funding's obligations under the Deutsche Bank Credit Facility are secured by a first priority security interest in its assets, including all of the present and future property and assets of HMS Funding. The Deutsche Bank Credit Facility contains affirmative and negative covenants usual and customary for credit facilities of this nature, including maintaining a positive tangible net worth, limitations on industry concentration and complying with all applicable laws. The Deutsche Bank Credit Facility contains usual and customary default provisions including: (i) a default in the payment of interest and principal; (ii) insolvency or bankruptcy of the Company; (iii) the occurrence of a change of control; or (iv) any uncured breach of a covenant, representation or warranty in the Deutsche Bank Credit Facility. As of March 31, 2015 and December 31, 2014, we are not aware of any instances of noncompliance with covenants related to the Deutsche Bank Credit Facility.

As of March 31, 2015, we had \$105.0 million outstanding and zero available under our Capital One Credit Facility, and approximately \$159.0 million outstanding and \$41.0 million available under the Deutsche Bank Credit Facility, both of which we estimated approximated fair value and subject to certain limitations and the asset coverage restrictions under the 1940 act. As of December 31, 2014, we had approximately \$87.9 million outstanding and \$17.1 million available under our Capital One Credit Facility, and approximately \$95.0 million outstanding and \$30.0 million available under the Deutsche Bank Credit Facility, both of which we estimated approximated fair value and subject to certain limitations and the asset coverage restrictions under the 1940 act.

As of July 15, 2015, we had approximately \$115.0 million outstanding and \$10.0 million available under our Capital One Credit Facility and \$208.0 million outstanding and \$127.0 million available under the Deutsche Bank Credit Facility, subject to the asset coverage restrictions under the 1940 Act, as discussed below.

During the three months ended March 31, 2015, we raised proceeds of \$98.9 million from the Initial Offering, including proceeds from the distribution reinvestment plan, and made payments of \$8.7 million for selling commissions and Dealer Manager fees. We also incurred an obligation of \$1.5 million of offering costs related to the Initial Offering. During the year ended December 31, 2014, we raised proceeds of approximately \$253.1 million from the Initial Offering, including proceeds from the distribution reinvestment plan, and made payments of \$23.0 million for selling commissions and Dealer Manager fees. We also incurred an obligation of \$3.8 million of offering costs related to the Initial Offering.

We anticipate that we will continue to fund our investment activities through existing cash, capital raised from our Offering, and borrowings on our Credit Facilities. Our primary uses of funds in both the short-term and long-term will be investments in portfolio companies, operating expenses and cash distributions to holders of our common stock.

As a BDC, we generally are required to meet a coverage ratio of total assets to total senior securities, which include borrowings and any preferred stock we may issue in the future, of at least 200%. As of March 31, 2015, our asset coverage ratio under BDC regulations was 222% when including unfunded commitments as a senior security. This requirement limits the amount that we may borrow. As of March 31, 2015, considering these limitations, we had the ability to draw upon the entire \$41.0 million of remaining capacity in our Credit Facilities.

As of December 31, 2014 and December 31, 2013, our asset coverage ratio under BDC regulations was 242% and 443% respectively. This requirement limits the amount that we may borrow. As of December 31, 2014, due to these limitations, we had capacity under our Credit Facilities to borrow up to \$47.1 million.

Although we have been able to secure access to potential additional liquidity, through proceeds from the Offering and also by entering into the Credit Facilities, there is no assurance that equity or debt capital will be available to us in the future on favorable terms, or at all.

## **Related-Party Transactions and Agreements**

We have entered into agreements with the Adviser, the Sub-Adviser and our Dealer Manager, whereby we pay certain fees and reimbursements to these entities. These include payments to our Dealer Manager for selling commissions and the Dealer Manager fee and payments to our Adviser for reimbursement of offering costs. In addition, we make payments for certain services that include the identification, execution, and management of our investments and also the management of our day-to-day operations provided to us by our Adviser and Sub-Adviser, pursuant to various agreements that we have entered into. See "Certain Relationships and Related Party Transactions".

### **Contractual Obligations**

As of March 31, 2015, we had \$264.0 million in borrowings outstanding under our Credit Facilities. Unless extended, our Capital One Credit Facility will expire March 11, 2017, and the Deutsche Bank Credit Facility will mature on June 16, 2020. Our Capital One Credit Facility has two, one-year extension options, with Lender approval that, if approved and exercised, would permit us to extend the maturity to March 11, 2019. See "Senior Securities" for a description of our Credit Facilities.

A summary of our significant contractual payment obligations for the repayment of outstanding borrowings atMarch 31, 2015 is as follows:

	Payments Due By Period (dollars in thousands)								
	 Total	Less than 1 year 1-3 ye		1-3 years 3-5 years		After 5 years			
Capital One Credit Facility (1)	\$ 105,000	\$		\$	105,000	\$	_	\$	_
Deutsche Bank Credit Facility (2)	\$ 159,000	\$	_	\$	_	\$	159,000	\$	_

- (1) At March 31, 2015, we had drawn the full capacity of our Capital One Credit Facility.
- (2) At March 31, 2015, \$41.0 million remained available under our Deutsche Bank Credit Facility, subject to the asset coverage ratio restrictions imposed by the 1940 Act, as discussed above.

As of December 31, 2014, we had \$182.9 million in borrowings outstanding under the Credit Facilities. See "Senior Securities" for a description of the Credit Facilities.

A summary of our significant contractual payment obligations for the repayment of outstanding borrowings atDecember 31, 2014 is as follows:

	Tayments Due by Teriou (donars in thousands)							
	 Total		l year	1-3 years		3-5 years	Aft	er 5 years
Capital One Credit Facility (1)	\$ 87,864	\$		87,864	\$	_	\$	_
Deutsche Bank Credit Facility (2)	\$ 95,000	\$	_		\$	95,000	\$	_

(1) At December 31, 2014, \$17.1 million remained available under our Capital Credit Facility. However, our borrowing ability is limited to the asset coverage ratio restrictions imposed by the 1940 Act, as discussed above.

Dayments Due By Period (dellars in thousands)

(2) At December 31, 2014, \$30.0 million remained available under our Deutsche Bank Credit Facility. H owever, our borrowing ability is limited to the asset coverage ratio restrictions imposed by the 1940 Act, as discussed above.

## **Recently Issued Accounting Standards**

In May 2014, the FASB issued Accounting Standards Update ("ASU") 2014-09, Revenue from Contracts with Customers (Topic 606). ASU 2014-9 supersedes the revenue recognition requirements under ASC Topic 605, Revenue Recognition, and most industry-specific guidance throughout the Industry Topics of the ASC. The core principle of the guidance is that an entity should recognize revenue to depict the transfer of promised goods or services to customers in an amount that reflects the consideration to which an entity expects to be entitled in exchange for those goods or services. Under the new guidance, an entity is required to perform the following five steps: (1) identify the contract(s) with a customer; (2) identify the performance obligations in the contract, and (5) recognize revenue when (or as) the entity satisfies a performance obligation. The new guidance will significantly enhance comparability of revenue recognition practices across entities, industries, jurisdictions and capital markets. Additionally, the guidance requires improved disclosures as to the nature, amount, timing and uncertainty of revenue that is recognized. The FASB tentatively decided to defer the effective date of the new revenue standard for public entities under US GAAP for one year. If finalized, the new guidance will be effective for the annual reporting period beginning after December 15, 2017, including interim periods within that reporting period. Early adoption would be permitted for annual reporting periods beginning after December 15, 2016. We are currently evaluating the impact the adoption of this new accounting standard will have on our consolidated financial statements.

In February 2015, the FASB issued ASU No. 2015-02, Consolidation: Amendments to the Consolidation Analysis which amends the consolidation requirements under ASC 810. This guidance amends the criteria for determining which entities are considered variable interest entities ("VIEs") and amends the criteria for determining if a service provider possesses a variable interest in a VIE. ASU No. 2015-02 also eliminates the deferral under ASU 2010-10 for application of the VIE consolidation model that was granted for investments in certain investment companies. This guidance is effective for annual periods, and interim periods within those annual periods, beginning after December 15, 2015, and early adoption is permitted. We are currently evaluating the impact that ASU 2015-02 will have on our consolidated financial statements and disclosures.

In April 2015, the FASB issued ASU No. 2015-03, Interest—Imputation of Interest: Simplifying the Presentation of Debt Issuance Costs which amends the required presentation of debt issuance costs on the balance sheet. The guidance now requires that debt issuance costs related to a recognized debt liability be presented on the balance sheet as a direct deduction from the carrying amount of that debt liability, consistent with debt discounts. The recognition and measurement guidance for debt issuance costs are not affected by the ASU No. 2015-03. For public business entities, the guidance is effective for financial statements issued for fiscal years beginning after December 15, 2015, and interim periods within those fiscal years. We expect to make the required changes to the debt presentation on the balance sheet as of the effective date of this new guidance.

## **Off-Balance Sheet Arrangements**

At March 31, 2015, we had a total of approximately \$24.4 million in outstanding commitments comprised of (i) seven commitments to fund revolving loans that had not been fully drawn or term loans that had not been funded and (ii) two capital commitments that had not been fully called. At December 31, 2014, we had \$6.4 million in outstanding commitments comprised of (i) four commitments to fund revolving loans that had not been fully drawn or term loans that had not been funded and (ii) one capital commitment that had not been fully called.

# Commitments and Contingencies

	(in t	thousands)
	Mar	ch 31, 2015
Unfunded Loan Commitments		
Arcus Hunting, LLC	\$	1,453
Datacom, LLC		1,300
Guerdon Modular Holdings, Inc.		400
Minute Key, Inc.		800
Mystic Logistics, Inc.		200
Parq Holdings, LP		1,274
Volusion, LLC		3,000
Unfunded Capital Commitments		
Brightwood Capital Fund III, LP		3,500
Freeport First Lien Loan Fund III, LP		12,500
Total	\$	24,427

## **Recent Developments and Subsequent Events**

From April 1, 2015 through April 30, 2015, we raised approximately \$32.6 million in the Initial Offering. During this period, we funded approximately \$97.2 million in investments and received proceeds from repayments and dispositions of approximately \$12.3 million.

On May 1, 2015, we increased our public offering price from \$9.75 per share to \$9.90 per share. The increase in the public offering price was effective as of ouMay 7, 2015 weekly closing. In accordance with our share pricing policy, our board of directors determined that an increase in the public offering price per share was warranted following an increase in our estimated NAV per share in order to ensure that our NAV per share did not exceed our net offering price per share. As a result of the increase in our public offering price per share, the maximum combined sales commission and Dealer Manager fee per share and the net proceeds per share were correspondingly increased from \$0.97 to \$0.99 and \$8.78 to \$8.91, respectively.

On May 5, 2015, HMS Funding, the Company, Deutsche Bank and the Collateral Agent entered into the Fourth Amendment to the Deutsche Bank Credit Facility, increasing the borrowing capacity to \$225 million. No other terms or conditions were modified as a result of this agreement.

On May 11, 2015, we filed a tender offer statement on Schedule TO with the SEC, to commence an offer by us to purchase, as approved by our board of directors, 578,584.51 shares of our issued and outstanding common stock, par value \$0.001 per share. The offer is for cash at a purchase price equal to the NAV per share to be determined within 48 hours of the repurchase date.

On May 13, 2015, we entered into the Third Amendment to the Capital One Credit Facility, increasing the borrowing capacity to \$115 million.

On May 18, 2015, HMS Funding, the Company, Deutsche Bank and the Collateral Agent entered into an amended and restated credit agreement that amended and restated, in its entirety, the Deutsche Bank Credit Facility. Under the amended and restated Deutsche Bank Credit Facility, interest is calculated as the sum of the one-month LIBOR plus the applicable margin of 2.5%. No other material terms or conditions were modified as a result of the amendment and restatement.

On May 29, 2015, we entered into the Fourth Amendment to the Capital One Credit Facility, increasing the borrowing capacity to \$125 million.

On June 17, 2015, HMS Funding, the Company, Deutsche Bank and the Collateral Agent entered into an amendment to the amended and restated credit agreement for the Deutsche Bank Credit Facility. Under this amendment to the amended and restated Deutsche Bank Credit Facility, the revolver commitments increased to \$335 million. This amendment also changed the maturity date of the Deutsche Bank Credit Facility to June 16, 2020.

On June 24, 2015 and subsequently amended on July 10, 2015, the Company disclosed that 52,799.32 Shares were validly tendered and not withdrawn pursuant to the tender offer dated May 11, 2015. In accordance with the terms of the Offer, the Company purchased

on June 24, 2015 (the initial funding date) 48,799.32 Shares validly tendered and not withdrawn on such date, and, on July 9, 2015, the Company purchased an additional 4,000.00 Shares validly tendered and not withdrawn (the final funding date), in each case at a price of \$8.71 per Share, which was the NAV per share as of June 23, 2015, for an aggregate purchase price of approximately \$459,882.07.

### Quantitative and Qualitative Disclosures about Market Risk.

We are subject to financial market risks, in particular changes in interest rates. Changes in interest rates may affect our interest income from portfolio investments, the fair value of our fixed income investments, and our cost of funding.

Our interest income will be affected by changes in various interest rates, including LIBOR and prime rates, to the extent any of our debt investments include floating interest rates. As of March 31, 2015, approximately 81.3% of our LMM, Private Loan, and Middle Market portfolio debt investments (based on cost) contained floating interest rates, the majority of which had index floors between 100 and 150 basis points. The Company generally invests in floating rate debt instruments, meaning that the interest rate payable on such instrument resets periodically based upon changes in a specified interest rate index, usually the LIBOR. However, many of our investments provide as well that the annualized rate of interest on such instruments will never fall below a level, or floor, between 100 and 150 basis points, equal to 1.0% to 1.5%, regardless of the level of the specified index rate. As of December 31, 2014, approximately 84.4% of our LMM, Private Loan, and Middle Market portfolio debt investments (based on cost) contained floating interest rates, the majority of which had index floors between 100 and 150 basis points. Assuming no changes to our investment portfolio and taking into account the interest rate floors, a 1% upward change in interest rates over the next twelve months would increase our interest income from debt investments by approximately \$753,000 as of March 31, 2015 and \$550,000 as of December 31, 2014. As of March 31, 2015 and December 31, 2014, one-month LIBOR was approximately 0.2%. Therefore, given that most floating rate debt investments have LIBOR index floors at or above 100 basis points, a decline in interest rates by 100 basis points is not expected to result in a change to interest income.

In addition, any fluctuations in prevailing interest rates may affect the fair value of our fixed rate debt instruments and result in changes in unrealized gains and losses, and may also affect a net increase or decrease in net assets resulting from operations. Such changes in unrealized appreciation and depreciation will materialize into realized gains and losses if we sell our investments before their respective debt maturity dates.

Because we borrow money to make investments, our net investment income is partially dependent upon the difference between the interest rate at which we invest borrowed funds and the interest rate at which we borrow funds. In periods of rising interest rates and when we have borrowed capital with floating interest rates, then our interest expense would increase, which could increase our financing costs and reduce our net investment income, especially to the extent we hold fixed-rate debt investments. As a result, there can be no assurance that a significant change in market interest rates will not have a material adverse effect on our net investment income. Pursuant to the terms of the Credit Facilities, as of March 31, 2015, we had borrowed at a floating rate of LIBOR plus 2.75%. Therefore, given our current level of borrowing of \$264.0 million, a 1% upward change in interest rates for the next twelve months would increase our interest expense by approximately \$2.6 million. At March 31, 2015, one - month LIBOR was approximately 0.2%. Therefore, a 0.2% decrease in interest rates would result in a decrease in interest expense of \$528,000. As of December 31, 2014, we had borrowed at a floating rate of LIBOR plus 2.75%. Therefore, given our current level of borrowing of \$182.9 million, a 1% upward change in interest rates for the next twelve months would increase our interest expense by approximately \$1.8 million, respectively. As of December 31, 2014, the LIBOR rate was less than 100 basis points. Therefore, a 1% decline in interest rates would result in interest charged on the Credit Facilities equal to only the spread of 2.75%, reducing interest expense by approximately \$366,000.

If deemed prudent, we may use interest rate risk management techniques in an effort to minimize our exposure to interest rate fluctuations. These techniques may include various interest rate hedging activities to the extent permitted by the 1940 Act. Adverse developments resulting from changes in interest rates or hedging transactions could have a material adverse effect on our business, financial condition and results of operations. As of March 31, 2015 and December 31, 2014, we had not entered into any interest rate hedging arrangements.

## WHAT YOU SHOULD EXPECT WHEN INVESTING IN A BDC

# Overview

A BDC is a category of investment company, regulated under the 1940 Act, created by legislation in 1980 designed to promote investment in small businesses. Congress authorized investment companies to elect BDC status in order to facilitate the flow of capital to private companies and smaller public companies that do not have access to public capital markets or other conventional forms of financing. The 1940 Act provides a body of regulation for investment companies whose shares are offered to the public. BDCs are subject to regulatory

requirements under the 1940 Act that are designed to facilitate their investment in the types of companies whose need to raise capital was the impetus behind Congress' action in adding the BDC as a category of investment company.

Most BDCs are operated so as to qualify as a RIC for U.S. federal income tax purposes because a RIC generally is not subject to corporate-level U.S. federal income tax on any of its income and gain that it distributes to its stockholders so long as it distributes at least 90% of its "investment company taxable income" to its stockholders in a timely manner and satisfies the other RIC qualification requirements.

We believe that the BDC industry should continue to experience growth principally because BDCs provide the following benefits to individual investors:

- Access to investments that have historically been accessible outside the BDC model only by high-net-worth and institutional investors, such as pension funds and
  endowments, primarily due to high minimum investment requirements and necessary specialized investment expertise;
- Investments managed by professionals with specialized expertise and experience necessary to fully understand and evaluate investment opportunities and manage investment holdings;
- Potential to reduce risk by diversifying an individual's investment over a portfolio of assets without requiring a large investment;
- Investor protection under the 1940 Act, a substantive regulatory and disclosure regime designed to, among other things, limit opportunities for overreaching by affiliates.

## **Transaction Types**

The companies in which BDCs typically invest require capital for a number of different purposes, including management buyouts, leveraged buyouts, recapitalizations and growth and acquisition financing.

- Management Buyouts. Management buyouts often occur when business owners, often for estate planning reasons, seek to transition out of an investment, while existing
  management believes that the potential for significant value creation remains in the company. In such transactions, company management will often seek a
  financial sponsor to aid in the purchase of its company through a combination of equity and debt.
- Leveraged Buyouts. Leveraged buyouts occur when financial investors such as private equity firms purchase companies with balance sheets and cash flows that can sustain additional leverage, which amplifies the potential for an equity holder's gain. This leverage can include several layers, including senior secured, second lien and mezzanine debt.
- Recapitalizations. Recapitalizations occur when firms can benefit by changing their capital structures to enhance equity returns and/or allow existing investors to realize
  value through a significant, one-time distribution. In some instances, firms may be able to support additional debt due to growth in profitability and in other cases
  may seek external investment to partially or fully replace existing investors. Recapitalizations are also a key means of exit for institutional investors which are
  required to return capital at the end of their funds' lives.
- Growth and Acquisition Financings. Growth and acquisition financings occur when private firms need capital to fund growth opportunities. Private firms represent a significant portion of the growth segment of the U.S. economy and these firms often do not have adequate internally generated cash flow to fund growth organically or through acquisitions. These firms usually seek capital from external sources, including banks, private equity firms and venture capital firms.

## **Investment Types**

Investments by BDCs may take a number of different forms, depending on the portfolio company's needs and capital structure. Typically investors determine the appropriate type of investment based upon their risk and return requirements. Senior debt is situated at the top of the capital structure, and typically has the first claim on some or all of the assets and cash flows of the company, followed by second lien debt, mezzanine debt, preferred equity and finally common equity. Due to this priority of cash flows and claims on assets, an investment's risk increases as it moves further down the capital structure. Investors are usually compensated for this risk associated with junior status in the form of higher returns, either through higher interest payments or potentially higher capital appreciation. We intend to focus primarily on investments in debt securities, including senior secured loans, second lien loans and mezzanine loans, as well as equity investments. Pursuant to the NASAA Omnibus Guidelines, we may not acquire interests in any portfolio companies or other assets in exchange for our common stock or any other ownership interest in us.

Comparison of Targeted Debt Investments to Corporate Bonds

Loans to private companies are debt instruments that can be compared to corporate bonds which may be more familiar to investors. As with corporate bonds, loans to private companies can range in credit quality depending on security-specific factors, including total leverage, amount of leverage senior to the security in question, variability in the issuer's cash flows, the quality of assets securing debt and the degree to which such assets cover the subject company's debt obligations. As is the case in the corporate bond market, we will require greater returns for securities that we perceive to carry increased risk. The portfolio companies in which we invest may be leveraged, often as a result of leveraged buyouts or other recapitalization transactions, and, in most cases, will not be rated by national rating agencies. To the extent we make investments in unrated companies, we believe that such investments would likely be rated below investment grade from nationally recognized ratings organizations.

Below-investment grade corporate bonds are typically available to the public and are often unsecured obligations of the issuer. Corporate bonds are generally traded on national exchanges and are, therefore, relatively liquid. Our targeted senior secured and second lien secured loan investments are higher in the capital structure, have priority in receiving payment, are secured by the issuer's assets, allow us to seize collateral if necessary, and generally exhibit higher rates of recovery in the event of default. Our investments are generally not traded on national exchanges, particularly those in LMM companies, and therefore, are less liquid than an investment in below investment grade bonds.

The market for loans to private companies possesses several key differences compared to the corporate bond market. For instance, due to a possible lack of debt ratings for Middle Market and LMM firms, and also due to the reduced availability of information for private companies, investors must conduct extensive due diligence investigations before committing to an investment. This intensive due diligence process gives the investor significant access to management, which is often not possible in the case of corporate bondholders, who rely on underwriters, debt rating agencies and publicly available information for due diligence reviews and monitoring of corporate issuers. LMM companies often provide investors monthly or quarterly updates on the portfolio company's financial performance, along with possible representation on the portfolio company's board of directors, which allows the investor to take remedial action quickly if conditions happen to deteriorate.

#### INVESTMENT OBJECTIVE AND STRATEGIES

## **Our Company**

We are a specialty finance company incorporated in Maryland on November 28, 2011. We are an externally managed, non-diversified, closed-end management investment company that has elected to be treated as a BDC under the 1940 Act. We are managed by HMS Adviser, a private investment management firm that is registered as an investment adviser under the Advisers Act. Our Adviser, which is an indirect wholly owned subsidiary of Hines, oversees the management of our activities and is responsible for making investment decisions with respect to and providing day-to-day management and administration of our investment portfolio. We have entered into a sub-advisory agreement pursuant to which MSC Adviser identifies, evaluates, negotiates, and structures prospective investments, makes investment and portfolio management recommendations for approval by our Adviser, monitor sour investment portfolio and provides certain ongoing administrative services to our Adviser. For more information regarding the Sub-Adviser, see "About Our Sub-Adviser."

Our primary investment objective is to generate current income through debt and equity investments in LMM companies based in the United States and secured debt investments of Middle Market companies generally headquartered in the United States. A secondary objective is to generate long-term capital appreciation through equity and equity-related investments including warrants, convertible securities, and other rights to acquire equity securities.

We intend to have a significant portion of our assets invested in customized direct secured and unsecured loans to and equity securities of LMM companies. Our LMM companies generally have annual revenues between \$10 million and \$150 million, and our LMM portfolio investments generally range in size from \$1 million to \$15 million. Our Middle Market investments are made in businesses that are generally larger in size than our LMM portfolio companies, with annual revenues typically between \$10 million and \$3.0 billion, and our Middle Market investments generally range in size from \$1 million to \$15 million. Our Private Loan investments, often referred to in the debt markets as "club deals," are investments, generally in debt instruments, that we originate on a collaborative basis with other investment funds. Private Loan investments are typically similar in size, structure, terms and conditions to investments we hold in our LMM portfolio and Middle Market portfolio.

Our Other Portfolio investments primarily consist of investments which are not consistent with the typical profiles for our LMM, Middle Market or Private Loan portfolio investments, including investments which may be managed by third parties. In our Other Portfolio, we may incur indirect fees and expenses in connection with investments managed by third parties, such as investments in other investment companies or private funds.

We plan to hold many of our investments to maturity or repayment, but will sell our investments earlierif we determine a sale of one or more of our investments to be in our best interest. It is not our policy to engage in transactions with the objective of seeking profits from short-term trading. Our annual portfolio turnover rate may vary greatly from year to year. Althoug

h we cannot accurately predict our annual portfolio turnover rate, it is not expected to exceed 30% under normal circumstances. However, we do not consider our portfolio turnover rate to be a limiting factor in the execution of investment decisions for us.

As a BDC, we are subject to certain regulatory restrictions in making our investments, including limitations on our ability to co-invest with certain affiliates. However, we received exemptive relief from the SEC that permits us, subject to certain conditions, to co-invest with Main Street in certain transactions originated by Main Street and/or our Advisers. The exemptive relief permits us, and certain of our directly or indirectly wholly owned subsidiaries on one hand, and Main Street, and/or certain of its affiliates, on the other hand, to co-invest in the same investment opportunities where such investment would otherwise be prohibited under Section 57(a)(4) of the 1940 Act. Under the coinvestment program described in our application for exemptive relief, as amended, co-investments between us and Main Street will be the norm rather than the exception, as substantially all potential co-investments that are appropriate investments for us should also be appropriate investments for Main Street, and vice versa. Limited exceptions to co-investing will be based on available capital, diversification and other relevant factors. Accordingly, our Sub-Adviser treats every potential investment in customized LMM securities evaluated by Main Street as a potential investment opportunity for us, determines the appropriateness of each potential investment for co-investment by us, provides to our Adviser, in advance, information about each potential investment that it deems appropriate for us and proposes an allocation between us and Main Street. If our Adviser deems such potential co-investment transaction and proposed allocation appropriate for us, our Adviser will present the transaction and the proposed allocation to the members of our board of directors who are (1) not interested persons of us or Main Street, and (2) who do not have a financial interest in the proposed transaction or the proposed portfolio company, which directors are referred to as "Eligible Directors," and our Sub-Adviser will present the transaction and the proposed allocation for Main Street to the Eligible Directors of the Main Street board of directors. Each board of directors , including a majority of the Eligible Directors of each board of directors , will approve each proposed co-investment transaction and the allocation associated therewith prior to the consummation of any co-investment transaction. No independent director on our board of directors or Main Street's board of directors will have any direct or indirect financial interest in any co-investment transaction or any interest in any related portfolio company, other than through an interest (if any) in our or Main Street's securities, as applicable. Additional information regarding the operation of the co-investment program is set forth in the order granting exemptive relief, which may be reviewed on the SEC's website at www.sec.gov.

In addition to the co-investment program described above and in the exemptive relief, we may continue to co-invest in syndicated deals and secondary loan market transactions where price is the only negotiated point.

To enhance our opportunity for gain, we intend to continue to employ leverage as market conditions permit and at the discretion of our Adviser, but in no event will leverage employed exceed 50% of the value of our assets, as required by the 1940 Act.

#### Our Investment Process

Pursuant to the Investment Advisory Agreement, HMS Adviser oversees the management of our activities and is responsible for making investment decisions with respect to and providing day-to-day management and administration of our investment portfolio. Our Adviser has engaged the Sub-Adviser to identify, evaluate, negotiate and structure prospective investments, make investment and portfolio management recommendations for approval by our Adviser, monitor our investment portfolio and provide certain ongoing administrative services to our Adviser. Collectively, we believe that the network of relationships between our Sub-Adviser's investment team and the Middle Market, including LMM, investment community, and HMS Adviser's senior management team and the business communities in which their affiliated REITs operate, are key channels through which we will access significant investment opportunities.

Our Sub-Adviser identifies and originates the majority of our investment opportunities. Each of our investment opportunities is first evaluated by the Sub-Adviser for suitability for our portfolio, and the Sub-Adviser performs due diligence procedures, and provides to our Adviser due diligence information with respect to the investment. Our Sub-Adviser recommends investments to our Adviser, whose investment committee independently evaluates the investment considering, among other things, the analysis, due diligence information and recommendation provided by the Sub-Adviser. In addition, the Sub-Adviser monitors our investment portfolio on an ongoing basis and makes recommendations regarding ongoing portfolio management. Our Adviser makes all decisions to acquire, hold or sell investments for us except those decisions reserved for our board of directors.

## **About Our Adviser**

Our Adviser is a Texas limited partnership formed on April 13, 2012 that is registered as an investment adviser under the Advisers Act. Our Adviser has limited operating history and experience managing a BDC. Our Adviser is wholly owned by Hines. Hines is indirectly owned and controlled by Gerald D. Hines and Jeffrey C. Hines.

Hines has sponsored three publicly offered and non-traded REITs: Hines REIT, Hines Global REIT and Hines Global REIT II, which collectively have investments in aggregate gross real estate assets of approximately \$9.2 billion. Ms. Schugart, the Chairman of our board

of directors, our President and Chief Executive Officer, and Mr. Sims, our Chief Financial Officer and Secretary, joined Hines in 1995 and 2003, respectively, and have substantial experience in private equity, real estate acquisitions and dispositions, public company management and administration and finance and have served as executive officers of companies in the REIT and investment real estate industries. For more information on these principals, see "Management."

## About Our Sub-Adviser

Pursuant to a sub-advisory agreement among us, HMS Adviser, Main Street and MSC Adviser, MSC Adviser acts as our investment sub-adviser to identify, evaluate, negotiate and structure prospective investments, make investment and portfolio management recommendations for approval by our Adviser, monitor our investment portfolio and provide certain ongoing administrative services to our Adviser. Main Street initially provided such investment sub-advisory services to our Adviser. However, because the fees payable to Main Street under such an arrangement could have negative consequences on Main Street's ability to meet the source-of-income requirement necessary for Main Street to maintain its RIC tax treatment, Main Street requested and obtained certain relief from the SEC allowing Main Street to wholly own a registered investment adviser. Subsequent to receipt of such relief, Main Street assigned the investment sub-adviser duties under the Sub-Advisory Agreement to MSC Adviser, a wholly owned subsidiary of Main Street, on December 31, 2013. The term "our Sub-Adviser," as used in this prospectus, refers to Main Street until December 31, 2013, after which time it refers to MSC Adviser. Upon the execution of the Sub-Advisory Agreement, Main Street became our affiliate.

Main Street is a New York Stock Exchange-listed BDC primarily focused on providing customized debt and equity financing to LMM companies and debt capital to Middle Market companies. Main Street invests primarily in secured debt instruments, equity investments, warrants and other securities of LMM companies based in the United States and in secured debt instruments of Middle Market companies generally headquartered in the United States. Main Street's principal investment objective is to maximize its portfolio's total return by generating current income from debt investments and capital appreciation from equity and equity related investments, including warrants, convertible securities and other rights to acquire equity securities in a portfolio company. Main Street's LMM companies generally have annual revenues between \$10 million and \$150 million. Main Street's Middle Market investments are made in businesses that are generally larger in size than its LMM portfolio companies.

As of March 31, 2015, Main Street had debt and equity investments in LMM securities and Middle Market debt securities with an aggregate fair value of approximately\$1.7 billion in over 190 portfolio companies.

## **About Our Sponsor**

Hines is our Sponsor. Hines is a fully integrated real estate investment and management firm which, with its predecessor, has been investing in real estate assets and providing acquisition, development, financing, property management, leasing and disposition services for over 58 years. The predecessor to Hines was founded by Gerald D. Hines in 1957, and Hines is indirectly owned and controlled by Gerald D. Hines and his son, Jeffrey C. Hines. Hines' investment partners have primarily consisted of large domestic and foreign institutional investors and high net worth individuals. Hines has worked with notable architects such as Philip Johnson; Cesar Pelli; I. M. Pei; Skidmore, Owings and Merrill and Frank Gehry, in the history of its operations.

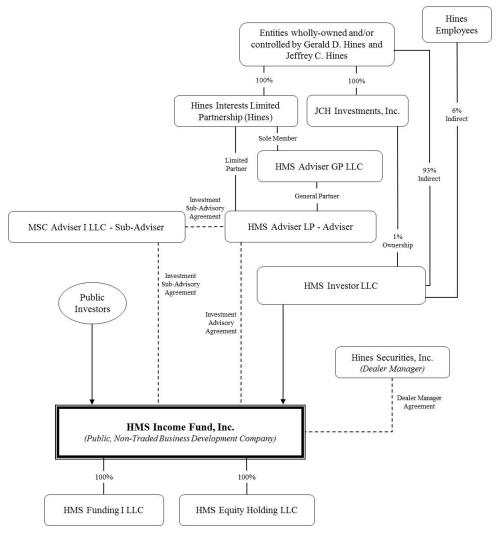
Hines is headquartered in Houston and currently has regional offices located in New York, Chicago, Atlanta, Houston, San Francisco and London. Each regional office operates as an independent business unit headed by an executive vice president who manages the day-to-day business of such region and participates in its financial results. All 13 employees who are part of Hines' Leadership/Executive Committee have individual tenures of between 26 and 58 years, with an average tenure in the organization of of 35 years as of June 30, 2014. The Hines Executive Committee directs the strategy and management of Hines.

Hines' central resources are located in Houston and these resources support the acquisition, development, financing, property management, leasing and disposition activities of all of the Hines regional offices. Hines' central resources include employees with experience in capital markets and finance, accounting and audit, marketing, human resources, risk management, property management, leasing, asset management, project design and construction, operations and engineering. These resource groups are an important control point for maintaining performance standards and operating consistency for the entire firm.

As of December 31, 2014, Hines had approximately \$84.9 billion in assets under management, which included 287 projects valued at approximately \$42.7 billion in assets that Hines managed as a fiduciary and included 233 projects valued at approximately \$42.2 billion for which Hines provided third-party property management services. This portfolio represents assets owned by Hines, its affiliates and numerous third-party investors, including pension plans, domestic and foreign institutional investors, high net worth individuals and retail investors as well as assets Hines serves in an investment management role as a fiduciary, regardless of equity participation.

As required by the NASAA Omnibus Guidelines, our Sponsor has an aggregate net worth in excess of \$15.8 million. No portion of such net worth will be available to us to satisfy any of our liabilities or other obligations.

The following chart shows the ownership structure and various entities affiliated with us, our Advisers and our Sponsor:



(1) For further information regarding our Sub-Adviser, see "— About Our Sub-Adviser."

## **Our Market Opportunity**

We believe the environment for investing in Middle Market and LMM companies is attractive for several reasons, including:

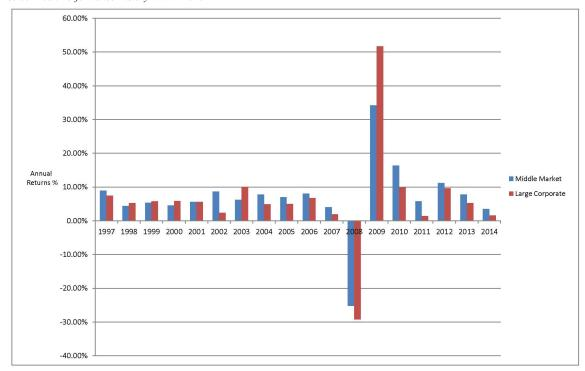
- There is a large pool of uninvested private equity capital likely to seek additional capital to support private investments. We believe there remains a large pool of uninvested private equity capital available to Middle Market and LMM companies. We expect that private equity firms will be active investors in these companies and that these private equity firms will seek to supplement their investments with senior secured and junior loans and equity co-investments from other sources, such as us.
- •Middle Market and LMM companies remain underserved by banks and other financing sources. As of 2007, there were approximately 197,000 companies in the United States with revenues between \$10 million and \$150 million according to the U.

S. Census Bureau. We believe many LMM companies are unable to obtain sufficient financing from traditional financing sources, including other BDCs, because of the underwriting requirements of these financing sources. We believe this dynamic is attributable to several factors, including the consolidation of commercial banks and the aggregation of private investment funds into larger pools of capital that are necessarily focused on these larger investments to generate meaningful yield. In addition, many funding sources do not have relevant experience in dealing with some of the unique business issues facing LMM companies. Consequently, we believe that LMM companies historically have been and are currently underserved. Additionally, due to stricter financial regulations since the financial crisis, banks are much less likely make loans to midsize and smaller companies that they perceive as riskier. We believe the lack of focus by these BDCs on the investment opportunities available from LMM debt and equity investing provides us with a compelling opportunity to generate favorable risk-adjusted returns and consistent cash distributions while also fulfilling the original capital formation mission of BDCs.

• There are attractive opportunities in senior secured and second lien secured loans Corporate interest rate risk premiums, otherwise known as credit spreads remain above historical averages. Given current market conditions, it is our view that, at this time, there are and will continue to be significant investment opportunities in senior secured and second lien secured loans and debt investments of small and Middle Market companies.

The chart below shows the performance of large corporate loans to Middle Market loans.

Senior Loan Performance History 1997 - 2014



Source: S&P/LSTA Leveraged Loan Index. Data as of December 2014. Middle Market loans are represented by a subset of middle-market company loans within the S&P/LSTA Index. Large Corporate loans are represented by the L100 Index, which is comprised of the largest 100 facilities in the S&P/LSTA index. The S&P/LSTA Index is the universe of all loans (approximately 825 issuers with 1,100 facilities). Index returns do not include the impact of fees and expenses which lower returns. Reproduction in any form is prohibited except with the prior written permission of Standard & Poor's Financial Services LLC, or S&P. Neither S&P, its affiliates nor their third-party information providers guarantee s the accuracy, adequacy, completeness or availability of any information and is not responsible for any errors or omissions, regardless of the cause or for the results obtained from the use of such information. In no event will S&P, its affiliates or any of their third-party information providers be liable for any damages, costs, expenses, legal fees, or losses (including lost income or lost profit and opportunity costs) in connection with any use of S&P content.

We feel that opportunities in senior secured and second lien secured loans are significant not only because of the potential returns available, but also because of the strong defensive characteristics of this investment class. Because these loans have priority in payment among an

issuer's security holders (i.e., they are due to receive payment before unsecured bondholders and equity holders), they carry the least potential risk among investments in the issuer's capital structure. Further, these investments are secured by the issuer's assets, which may be seized in the event of a default if necessary, and generally carry restrictive covenants aimed at ensuring repayment before unsecured creditors, such as most types of public bondholders, and other security holders and preserving collateral to protect against credit deterioration. In addition, most senior secured debt issues carry variable interest rate structures, meaning the securities are generally less susceptible to declines in value experienced by fixed-rate securities in a rising interest rate environment. In many cases, the loan documents governing these securities provide for an interest rate floor that may offer some downside protection in a declining interest rate environment.

## **Business Strategy**

Our primary investment objective is to generate current income through debt and equity investments in LMM companies based in the United States and secured debt investments of Middle Market companies generally headquartered in the United States. A secondary objective is to generate long-term capital appreciation through equity and equity-related investments including warrants, convertible securities, and other rights to acquire equity securities. We have adopted the following business strategy to achieve our investment objective:

Utilize the experience and expertise of the principals of our Sub-Adviser and Adviser. The investment professionals employed by our Sub-Adviser are also the investment professionals responsible for investing and managing Main Street's securities portfolio. Main Street is a BDC whose shares are listed on the New York Stock Exchange. Main Street's primary investment focus is providing customized debt and equity financing to LMM companies and debt capital to Middle Market companies that operate in diverse industry sectors. At March 31, 2015, Main Street had debt and equity investments with an aggregate fair value of approximately\$1.7 billion in over 190 portfolio companies. Our Adviser's senior management team, through affiliates of Hines, has participated in the management of two publicly offered and non-traded REITs and has extensive experience in evaluating and underwriting the credit of tenants, many of which are LMM companies, of its commercial real estate properties. The principals of our Adviser, including Sherri W. Schugart, the Chairman of our board of directors, our P resident and C hief E xecutive O fficer, and Ryan T. Sims, our C hief F inancial O fficer and S ecretary, have access to a broad network of relationships with financial sponsors, commercial and investment banks, LMM companies and leaders within a number of industries that we believe produce significant investment opportunities.

Focus on Middle Market and LMM companies with stable cash flow. We believe that there are relatively few finance companies focused on transactions involving Middle Market and LMM companies, and this is one factor that allows us to negotiate favorable investment terms. Such favorable terms include higher debt yields and lower leverage levels, more significant covenant protection and greater equity participation than typical of transactions involving larger companies. We generally invest in established companies with positive cash flow. We believe that established companies possess better risk-adjusted return profiles than newer companies that are building management or in early stages of building a revenue base. These companies represent a significant portion of the U.S. economy and often require substantial capital investment to grow their businesses.

Employ disciplined underwriting policies and rigorous portfolio management. We employ an extensive underwriting process that includes a review of the prospects, competitive position, financial performance and industry dynamics of each potential portfolio company. In addition, we perform substantial due diligence on potential investments and seek to invest with management teams and/or private equity sponsors who have proven capabilities in building value. Through our Advisers, we offer managerial assistance to our portfolio companies, giving them access to our investment experience, direct industry expertise and contacts, and allowing us to continually monitor their progress. As part of the monitoring process, our Advisers analyze monthly and quarterly financial statements versus the previous periods and year, review financial projections, meet with management, attend board meetings and review all compliance certificates and covenants.

Focus on long-term credit performance and principal protection. We will structure our customized loan investments on a conservative basis with high cash yields, first and/or second lien security interests where possible, cash origination fees, and lower relative leverage levels. We will seek strong deal protections for our customized debt investments, including default penalties, information rights, board observation rights, and affirmative, negative and financial covenants, such as lien protection and prohibitions against change of control. We believe these protections will reduce our risk of capital loss.

**Diversification.** We seek to diversify our portfolio broadly among companies in a multitude of different industries and end markets, thereby reducing the concentration of credit risk in any one company or sector of the economy. We cannot guarantee that we will be successful in this effort.

# **Deal Origination**

Over the years, we believe the management team of Main Street, who controls MSC Adviser, and the affiliates of Hines have developed and maintained a strong reputation as principal investors and an extensive network of relationships. Main Street sources investments of

the type we expect to make on a day-to-day basis as part of operating a New York Stock Exchange-listed BDC. Main Street has business development professionals dedicated to sourcing investments through relationships with numerous loan syndication and trading desks, investment banks, private equity sponsors, business brokers, merger and acquisition advisors, finance companies, commercial banks, law firms and accountants. Moreover, through its over 58 years of experience in leasing commercial real estate on a global basis, Hines has developed relationships with a large number of Middle Market companies that are a potential source of Middle Market investment opportunities. We expect our Adviser to have continuous access to Main Street's professional team due to their relationship with our Sub-Adviser.

We believe that our industry relationships are a significant source for new investment opportunities. We generally source our investments in ways other than going to auctions, which include capitalizing on long-standing relationships with companies and financial sponsors to obtain access to proprietary investment opportunities.

From time to time, we may receive referrals for new prospective investments from our portfolio companies as well as other participants in the capital markets. We may pay referral fees to those who refer transactions to us that we consummate.

#### **Investment Selection**

Our investment philosophy and portfolio construction involves:

- An assessment of the overall macroeconomic environment and financial markets;
- Company-specific research and analysis;
- An emphasis on capital preservation, low volatility and minimization of downside risk:
- An assessment of the overall macroeconomic environment and financial markets;
- Company-specific research and analysis;
- An emphasis on capital preservation, low volatility and minimization of downside risk

The foundation of our investment philosophy is intensive credit investment analysis based on fundamental value-oriented research and diversification. We follow a rigorous selection process based on:

- A comprehensive analysis of issuer creditworthiness, including a quantitative and qualitative assessment of the issuer's business;
- •An evaluation of the management team;
- •An analysis of business strategy and long-term industry trends;
- An in-depth examination of capital structure, financial results and financial projections.

We seek to identify those issuers exhibiting superior fundamental risk-return profiles with a particular focus on investments with the following characteristics:

- Established companies with a history of positive and stable operating cash flows. We seek to invest in established companies with sound historical financial performance. We typically focus on companies with a history of profitability. We generally will not invest in start-up companies or companies with speculative business plans.
- Ability to exert meaningful influence. We target investment opportunities in which we will be the lead investor where we can add value through active
  participation.
- Experienced management team. We generally require that our portfolio companies have an experienced management team. We also seek to invest in companies that have a strong equity incentive program in place that properly aligns the interests of management with a Company's investors.
- Strong franchises and sustainable competitive advantages. We seek to invest in companies with proven products and/or services and strong regional or national operations.
- Industries with positive long-term dynamics. We seek to invest in companies in industries with positive long-term dynamics.
- Companies with exit alternatives/refinancing. We generally exit from most debt investments through the portfolio company's repayment of the debt to us on successful
  refinancing with another debt provider. We may exit our equity positions by selling the equity back to the portfolio company or to another party if the company
  undergoes a transaction such as a merger or an acquisition. We typically assist our portfolio companies in developing and planning refinancing or exit
  opportunities, including any sale or merger of our portfolio companies. We may also assist in the structure, timing, execution and transition of the exit strategy or
  refinancing.

Except as restricted by the 1940 Act or the Code, we deem all of our investment policies to be non-fundamental, which means that they may be changed by our board of directors without stockholder approval.

## Intensive Credit Analysis/Due Diligence

The process through which our Advisers make an investment decision with respect to a customized financing transaction in the LMM involves extensive research into the target company, its industry, its growth prospects and its ability to withstand adverse conditions. If the senior investment professional responsible for the transaction determines that an investment opportunity should be pursued, we will engage in an intensive due diligence process. Though each transaction will involve a somewhat different approach, the regular due diligence steps generally to be undertaken include:

- Meeting with senior management to understand the business more fully and evaluate the ability of the senior management team:
- Checking management backgrounds and references;
- Performing a detailed review of financial performance and earnings;
- Visiting headquarters and other company locations and meeting with management;
- Contacting customers and vendors to assess both business prospects and industry wide practices;
- Conducting a competitive analysis, and comparing the issuer to its main competitors;
- Researching industry and financial publications to understand industry wide growth trends:
- Assessing asset value and the ability of physical infrastructure and information systems to handle anticipated growth;
- Investigating legal risks and financial and accounting systems.

For Middle Market investments, a comprehensive credit analysis will be conducted and continuously maintained, the results of which are available for the transaction team to review. Our due diligence process with respect to Middle Market debt securities is necessarily less intensive than that followed for customized financings. The issuers in these private debt placements tend to be rated and have placement agents who accumulate a certain level of due diligence information prior to placing the securities. Moreover, these private placements generally have much shorter timetables for making investment decisions.

### Investments

We anticipate that during our Offering period we will invest in senior secured and second lien debt securities issued by Middle Market companies and customized direct secured and unsecured loans to and equity securities of LMM companies, Private Loans and Other Portfolio investments.

While the structure of our investments is likely to vary, we may invest in senior secured debt, senior unsecured debt, subordinated secured debt, subordinated unsecured debt, mezzanine debt, convertible debt, convertible preferred equity, preferred equity, common equity, warrants and other instruments, many of which generate current yields. We will make other investments as allowed by the 1940 Act and consistent with our continued qualification as a RIC. For a discussion of the risks inherent in our portfolio investments, see "Risk Factors — Risks Relating to Our Business and Structure."

We will strive to structure our debt investments with the maximum seniority and collateral that we can reasonably obtain while seeking to achieve our total return target. Our debt investment will often be collateralized by a first or second lien on the assets of the portfolio company. We will tailor the terms of our debt investments to the facts and circumstances of the transaction and prospective portfolio company, negotiating a structure that seeks to protect our rights and manage our risk while creating incentives for the portfolio company to achieve its business plan. We expect that a substantial source of our return will be cash interest that we will collect on our debt investments.

We expect that the debt we invest in will generally have stated terms of three to seven years. However, we are in no way limited with regard to the maturity or duration of any debt investment we may make, and we do not have a policy in place with respect to stated maturities of debt investments. We anticipate that substantially all of the debt investments held in our portfolio will have either a sub-investment grade rating by a rating agency such as Moody's Investors Service and/or Standard & Poor's or will not be rated by any rating agency.

## **Portfolio Monitoring**

Our Advisers employ several methods of evaluating and monitoring the performance and value of our investments, whichinclude the following:

- Assessment of success in adhering to the portfolio company's business plan and compliance with covenants;
- Regular contact with portfolio company management and, if appropriate, the financial or strategic sponsor, to discuss financial position, requirements and accomplishments;
- Attendance at and participation in board meetings of the portfolio company;
- Review of monthly and quarterly financial statements and financial projections for the portfolio company.

As a BDC, we are required to offer and provide managerial assistance to our portfolio companies. This assistance could involve monitoring the operations of our portfolio companies, participating in board and management meetings, consulting with and advising officers of portfolio companies and providing other organizational and financial guidance. Our Advisers or any third-party administrator will make available such managerial assistance, on our behalf, to our portfolio companies, whether or not they request this assistance. Our Advisers' business experience makes them qualified to provide such managerial assistance. We may receive fees for these services and will reimburse our Advisers, or any third-party administrator, for their allocated costs in providing such assistance, subject to periodic review and approval by our board of directors.

#### Competition

Our primary competition in providing financing to Middle Market, including LMM, companies includes other BDCs, specialty finance companies, investment companies, opportunity funds, private equity funds and institutional investors, public and private buyout and other private equity funds, commercial and investment banks, commercial financing companies, and, to the extent they provide an alternative form of financing, hedge funds. Many of our competitors are substantially larger and have considerably greater financial, technical, and marketing resources than we do. For example, some competitors may have a lower cost of funds as well as access to funding sources that are not available to us. In addition, some of our competitors may have higher risk tolerances or different risk assessments, which could allow them to consider a wider variety of investments and establish more relationships than us. Furthermore, many of our competitors are not subject to the regulatory restrictions that the 1940 Act imposes on us as a BDC. We use the industry information of our investment professionals to which we have access to assess investment risks and determine appropriate pricing for our investments in portfolio companies. In addition, we believe that our relationships enable us to discover, and compete effectively for, financing opportunities with attractive Middle Market, including LMM, companies in the industries in which we seek to invest.

## **Properties**

We do not own any real estate or other physical properties. Currently, the Adviser leases office space in Houston, Texas for its corporate headquarters. We believe that the office facilities of the Adviser are suitable and adequate for our business as it is contemplated to be conducted.

## Legal Proceedings

Neither we nor our Advisers is currently subject to any material legal proceedings, nor, to our knowledge, is any material legal proceeding threatened against us or our Advisers. From time to time, we may be a party to certain legal proceedings in the ordinary course of business, including proceedings relating to the enforcement of our rights under contracts with our portfolio companies. While the outcome of these legal proceedings cannot be predicted with certainty, we do not expect that these proceedings will have a material effect upon our financial condition or results.

# DETERMINATION OF NET ASSET VALUE

As a BDC, we are required to determine the NAV of our investment portfolio on a quarterly basis. Securities that are publicly traded are valued at the midpoint between the bid-ask spread on the valuation date. Securities that are not publicly traded are valued at fair value as determined in good faith by our board of directors. In connection with that determination, valuations are prepared using relevant inputs, including indicative dealer quotes, values of like securities, the most recent portfolio company financial statements and forecasts. Our board of directors obtains extensive input from our Advisers, as well as valuation analyses from third party valuation services, on which our board of directors relies in determining the fair value of securities that have no trading market.

We account for our portfolio investments at fair value under the provisions offhe ASC 820 . ASC 820 defines fair value, establishes a framework for measuring fair value, establishes a fair value hierarchy based on the quality of inputs used to measure fair value and enhances disclosure requirements for fair value measurements. ASC 820 requires us to assume that the portfolio investment is to be sold in the principal market to independent market participants. Market participants are defined as buyers and sellers in the principal market that are independent, knowledgeable, and willing and able to transact. For those investments in which there is an absence of a principal market, we incorpo

rate the income approach to estimate the fair value of our portfolio debt investments primarily through the use of a yield to maturity model.

Additionally, we invest in illiquid securities issued by private LMM companies. Our investments in LMM portfolio companies may be subject to restrictions on resale and will generally have no established trading market or established markets that are inactive. We determine in good faith the fair value of our portfolio investments pursuant to a valuation policy adopted by our board of directors in accordance with the requirements of the 1940 Act and ASC 820. We review external events, including private mergers, sales and acquisitions involving comparable companies, and include these events in the valuation process. Our valuation policy and process are intended to provide a consistent basis for determining the fair value of our investment portfolio.

For LMM investments, market quotations are generally not readily available. We use the income approach to value our debt investments. We determine fair value primarily using a yield to maturity approach that analyzes the discounted cash flows of interest and principal for the debt security, as set forth in the associated loan agreements, as well as the financial position and credit risk of each of these portfolio investments. Our estimate of the expected repayment date of a debt security is generally the legal repayment date of the instrument, as we generally intend to hold our loans to repayment. The yield - to - maturity analysis considers changes in leverage levels, credit quality, portfolio company performance and other factors. We use the value determined by the yield - to - maturity analysis as the fair value for that security. However, it is our position that assuming a borrower is outperforming underwriting expectations and because these respective investments do not contain prepayment penalties, the borrower would most likely prepay or refinance the borrowing at a lower rate. Therefore, we do not believe that a market participant would pay a premium for the investment. Also, because of our general intent to hold loans to repayment, we generally do not believe that the fair value of the investment should be adjusted in excess of the face amount. However, adjustments to investment values will be made for declines in fair value due to market changes or credit deterioration.

We currently invest a substantial portion of our available capital in Middle Market investments that are generally larger in size than LMM investments. Middle Market investments generally have established markets that are not active; however, market quotations are generally readily available. For these Middle Market investments, we primarily use observable inputs, such as third party quotes or other independent pricing of identical or similar assets in non-active markets, to determine the fair value of those investments.

Due to the inherent uncertainty in the valuation process, our estimate of fair value may differ materially from the values that would have been used had a ready market for the securities existed. In addition, changes in the market environment, portfolio company performance and other events that may occur over the lives of the investments may cause the gains or losses ultimately realized on these investments to be materially different than the valuations currently assigned. We estimate the fair value of each individual investment and record changes in fair value as unrealized appreciation or depreciation in the consolidated Statements of Operations.

## **Determinations in Connection With Offerings**

Since our initial closing under the Initial Offering through January 15, 2015, we sold our shares of common stock on a continuous basis at an offering price of \$10.00 per share. To the extent that our NAV per share increases, we will sell our shares of common stock at a price necessary to ensure that shares of common stock are not sold at a price per share, after deduction of selling commissions and Dealer Manager fees, that is below our NAV per share as determined within 48 hours prior to the date of each closing. In the event of a material decline which we deem to be non-temporary in our NAV per share that results in a decrease of 2.5% or more of our NAV per share below our then-current net offering price, and subject to certain conditions, we will reduce our offering price.

The following table summarizes adjustments we have made to our per share public offering price and the closing date on which such adjustments were effective.

First Effective Closing Date	Per Share Public Offering Price
June 4, 2012	\$ 10.00
January 15, 2015	\$ 9.75
May 7, 2015	\$ 9.90

# PORTFOLIO COMPANIES

As of March 31, 2015, our investment portfolio consisted of investment interests in106 portfolio companies, for a total value of \$659.9 million, excluding our short term investments. Our total portfolio's investment composition (including our Other Portfolio investments) is comprised of 76.5% first lien debt securities, 20.5% second lien debt securities, with the remainder in unsecured debt investments and equity investments. At March 31, 2015, 81.3% of our portfolio debt investments contain variable rates, though a majority of the investments with variable rates are subject to contractual minimum base interest rates between 100 and 150 basis points.

We intend to continue to add securities to our portfolio as our Offering progresses. The following table reflects our investment portfolio as of March 31, 2015.

Name and Address of Portfolio Company	Nature of Principal Business	Title of Securities Held by Us	Percentage of Class Held	Amortized Cost of Investment(1)	Fair Value of Investment	Maturity Date
				(in thou	isands)	
Control Investments (2)						
GRT Rubber Technologies, LLC 201 Dana Drive	Engineered Rubber Product Manufacturer	LIBOR Plus 9.00% (Floor 1.00%), Current Coupon 10.00%, Secured Debt				
Paragould, AR 72450		,	_	8,092	8,092	December 19, 2019
		Member Units (2,896 shares)	28.96%	6,435	6,435	
				14,527	14,527	
Sub-Total Control Investments				\$ 14,527	\$ 14,527	
Affiliate Investments (3)						
AFG Capital Group, LLC P.O. Box 726	Provider of Rent-to-Own Financing Solutions and Services	Member Units (46 shares)	4.410/	2010	2.010	
Grandview, TX 76050		Warrants ( 10 equivalent shares)	4.41 %	2,810	2,810	
		11.00% Secured Debt	1.00%	300	300	
		11.00% Secured Debt	_	65	65	November 7, 2019
		40.000/ 0 17.1		3,175	3,175	
Mystic Logistics, Inc. 2187 New London Turnpike South Glastonbury, Connecticut 06073	Logistics and Distribution Services Provider for Large Volume Mailers	12.00% Secured Debt	_	2,427	2,500	August 15, 2019
		Common Stock (1,468 shares)	14.68%	680	1,540	
				3,107	4,040	
SoftTouch Medical Holdings LLC	Home Provider of Pediatric Durable	Member Units (798 shares)			.,	
1800 Sandy Plains Ind Pkwy NE, Ste #224 Marietta, GA 30066	Medical Equipment		9.08%	885	885	
Marieta, GA 50000		LIBOR Plus 9.00% (Floor 1.00%), Current	7.00 /0	005	003	
		Coupon 10.00%, Secured Debt	_	1,472	1,472	October 30, 2019
				2,357	2,357	
Sub-Total Affiliate Investments				s 8,639	\$ 9,572	
Non-Control/Non-Affiliate Investments (4)						
Ability Network Inc. 100 6th Street North, Ste 900A Minneapolis, MN 55403	Health Care Information Technology	LIBOR Plus 5.00% (Floor 1.00%), Current Coupon 6.00%, Secured Debt	_	\$ 4,913	\$ 4,978	May 14, 2021
Allflex Holdings III Inc. P.O. Box 612266	Manufacturer of Livestock Identification Products	LIBOR Plus 7.00% (Floor 1.00%), Current Coupon 8.00%, Secured Debt	_	12,514	12,468	
DFW Airport, TX 75261 AmeriTech College Operations, LLC	For-Profit Nursing and Healthcare	10% Secured Debt				July 19, 2021
12257 S. Business Park Dr, Suite 108 Draper, UT 84020	College	1076 Secured Debt	_	609	609	January 31, 2020
AMF Bowling Centers, Inc. 222 W. 44th Street	Bowling Alley Operator	LIBOR Plus 6.25% (Floor 1.00%), Current				
New York, NY 10036		Coupon 7.25%, Secured Debt	_	10,851	10,899	September 18, 2021
Aptean, Inc. 1155 Perimeter Center West, Suite 700	Enterprise Application Software Provider	LIBOR Plus 4.25% (Floor 1.00%), Current Coupon 5.25%, Secured Debt				
Atlanta, GA 30338	Tiovidei	Coupon 3.2370, Secured Debt	_	4,448	4,371	February 26, 2020
Arcus Hunting, LLC 14161 Lake Forest Drive, Unit A Covington, GA 30014	Deer Lures, Attractants and Scent Elimination Products	LIBOR Plus 7.00% (Floor 1.00%), Current Coupon 8.00%, Secured Debt		4,425	4,425	November 13, 2019
Artel, LLC	Land-Based and Commercial Satellite	LIBOR Plus 6.00% (Floor 1.25%), Current		7,723	7,723	1101011001 13, 2019
1983 Preston White Drive Reston, VA 20191	Provider	Coupon 7.25%, Secured Debt		4,315	4,260	November 27, 2017
Berry Aviation, Inc	Charter Airline Services	12.00% Current / 1.75% PIK Secured Debt	_	4,313	4,200	November 27, 2017
1807 Airport Drive San Marcos, Texas, 78666				1,475	1,475	January 30, 2020
San Warcos, Texas, 70000		G (1 (120 I )	0.400/			January 30, 2020
		Common Stock (138 shares)	0.48%	100	100	
Bioventus, LLC	Production of Orthopedic Healing	LIBOR Plus 10.00% (Floor 1.00%), Current		1,575	1,575	
4721 Emperor Boulevard, Suite 100 Durham, NC 27703	Products	Coupon 11.00%, Secured Debt	_	6,872	7,000	April 10, 2020
Blackbrush Oil and Gas LP 18615 Tuscany Stone San Antonio, TX 78258	Oil & Gas Exploration	LIBOR Plus 6.50% (Floor 1.00%), Current Coupon 7.50%, Secured Debt	_	11,614	9,819	July 30, 2021
Blackhawk Specialty Tools LLC	Oilfield Equipment & Services	LIBOR Plus 5.25% (Floor 1.25%), Current		11,014	,,017	July 50, 2021
11936 Brittmoore Park Dr. Houston, TX 77041		Coupon 6.50%, Secured Debt	_	1,405	1,366	August 1, 2019
		97				
		87				

Name and Address of Portfolio Company	Nature of Principal Business	Title of Securities Held by Us	Percentage of Class Held	Amortized Cost of Investment(1)	Fair Value of Investment	Maturity Date
Blue Bird Body Company 402 Blue Bird Boulevard	School Bus Manufacturer	LIBOR Plus 5.50% (Floor 1.00%), Current Coupon 6.50%, Secured Debt				
Fort Valley, GA 31030 Bluestem Brands, Inc.	Multi Channel Datailes of Cananal	LIDOR Bloo 7 500/ (Floor 1 000/) Commit	_	5,846	5,932	June 26, 2020
6509 Flying Cloud Drive Eden Prairie, MN 55344	Multi-Channel Retailer of General Merchandise	LIBOR Plus 7.50% (Floor 1.00%), Current Coupon 8.50%, Secured Debt	_	7,216	7,523	November 6, 2020
Brasa Holdings, Inc. 14881 Quorum Drive	Upscale Full Service Restaurants	LIBOR Plus 9.50% (Floor 1.5%), Current Coupon 11.00%, Secured Debt		10.000	10.025	I 20, 2020
Dallas, TX 75254 Brightwood Capital Fund III, LP	Investment Partnership	LP Interests (Brightwood Capital Fund III,	_	10,099	10,025	January 20, 2020
1540 Broadway, 23rd Floor New York, NY 10036		LP)	0.57%	1,575	1,575	
Brundage-Bone Concrete Pumping, Inc. 6461 Downing St.	Construction Services Provider	10.38% Secured Bond		4.046	4.140	S
Denver, CO 80229 CAI Software, LLC	Provider of Specialized Enterprise	Member Units (16,339 shares)	_	4,046	4,140	September 1, 2021
36 Thurber Boulevard Smithfield, RI 02917	Resource Planning Software		3.71%	1,313	1,313	
5		12.00% Secured Debt	_	163	163	October 10, 2019
			-	1,476	1,476	
CJ Holding Company 3990 Rogerdale	Oil and Gas Equipment and Services	LIBOR Plus 5.50% (Floor 1.00%), Current Coupon 6.50%, Secured Debt				
Houston, TX 77042	O . IDW AD C.I	0.000/ 0	_	5,160	5,383	March 24, 2020
California Healthcare Medical Billing, Inc. 1121 East Washington Avenue	Outsourced Billing & Revenue Cycle Management	9.00% Secured Debt			<b></b>	0.1.45.004
Escondido, CA 92025 Cedar Bay Generation Company LP	Coal-Fired Cogeneration Plant	LIBOR Plus 5.00% (Floor 1.25%), Current	_	737	742	October 17, 2016
9640 Eastport Road Jacksonville, FL 32218	Ü	Coupon 6.25%, Secured Debt	_	1,374	1,380	April 23, 2020
Cengage Learning Acquisitions, Inc. 20 Channel Center Street Boston, MA 02210	Provider of Educational Print and Digital Services	LIBOR Plus 6.00% (Floor 1.00%), Current Coupon 7.00%, Secured Debt	_	9,925	10,004	March 31, 2020
Charlotte Russe, Inc. 575 Florida Street	Fast-Fashion Retailer to Young Women	LIBOR Plus 5.50% (Floor 1.25%), Current Coupon 6.75%, Secured Debt		10.611	10.471	M 22 2010
San Francisco, CA 94010 Clarius BIGS, LLC	Prints & Advertising Film Financing	15.00% PIK Secured Debt	_	10,611	10,471	May 22, 2019
311 N Robertson Blvd Beverly Hills, CA 90211	and g		_	3,039	1,385	January 5, 2015
		20.00% PIK Secured Debt	-	1,001	459	January 5, 2015
				4,040	1,844	
Compuware Corporation One Campus Martius Detroit, MI 48226	Provider of Software and Supporting Services	LIBOR Plus 5.25% (Floor 1.00%), Current Coupon 6.25%, Secured Debt	_	14,393	14,498	December 15, 2019
Covenant Surgical Partners, Inc. 401 Commerce Street Suite 600	Ambulatory Surgical Centers	8.75% Secured Debt				
Nashville, TN 37219	D 11 60 4 60	LIDOD N. ( 500/ (El. 1 000/) C.	_	9,500	9,548	August 1, 2019
CRGT, Inc. 11921 Freedom Drive, Suite 1000 Reston, VA 20190	Provider of Custom Software Development	LIBOR Plus 6.50% (Floor 1.00%), Current Coupon 7.50%, Secured Debt	_	11,677	11,716	December 18, 2020
CST Industries, Inc. 9701 Renner Boulevard - Suite 150	Storage Tank Manufacturer	LIBOR Plus 6.25% (Floor 1.50%), Current Coupon 7.75%, Secured Debt		,,,,,	<i>,</i> .	,
Lenexa, Kansas 66219	m 1 1 1m1 ' '		_	2,270	2,258	May 22, 2017
Datacom, LLC 100 Enterprise Boulevard	Technology and Telecommunications Provider	Member Units (717 units)				
Lafayette, Louisiana 70506		10.50% Secured Debt	4.18%	1,223	1,223	May 30, 2019
				1,893	1,893	May 30, 2019
Digital River, Inc.	Provider of Outsourced e-Commerce	LIBOR Plus 6.50% (Floor 1.00%), Current		1,893	1,093	
10380 Bren Road West Minnetonka, MN 55343		Coupon 7.50%, Secured Debt	_	12,810	12,903	February 12, 2021
ECP-PF: CT Operations, Inc. 35 Old Tavern Rd	Fitness Club Operator	LIBOR Plus 9.00% (Floor 1.00%), Current Coupon 10.00%, Secured Debt		1.050	1.050	Name
Orange, CT 06477-3450 East West Copolymer & Rubber, LLC	Manufacturer of Synthetic Rubbers	Warrants ( 455,820 equivalent shares)	_	1,858	1,858	November 26, 2019
5955 Scenic Highway Baton Rouge, LA. 70805-2044	•		3.40%	2,339	2,339	
		12.00% Secured Debt	_	10	10	October 17, 2019
			-	2,349	2,349	
Energy & Exploration Partners, LLC 100 Throckmorton St, Suite 1700	Oil & Gas Exploration and Production	LIBOR plus 6.75% (Floor 1.00%), Current Coupon 7.75%, Secured Debt		0.450		
Fort Worth, TX 76102 Evergreen Skills Lux S.á.r.l. (d/b/a Skillsoft) (5)	Technology-Based Performance	LIBOR Plus 8.25% (Floor 1.00%), Current	_	8,458	8,273	January 22, 2019
107 Northeastern Blvd. Nashua, NH 03062	Support Solutions	Coupon 9.25%, Secured Debt	_	10,342	10,308	April 28, 2022
		88				

Name and Address of Portfolio Company	Nature of Principal Business	Title of Securities Held by Us	Percentage of Class Held	Amortized Cost of Investment <sup>(1)</sup>	Fair Value of Investment	Maturity Date
Flavors Holdings, Inc. 300 Jefferson St.	Global Provider of Flavoring and Sweetening Products and Solutions	LIBOR Plus 5.75% (Floor 1.00%), Current Coupon 6.75%, Secured Debt				
Camden, NJ 08104	M 6 4 6 6 4 6	LIDOD DI S 000/ (El 1500/) C	_	8,420	8,523	April 3, 2020
Fram Group Holdings, Inc. 39 Old Ridgebury Road Danbury, CT 06810	Manufacturer of Automotive Maintenance Products	LIBOR Plus 5.00% (Floor 1.50%), Current Coupon 6.50%, Secured Debt	_	3,360	3,368	July 29, 2017
GST Autoleather, Inc. 20 Oak Hollow Dr Suite 300	Automotive Leather Manufacturer	LIBOR Plus 5.50% (Floor 1.00%), Current Coupon 6.50%, Secured Debt				
Southfield, MI 48033 Guerdon Modular Holdings, Inc.	Multi-Family and Commercial Modular	Common Stock (42,644 shares)	_	9,860	9,851	July 10, 2020
5556 Federal Way Boise, Idaho 83716	Construction Company	( ), ,	4.26%	2,748	2,754	
		11.00% Secured Debt	-	600	600	August 13, 2019
				3,348	3,354	
Guitar Center, Inc. 5795 Lindero Canyon Rd. Westlake Village, CA 91362	Musical Instruments Retailer	6.50% Secured Bond	_	11,013	10,470	April 15, 2019
Halcon Resources Corporation (5) 1000 Louisiana St., Suite 6700	Oil & Gas Exploration & Production	9.75% Unsecured Bond		2.599	2.115	February 2020
Houston, TX 77002 Hunter Defense Technologies, Inc. 30500 Aurora Road, Suite 100	Provider of Military and Commercial Shelters and Systems	LIBOR Plus 5.50% (Floor 1.00%), Current Coupon 6.50%, Secured Debt Date		2,588	2,115	July 15, 2020
Solon, OH 44139 ICON Health and Fitness, Inc.	Producer of Fitness Products	11.88% Secured Bond	_	5,744	5,865	August 5, 2019
1500 South 1000 West Logan, UT 84321	Floducei of Filliess Floducis	11.88% Secured Bolid	_	12,190	12,183	October 15, 2016
iEnergizer Limited (5) Mount Crevelt House, Bulwer Avenue	Provider of Business Outsourcing Solutions	LIBOR Plus 6.00% (Floor 1.25%), Current Coupon 7.25%, Secured Debt				
St. Sampson, Guernsey GY2 4LH		LIBOR Plus 6.00% (Floor 1.00%), Current	_	5,160	4,791	May 1, 2019
Indivior Finance, LLC 10710 Midlothian Turnpike, Suite 430 Richmond, VA 23235	Specialty Pharmaceutical Company Treating Opioid Dependence	Coupon 7.00%, Secured Debt	_	9,279	9,381	December 19, 2019
Inn of the Mountain Gods Resort and Casino 287 Carrizo Canyon Road Mescalero, New Mexico 88340	Hotel & Casino Owner & Operator	9.25% Secured Bond	_	10,528	10,024	November 30, 2020
iPayment, Inc. 126 East 56th Street	Provider of Merchant Acquisition	LIBOR Plus 5.25% (Floor 1.50%), Current Coupon 6.75%, Secured Debt				
New York, NY 10022 iQor US Inc. 335 Madison Avenue, 27th Floor	Business Process Outsourcing Services Provider	LIBOR Plus 5.00% (Floor 1.00%), Current Coupon 6.00%, Secured Debt	_	8,945	8,922	May 8, 2017
New York, NY 10017 IronGate Energy Services, LLC	Oil and Gas Services	11.00% Secured Bond	_	5,748	5,611	April 1, 2021
19500 State Highway 249, Suite 600 Houston, TX 77070	on and one services	1100/V Secured Boild	_	5,829	3,845	July 1, 2018
Jackson Hewitt Tax Service Inc. 3 Sylvan Way, Suite 301 Parsippany, NJ 07054	Tax Preparation Service Provider	LIBOR Plus 8.50% (Floor 1.50%), Current Coupon 10.00%, Secured Debt	_	7,294	7,287	October 16, 2017
Joerns Healthcare, LLC 5001 Joerns Dr.	Manufacturer and Distributor of Health Care Equipment & Supplies	LIBOR Plus 5.00% (Floor 1.00%), Current Coupon 6.00%, Secured Debt		,	,	
Stevens Point, WI 54481 John Deere Landscapes, LLC	Distributor of Landscaping Supplies	LIBOR Plus 4.00% (Floor 1.00%), Current	_	4,423	4,410	May 9, 2020
1060 Windward Ridge Parkway, Suite 170 Alpharetta, GA 30005	3	Coupon 5.00%, Secured Debt	_	7,602	7,602	December 23, 2019
Kadmon Pharmaceuticals, LLC 450 East 29th Street	Biopharmaceutical Company with a Hepatology Focus	9.75% Secured Debt				
New York, NY 10016 Kellermeyer Bergensons Services, LLC	Outsourced Janitorial Services to	LIBOR Plus 8.50% (Floor 1.00%), Current	_	5,000	5,000	December 17, 2016
3605 Ocean Ranch Blvd. Oceanside, CA 92056	Retail/Grocery Customers	Coupon 9.50%, Secured Debt	_	11,566	11,700	April 29, 2022
Keypoint Government Solutions, Inc. 1750 Foxtrail Drive Suite 120	Pre-Employment Screening Services	LIBOR Plus 6.50% (Floor 1.25%), Current Coupon 7.75%, Secured Debt		2226	2.226	N 1 12 2017
Loveland, CO 80538  Larchmont Resources, LLC 301 NW 63rd Street Suite 600	Oil & Gas Exploration & Production	LIBOR Plus 7.25% (Floor 1.00%), Current	_	2,226	2,226	November 13, 2017
Oklahoma City, OK 73116		Coupon 8.25%, Secured Debt	_	10,559	10,694	August 7, 2019
LJ Host Merger Sub, Inc. 8 Sound Shore Drive (Suite 303) Greenwich, CT 06830	Managed Services and Hosting Provider	LIBOR Plus 4.75% (Floor 1.25%), Current Coupon 6.00%, Secured Debt	_	5,332	5,296	December 13, 2019
		LIBOR Plus 8.75% (Floor 1.25%), Current Coupon 10.00%, Secured Debt	_	498	495	December 11, 2020
			· <del>-</del>	5,830	5,791	, 222
MAH Merger Corporation 312 North Orange Ave #C6	Sports-Themed Casual Dining Chain	LIBOR Plus 4.50% (Floor 1.25%), Current Coupon 5.75%, Secured Debt			· .	
Jupiter, FL 33458			_	1,384	1,388	July 19, 2019
		89				

Name and Address of Portfolio Company	Nature of Principal Business	Title of Securities Held by Us	Percentage of Class Held	Amortized Cost of Investment <sup>(1)</sup>	Fair Value of Investment	Maturity Date
MediMedia USA, Inc. 780 Township Line Road Yardley, PA 19067	Provider of Healthcare Media and Marketing	LIBOR Plus 6.75% (Floor 1.25%), Current Coupon 8.00%, Secured Debt	_	9,322	9,334	November 20, 2018
Milk Specialties Company 7500 Flying Cloud Drive, Suite 500 Eden Prairie, MN 55344	Processor of Nutrition Products	LIBOR Plus 6.25% (Floor 1.25%), Current Coupon 7.50%, Secured Debt	_	6,943	7,048	November 9, 2018
Minute Key, Inc. 4760 Walnut Street, Suite 105 Boulder, CO 80301	Operator of Automated Key Duplication Kiosks	10% Current / 2% PIK Secured Debt Date	_	1,194	1,194	September 19, 2019
Mood Media Corporation (5) 1703 W 5th St Suite 600 Austin, TX 78703	Provider of Electronic Equipment	LIBOR Plus 6.00% (Floor 1.00%), Current Coupon 7.00%, Secured Debt	_	12,385	12,331	May 1, 2019
New Media Holdings II LLC (5) 1345 Avenue of the Americas / 46th floor New York, New York 10105	Local Newspaper Operator	LIBOR Plus 6.25% (Floor 1.00%), Current Coupon 7.25%, Secured Debt	_	12,309	12,391	June 3, 2020
Nice-Pak Products, Inc. Two Nice-Pak Park Orangeburg, NY 10962-1376	Pre-Moistened Wipes Manufacturer	LIBOR Plus 6% (Floor 1.50%), Current Coupon 7.50%, Secured Debt	_	7,292	7,197	June 18, 2015
North American Lifting Holdings, Inc. 925 South Loop West Houston, TX 77054	Crane Service Provider	LIBOR Plus 4.50% (Floor 1.00%), Current Coupon 5.50%, Secured Debt	_	916	968	November 27, 2020
North Atlantic Trading Company, Inc. 5201 Interchange Way Louisville, KY 40229	Marketer/Distributor of Tobacco	LIBOR Plus 6.50% (Floor 1.25%), Current Coupon 7.75%, Secured Debt		12,411	12,291	January 13, 2020
Novitex Acquisition, LLC  1 Elmcroft Road  Stamford, CT 06926	Provider of Document Management Services	LIBOR Plus 6.25% (Floor 1.25%), Current Coupon 7.5%, Secured Debt		8,807	8,530	July 7, 2020
Panolam Industries International, Inc. 20 Progress Drive Shelton, CT 06484	Decorative Laminate Manufacturer	LIBOR Plus 6.25% (Floor 1.25%), Current Coupon 7.50%, Secured Debt		7,693	7,695	August 23, 2017
Paris Presents Incorporated 3800 Swanson Ct. Gurnee, IL 60031	Branded Cosmetic and Bath Accessories	Prime Plus 7.25% (Floor 3.25%), Current Coupon 10.50%, Secured Debt		7,352	7,500	December 31, 2021
Parq Holdings, LP (5) 595 Burrard Street Suite 700 Vancouver, British Columbia V7X 1SB	Hotel and Casino Operator	LIBOR Plus 7.50% (Floor 1.00%), Current Coupon 8.50%, Secured Debt		6,084	6,289	December 17, 2020
Permian Holdings, Inc. 2701 West Interstate 20 Odessa, TX 79766	Storage Tank Manufacturer	10.50% Secured Bond		5,573	3,787	January 15, 2018
Pernix Therapeutical Holdings, Inc. 10 North Park Place, Suite 201 Morristown, NJ 07960	Pharmaceutical Royalty - Anti-Migraine	12.00% Secured Bond		3,500	3,500	August 1, 2020
Peroxychem, LLC. 1735 Market Street Philadelphia, PA 19103	Chemical Manufacturer	LIBOR Plus 6.50% (Floor 1.00%), Current Coupon 7.5%, Secured Debt		9,888	9,953	February 28, 2020
Pike Corporation 100 Pike Way Mount Airy, NC 27030	Construction and Maintenance Services for Electric Transmission and Distribution Infrastructure	LIBOR Plus 8.50% (Floor 1.00%), Current Coupon 9.50%, Secured Debt		9,754	9,950	June 22, 2022
Polyconcept Financial B.V. 400 Hunt Valley Road	Promotional Products to Corporations and Consumers	LIBOR Plus 4.75% (Floor 1.25%), Current Coupon 6.00%, Secured Debt		5,880	5,875	June 28, 2019
New Kensington, PA 15068  Premier Dental Services, Inc. 530 South Main Street	Dental Care Services	LIBOR Plus 5.00% (Floor 1.00%), Current Coupon 6.00%, Secured Debt		4,973	4,554	November 1, 2018
Orange, CA 92868 Prowler Acquisition Corporation 1010 Lamar, Suite 1320 Houston TX 77002	Specialty Distributor to the Energy Sector	LIBOR Plus 4.50% (Floor 1.00%), Current Coupon 5.50%, Secured Debt	_	,	,	January 28, 2020
Houston, TX 77002  Ravago Holdings America, Inc. 1900 Summit Tower Boulevard, Suite 900 Orlando, FL 32810	Polymers Distributor	LIBOR Plus 4.50% (Floor 1.00%), Current Coupon 5.50%, Secured Debt		2,329 5,978	1,876 5,970	December 20, 2020
RCHP, Inc. 103 Continental Place, Suite 200 Brentwood, TN 37027	Region Non-Urban Hospital Owner/Operator	LIBOR Plus 9.50% (Floor 1.00%), Current Coupon 10.50%, Secured Debt	_	6,455	6,589	October 23, 2019
Recorded Books, Inc. 270 Skipjack Road Prince Frederick, MD 20678	Audiobook and Digital Content Publisher	LIBOR Plus 4.25% (Floor 1.00%), Current Coupon 5.25%, Secured Debt		4,259	4,232	January 31, 2020
Relativity Media, LLC 9242 Beverly Boulevard Suite 300	Full-scale Film and Television Production and Distribution	10.00% Secured Debt	_			
Beverly Hills, CA 90210		15.00% PIK Secured Debt		3,693 5,083	3,703 5,109	May 30, 2015 May 30, 2015
Renaissance Learning, Inc.	Technology-based K-12 learning	LIBOR Plus 7.00% (Floor 1.00%), Current	_	8,776	8,812	
2911 Peach Street, PO Box 8036 Wisconsin Rapids, WI 54495	solutions	Coupon 8.00%, Secured Debt	_	12,455	12,626	April 11, 2022
RGL Reservoir Operations, Inc. (5) 734 7th Avenue SW Suite 1600 Calgary, Alberta, Canada T2P 3P8	Oil & Gas Equipment & Services	LIBOR Plus 5.00% (Floor 1.00%), Current Coupon 6.00%, Secured Debt	_	3,869	3,017	August 13, 2021
		90				

			Percentage of Class Held	Amortized Cost of	Fair Value of	
Name and Address of Portfolio Company	Nature of Principal Business	Title of Securities Held by Us		Investment(1)	Investment	Maturity Date
RLJ Entertainment, Inc. 8515 Georgia Avenue, Suite 650 Silver Spring, MD 20910	Movie and TV Programming Licensee and Distributor	Prime Plus 8.75% (Floor .25%), Current Coupon 9.00%, Secured Debt	_	9,563	9,563	September 11, 2019
Sage Automotive Interiors, Inc 3 Research Dr., Suite 300 Greenville. SC 29607	Automotive Textiles Manufacturer	LIBOR Plus 8.00% (Floor 1.00%), Current Coupon 9.00%, Secured Debt	_	4,952	5,000	October 8, 2021
SCE Partners, LLC 401 Douglas Street, Suite 500	Hotel & Casino Operator	LIBOR Plus 7.25% (Floor 1.00%), Current Coupon 8.25%, Secured Debt		987		
Sioux City, IA 51101 Sorenson Communications, Inc.	Manufacturer of Communication	9.00% Secured Bond	_	987	1,000	August 14, 2019
4192 South Riverboat Road Salt Lake City, Utah 84123	Products for Hearing Impaired		_	9,244	9,030	October 31, 2020
Sotera Defense Solutions, Inc. 2121 Cooperative Way Suite 400 Herndon, VA 20171	Defense Industry Intelligence Services	LIBOR Plus 7.50% (Floor 1.50%), Current Coupon 9.00%, Secured Debt	_	3,560	3,324	April 21, 2017
Stardust Finance Holdings, Inc. 300 East John Carpenter Freeway Irving, TX 75062	Manufacturer of Diversified Building Products	LIBOR Plus 5.50% (Floor 1.00%), Current Coupon 6.50%, Secured Debt	_	2,438	2,500	March 13, 2022
		LIBOR Plus 9.50% (Floor 1.00%), Current Coupon 10.50%, Secured Debt	_	4,751	4,769	March 13, 2023
				7,189	7,269	
Symphony Teleca Services, Inc. 636 Ellis St. Mountain View, CA 94043	Outsourced Product Development	LIBOR Plus 4.75% (Floor 1.00%), Current Coupon 5.75%, Secured Debt	_	5,873	5,895	August 7, 2019
Synagro Infrastructure Company, Inc. 435 Williams Court Suite 100	Waste Management Services	LIBOR Plus 5.25% (Floor 1.00%), Current Coupon 6.25%, Secured Debt		ŕ	,	
Baltimore, MD 21220 TeleGuam Holdings, LLC	Cable and Telecom Services Provider	LIBOR Plus 7.50% (Floor 1.25%), Current	_	2,693	2,623	August 22, 2020
624 North Marine Corps Drive Tamuning, Guam 96913		Coupon 8.75%, Secured Debt	_	3,020	3,000	June 10, 2019
Templar Energy, LLC 4727 Gaillardia Parkway, Suite 200 Oklahoma City, OK 73142	Oil & Gas Exploration & Production	LIBOR Plus 7.50% (Floor 1.00%), Current Coupon 8.50%, Secured Debt	_	2,980	2,054	November 25, 2020
Tervita Corporation (5) 500, 140-10th Avenue SE	Oil and Gas Environmental Services	LIBOR Plus 5.00% (Floor 1.25%), Current Coupon 6.25%, Secured Debt		1,034	947	
Calgary, Alberta T2G 0R1 The Topps Company, Inc. One Whitewall Street	Trading Cards & Confectionary	LIBOR Plus 6.00% (Floor 1.25%), Current Coupon 7.25%, Secured Debt	_	ŕ		May 15, 2018
New York, NY 10004 Therakos, Inc. 1001 US Route 202	Immune System Disease Treatment	LIBOR Plus 5.75% (Floor 1.25%), Current Coupon 7%, Secured Debt	_	980	976	October 2, 2018
Raritan, NJ 08869 TOMS Shoes, LLC	Global Designer, Distributor, and	LIBOR Plus 5.50% (Floor 1.00%), Current	_	1,431	1,443	December 27, 2017
5404 Jandy Place Los Angeles, CA 90066	Retailer of Casual Footwear	Coupon 6.50%, Secured Debt	-	4,532	4,644	October 30, 2020
Travel Leaders Group, LLC 3033 Campus Drive Suite W320 Plymouth, MN 55441	Travel Agency Network Provider	LIBOR Plus 6.00% (Floor 1.00%), Current Coupon 7.00%, Secured Debt	_	8,291	8,340	December 5, 2018
USJ-IMECO Holding Company, LLC 5690 Three Notched Rd, Suite 200 Crozet, VA 22932	Marine Interior Design and Installation	LIBOR Plus 6.00% (Floor 1.00%), Current Coupon 7.00%, Secured Debt	_	7,906	7,907	April 16, 2020
Vantage Oncology, LLC 1500 Rosecrans Avenue Suite 400	Outpatient Radiation Oncology Treatment Centers	9.50% Secured Bond				
Manhattan Beach, CA 90266 Vision Solutions, Inc.	Provider of Information Availability	LIBOR Plus 4.50% (Floor 1.50%), Current	_	12,092	12,069	June 15, 2017
15300 Barranca Parkway Irvine, CA 92618	Software	Coupon 6.00%, Secured Debt  LIBOR Plus 8.00% (Floor 1.50%), Current	_	1,361	1,355	July 23, 2016
		Coupon 9.50%, Secured Debt	_	870	871	July 23, 2017
Volusion, LLC	Provider of Online Software-as-a-	10.50% Secured Debt		2,231	2,226	
1835 Kramer Ln Ste A100 Austin, TX 78758	Service eCommerce Solutions	10.50% Secured Debt	_	6,784	6,784	January 24, 2020
		Member Units (2,090,001 shares)	3.40%	6,000	6,000	
		Warrants (407,408 equivalent shares)	0.66%	600	600	
				13,384	13,384	
Worley Claims Services, LLC 303 Timber Creek Hammond, LA 70403	Insurance Adjustment Management and Services Provider	LIBOR Plus 8.00% (Floor 1.00%), Current Coupon 9.00%, Secured Debt		6.422	6516	Octobor 21, 2020
YP Holdings LLC 2247 Northlake Parkway	Online and Offline Advertising Operator	LIBOR Plus 6.75% (Floor 1.25%), Current	_	6,423	6,516	October 31, 2020
Tucker, GA 30084		Coupon 8.00%, Secured Debt	_	2,746	2,778	June 4, 2018
Sub-Total Affiliate Investments				\$ 646,600	\$ 635,767	
Total Investments				\$ 669,766	\$ 659,866	

- (1) The cost of the investment represents amortized cost which is net of repayments and adjusted for the amortization of premiums and/or accretion of discounts, as applicable.
- (2) Control investments are defined by the 1940 Act as investments in which more than 25% of the voting securities are owned or where the ability to nominate greater than 50% of the board representation is maintained.
- (3) Affiliate investments are defined by the 1940 Act as investments in which between 5% and 25% of the voting securities are owned, or an investment in an investment company's investment adviser, and the investments are not classified as Control investments.
- (4) Non-Control/Non-Affiliate investments are defined by the 1940 Act as investments that are neither Control investments nor Affiliate investments.
- (5) The investment is not a qualifying asset under Section 55(a) of the 1940 Act. A BDC may not acquire any asset other than qualifying assets unless, at the time the acquisition is made, qualifying assets represent at least 70% of the BDC's total assets. As of March 31, 2015, approximately 8.7% of the Company's investments were considered non-qualifying.

None of the investments in portfolio companies represents greater than 5.0% of our total assets as ofMarch 31, 2015. One portfolio company, in which we had two investments, Clarius BIGS, LLC, was on non-accrual status as of March 31, 2015.

### MANAGEMENT

Our business and affairs are managed under the direction of our board of directors. The responsibilities of the board of directors include, among other things, the oversight of our investment activities, the quarterly valuation of our assets, oversight of our financing arrangements and corporate governance activities. The board of directors currently has a pricing committee, an audit committee, a nominating and corporate governance committee and a conflicts committee, and may establish additional committees from time to time as necessary. Each director will serve until the next annual meeting of stockholders and until his or her successor is duly elected and qualifies. Although the number of directors may be increased or decreased, a decrease will not have the effect of shortening the term of any incumbent director. Any director may resign at any time and may be removed only for cause by the stockholders upon the affirmative vote of at least two-thirds of all the votes entitled to be cast generally in the election of directors. The notice of any special meeting called for the purpose of removing a director will indicate that the purpose, or one of the purposes, of the meeting is to determine if the director shall be removed.

A vacancy created by an increase in the number of directors or the death, resignation, removal, adjudicated incompetence or other incapacity of a director may be filled only by a vote of a majority of the remaining directors.

## **Board of Directors and Officers**

Our board of directors consists of five members, a majority of whom are not "interested persons" as defined in Section 2(a)(19) of the 1940 Act. We refer to these individuals as our independent directors. Members of our board of directors are elected annually at our annual meeting of stockholders. We are prohibited from making loans or extending credit, directly or indirectly, to our directors or officers under section 402 of the Sarbanes-Oxley Act.

#### Directors

Information regarding our board of directors is set forth below. We have divided the directors into two groups — independent directors and interested directors. The biographical information the members of our board of directors below includes the directorships, if any, held by such director in any public company or registered investment company in the past five years.

Name <sup>(1)</sup>	Age	Director Since	Expiration of Current Term
Interested Directors			
Curtis L. Hartman <sup>(2)</sup>	42	2013	2015
Sherri W. Schugart	49	2014	2015
Independent Directors			
Gregory R. Geib	49	2013	2015
John O. Niemann, Jr.	58	2012	2015
Peter Shaper	49	2012	2015

(1) The address of each of our directors, with the exception of Curtis L. Hartman, is c/o HMS Income Fund, Inc., 2800 Post Oak Boulevard, Suite 5000, Houston, Texas 77056-6118. The address for Mr. Hartman is c/o Main Street Capital Corporation, 1300 Post Oak Blvd., Suite 800, Houston, Texas 77056-6118.

(2) Pursuant to the terms of the Sub-Advisory Agreement, and for so long as the Sub-Adviser acts as our Sub-Adviser, whether pursuant to the Sub-Advisory Agreement or otherwise, the Sub-Adviser may select a nominee who will be nominated to serve as a member of our board of directors and such nominee will be subject to the fiduciary duties under applicable law. Our Sub-Adviser has nominated Mr. Hartman, who is considered an "interested person" because of his affiliation with Main Street.

## Officers

All of our officers are employees of our Adviser. The following persons serve as our officers in the following capacities:

Name	Age	Position(s) Held with the Company	Officer Since
Ryan T. Sims	43	Chief Financial Officer and Secretary	2011
David M. Covington	41	Chief Accounting Officer and Treasurer	2015
Susan Dudley	46	Chief Compliance Officer	2011

## Biographical Information

#### Interested Directors:

Curtis L. Hartman. Mr. Hartman, an interested director since July 1, 2013, has served as the Chief Credit Officer and a Senior Managing Director of Main Street since August 2011. Mr. Hartman is also the C hairman of Main Street's credit committee. Previously, Mr. Hartman served as one of Main Street's Senior Vice Presidents from October 2007 to August 2011. From April 2000, Mr. Hartman has served as a Managing Director and in other executive positions of several Main Street predecessor funds and entities, which are now subsidiaries of Main Street, including the general partner of Main Street Mezzanine Fund, LP, Main Street Mezzanine Management, LLC, the general partner of Main Street Capital II, LP, Main Street Capital II GP, LLC, and Main Street Capital Partners, LLC. From December 1999 to April 2000, Mr. Hartman was an investment professional for Sterling City Capital, LLC. Concurrently with joining Sterling City Capital, he joined United Glass Corporation, a Sterling City Capital portfolio company, as Director of Corporate Development. Prior to joining Sterling City Capital, Mr. Hartman was a Manager with PricewaterhouseCoopers LLP, in its M&A/Transaction Services group. Prior to that, he was employed as a Senior Auditor by Deloitte & Touche LLP. Mr. Hartman is a graduate of The University of Texas at Austin – McCombs School of Business, and is a

We believe Mr. Hartman is qualified to serve on our board of directors because of his intimate knowledge of BDCs gained through his day-to-day leadership as the Chief Credit Officer and a Senior Managing Director of Main Street, along with his extensive experience in tax, accounting, mergers and acquisitions, corporate governance and finance.

Sherri W. Schugart. Ms. Schugart joined Hines in 1995. Ms. Schugart serves as our Chairman, President and Chief Executive Officer and is also the President and Chief Executive Officer of our Adviser. Ms. Schugart also serves as the President and Chief Executive Officer of Hines Global REIT and Hines REIT and their respective advisors, as well as the Hines US Office Core Fund (the "Core Fund"), a private fund. Additionally, since September 2013, Ms. Schugart has served as President and Chief Executive Officer for Hines Global REIT II and the general partner of its advisor. Ms. Schugart holds similar positions with several related Hines entities. Ms. Schugart served as the Chief Operating Officer for Hines Global REIT, Hines REIT and the Core Fund and the general partner of our Adviser as well as the advisers of Hines Global REIT and Hines REIT from November 2011 through March 2013. Prior to that time, Ms. Schugart served as the Chief Financial Officer for Hines Global REIT and the general partner of its advisor from inception of Hines Global REIT in December 2008 through October 2011. Ms. Schugart also served as the Chief Financial Officer of Hines REIT and the general partner of its advisor from August 2003 through October 2011 and as the Chief Financial Officer of the Core Fund, Hines REIT and Hines Global REIT from July 2004 through October 2011. Ms. Schugart served as the Chief Financial Officer of the Core Fund, Hines REIT and Hines Global REIT from July 2004 through October 2011. Ms. Schugart served as the Chief Financial Officer of the Core Fund, Hines REIT and Hines Global REIT from July 2004 through October 2011. Ms. Schugart served as the Chief Financial Officer of the Core Fund, Hines REIT and Hines Global REIT from July 2004 through October 2011. Ms. Schugart served as the Chief Financial Officer of the Core Fund, Hines REIT and Hines Global REIT from July 2004 through October 2011. Ms. Schugart served as the Chief Financial Officer of the Core Fund, Hines Reit and Hines Global REIT from July 2004 th

We believe Ms. Schugart is qualified to serve on our board of directors because of her business experience as our Chief Executive Officer and as President and Chief Executive Officer of Hines Global REIT, Hines Global REIT II, and Hines REIT, along with her substantial experience in private equity, real estate acquisitions and dispositions and finance.

# Independent Directors:

Gregory R. Geib. Mr. Geib has served as an independent director since July 1, 2013. Mr. Geib has been the President and Chief Executive Officer of Windsor Foods since July 2005, where he has led the growth and development of the business from a \$40 million regional

manufacturer and marketer to a \$900 million consumer products business with leading brands. Mr. Geib has a strong operating background, which includes new product and brand launches, plant startups and closures, and the development of strategic partner relationships. In addition, Mr. Geib has extensive financial and transactional experience. He has led multiple acquisitions and divestitures of different business units while at Windsor Foods. Prior to joining Windsor Foods, from September 1993 to June 1998, Mr. Geib served as the Executive Vice President of PGI International, a manufacturer of specialty valves and safety equipment. From 1989 to 1991, Mr. Geib was employed by the General Electric Company. Mr. Geib received his Masters of Business Administration from the J.L. Kellogg Graduate School of Management, Northwestern University, and graduated cum laude from the Wharton School, University of Pennsylvania with a Bachelors of Science in Economics.

We believe Mr. Geib is qualified to serve on our board of directors because of his strong operating background, including his development of strategic partner relationships, in addition to his extensive financial and transactional experience.

John O. Niemann, Jr. Mr. Niemann served as a director and Chairman of the Audit Committee of Gateway Energy Corporation from June 2010 until December 2013 (when the company went private). Additionally, since August 2014, Mr. Niemann has served as a director and Chairman of the Audit Committee of Hines Global REIT II. Since June 2013, he has served as a Managing Director of Andersen Tax LLC ("WTAS LLC"). He is also the President and Chief O perating O fficer of Arthur Andersen LLP, and has been since 2003. He previously served on the administrative board of Arthur Andersen LLP and on the board of partners of Andersen Worldwide. He began his career at Arthur Andersen LLP in 1978 and has served in increasing responsibilities in senior management positions, since 1992. Mr. Niemann has served on the board of directors of many Houston area non-profit organizations, including Strake Jesuit College Preparatory School (past chair of the board), The Regis School of the Sacred Heart (past chair of the board), The Houston Symphony, The University of St. Thomas, The Alley Theatre and Taping for the Blind, Inc. He graduated with a bachelor of arts in managerial studies (magna cum laude) and a masters in accounting from Rice University and received a juris doctor (summa cum laude) from the South Texas College of Law.

We believe Mr. Niemann's significant experience in the public accounting industry including 35 years in various capacities at Arthur Andersen LLP makes him well qualified to serve as one of our directors. Drawing on this experience, Mr. Niemann is able to provide valuable insights regarding our investment strategies, internal controls, and financial reporting. In addition, through his experience serving on the board of directors of another public company, Mr. Niemann has previous experience in the requirements of serving on a public company board.

Peter Shaper. Mr. Shaper has been an independent director since May 30, 2012. Prior to founding Greenwell Energy Solutions in 2012, Mr. Shaper served as the Chief Executive Officer of CapRock Communications where he led its acquisition from McLeod in 2002 through to its sale to Harris Corporation in 2011. CapRock is a global satellite communications provider serving the energy, government and maritime industries. During his tenure, CapRock grew from a primarily domestic player with \$30 million in revenue to the leading global player in its market with over \$600 million in revenue. Mr. Shaper is also a founding partner of Houston-based private equity group Genesis Park. Genesis Park focuses on buyouts, partnering strategies with public corporations and growth financing bringing each company capital, commercial execution capabilities and a depth of experience in mergers and acquisitions. Previously, Mr. Shaper was the P resident of Donnelley Marketing, a division of First Data Corporation. He was directly responsible for the turnaround of the \$100 million revenue database marketing company which led to a successful sale to a strategic buyer. In 1996, Mr. Shaper helped found the Information Management Group ("IMG"), as its Executive Vice President of Operations and CFO. IMG grew to more than \$600 million in revenue during his tenure. Prior to joining IMG, Mr. Shaper was with a Dallas-based private equity firm where he was responsible for investments in numerous technology-oriented companies, as well as assisting those companies with developing long-term strategies and financial structures. Mr. Shaper also has several years of experience with the international consulting firm McKinsey & Company. Mr. Shaper holds a Master of Business Administration degree from Harvard University and a Bachelor of Science in Engineering from Stanford University. Mr. Shaper currently serves on the board of directors of Greenwell Energy Solutions, Genesis Park, ipDatatel and Hines Global REIT as well as the non-profit boards of Lemonad

We believe Mr. Shaper's significant experience as a senior executive officer of sophisticated companies, such as Greenwell Energy Solutions, CapRock Communications, Inc., Genesis Park LP and Donnelley Marketing/First Data Corporation, as well as his experience founding and leading IMG, make him well qualified to serve on our board of directors.

## Officers (who are not directors):

Ryan T. Sims. Mr. Sims joined Hines in August 2003. Mr. Sims serves as our Chief Financial Officer and Secretary. Mr. Sims is also the Chief Financial Officer and Secretary of the general partner of our Adviser. Mr. Sims has also served as the Chief Financial Officer and Secretary for Hines Global REIT and the general partner of its adviser since November 2011 and as the Chief Financial Officer and Secretary of Hines REIT, the general partner of its adviser and the Core Fund since November 2011 and as the Chief Financial Officer and Secretary for Hines Global REIT II and the general partner of its Advisor since September 2013. Mr. Sims holds similar positions with several related Hines entities. In these positions, Mr. Sims is responsible for the oversight of financial operations, equity and debt financing activities, investor relations, accounting, financial reporting, tax, legal, compliance and administrative functions in the U.S. and internationally. Prior to this time, Mr. Sims served as the Chief Accounting Officer for Hines Global REIT and the general partner

of its adviser since their inception in December 2008. Mr. Sims also served as the Chief Accounting Officer for Hines REIT, the general partner of its adviser and the Core Fund since April 2008. In these roles, he was responsible for the oversight of the accounting, financial reporting and SEC reporting functions, as well as the Sarbanes-Oxley compliance program in the United States and internationally. He was also responsible for establishing the companies' accounting policies and ensuring compliance with those policies in the U.S. and internationally. He has also previously served as a Senior Controller for Hines REIT and the general partner of its adviser from August 2003 to April 2008 and the Core Fund from July 2004 to April 2008. Prior to joining Hines, Mr. Sims was a manager in the audit practice of Arthur Andersen LLP and Deloitte & Touche LLP, serving clients primarily in the real estate industry. He holds a Bachelor of Business Administration degree in Accounting from Baylor University and is a certified public accountant.

David M. Covington. Mr. Covington joined Hines in May 2006. Mr. Covington serves as Chief Accounting Officer and Treasurer for us and the general partner of our Adviser. Mr. Covington also serves as the Chief Accounting Officer and Treasurer for the Core Fund. In these positions, Mr. Covington is responsible for the oversight of the treasury, accounting, financial reporting and SEC reporting functions. He is also responsible for establishing the companies' accounting policies and ensuring compliance with those policies. Mr. Covington previously served as Senior Controller for the Core Fund from July 2010 to November 2011 and Controller for the Core Fund from May 2006 to July 2010. Prior to joining Hines, Mr. Covington spent four years at Ernst & Young LLP in the audit practice and most recently, was Corporate Controller of an IT Services firm. He graduated from the University of Texas at Austin with a Bachelor of Business Administration and Master of Professional Accounting and is a certified public accountant.

Susan Dudley. Ms. Dudley joined Hines in 2005. Ms. Dudley serves as our Chief Compliance Officer, and she is the Chief Compliance Officer of the general partner of our Adviser. She is also the Chief Compliance Officer for Hines Securities, Inc. In these roles, she is responsible for overseeing the day-to-day compliance activities, including developing, maintaining and testing supervisory policies and procedures, monitoring new regulatory mandates and requirements, and developing training and education programs. Ms. Dudley also served as Controller and Financial Operations Principal for Hines Securities, Inc., from April 2005 to November 2008. Prior to joining Hines Securities, Inc., she was the C hief F inancial Officer for Btek Group, LP from June 2002 to December 2004. Prior to that, Ms. Dudley served as the controller for California Tan, Inc. and Diamond Geophysical Service Corp. Ms. Dudley also spent four years at Arthur Andersen in the audit department. She graduated from Pepperdine University with a B.S. in Accounting and is a certified public accountant. Ms. Dudley holds her Series 7, 24, 28 and 79 securities licenses and the Certified Regulatory Compliance Professional designation from the FINRA Institute at Wharton.

## Board Leadership Structure and Role in Risk Oversight

Through its direct oversight role, and indirectly through its committees, the board of directors performs a risk oversight function for the Company consisting f the following activities: (1) at regular and special board meetings, and on an ad hoc basis as needed, receiving and reviewing reports related to the performance and operations of the Company, our Advisers and our Dealer Manager; (2) reviewing and approving, as applicable, the compliance policies and procedures of the Company; (3) reviewing investment strategies, techniques and the processes used to manage related risks; (4) meeting with representatives of, or reviewing reports prepared by or with respect to, key service providers, including the investment adviser, administrator, distributor, transfer agent, custodian and independent registered public accounting firm of the Company, to review and discuss the activities of the Company and to provide direction with respect thereto; (5) reviewing periodically, and at least annually, the Company's fidelity bond, directors and officers, and errors and omissions insurance policies and such other insurance policies as may be appropriate; and (6) overseeing the Company's accounting and financial reporting processes, including supervision of the Company's independent registered public accounting firm to ensure that they provide timely analyses of significant financial reporting and internal control issues.

The board of directors also performs its risk oversight responsibilities with the assistance of the Company's Chief Compliance Officer. The board of directors receives a quarterly and annual report from the Chief Compliance Officer, who reports on the Company's compliance with applicable securities laws and its internal compliance policies and procedures. In addition, the Company's Chief Compliance Officer prepares a written report annually evaluating the adequacy and effectiveness of the compliance policies and procedures of the Company and certain of its service providers. The Chief Compliance Officer's report, which is reviewed by the board of directors, addresses at a minimum: (1) the operation and effectiveness of the compliance policies and procedures of the Company and certain of its service providers since the last report; (2) any material changes to such policies and procedures since the last report; (3) any recommendations for material changes to such policies and procedures as a result of the Chief Compliance Officer's annual review; and (4) any compliance matter that has occurred since the date of the last report about which the board of directors would reasonably need to know to oversee the Company's compliance activities and risks. The Chief Compliance Officer also meets separately in executive session with the independent directors at least once each year. In addition to compliance reports from the Company's Chief Compliance Officer, the board of directors also receives reports from legal counsel to the Company regarding regulatory compliance and governance matters.

Ms. Schugart has served as our P resident and C hief E xecutive O fficer since March 15, 2013, and was appointed as C hairman of our board of directors on February 28, 2014. Ms. Schugart is an "interested person" of the Company as defined in Section 2(a)(19) of the 1940 Act due to her current and former positions with Hines and its affiliated entities. Our board of directors believes that, due to her tenure as our C hief E xecutive O fficer, Ms. Schug

art is the director with the most knowledge of the Company's business strategy and is best situated to serve asC hairman of our board of directors.

Our Charter, as well as regulations governing BDCs generally, requires that a majority of the board of directors be persons other than "interested persons" of the Company, as defined in Section 2(a)(19) of the 1940 Act. The board of directors does not currently have a lead independent director. Our board of directors believes that its current leadership structure, which places significant responsibilities on committees led by independent directors, is the optimal structure for the Company at this time because it allows the Company's directors to exercise informed and independent judgment, and allocates areas of responsibility among committees of independent directors and the full board of directors in a manner that enhances effective oversight. The board of directors is of the opinion that having a majority of independent directors is appropriate and in the best interest of the Company's stockholders, but also believes that having interested persons serve as directors brings both corporate and financial viewpoints that are significant elements in its decision-making process. Our board of directors will review its leadership structure periodically to ensure that the leadership structure remains appropriate and will make changes if and when it determines such changes are necessary or proper.

During 2014, our board of directors met nine times, and no director attended fewer than 80% of the aggregate of all meetings held by our board of directors and the committees on which the director served. We encourage, but do not require, our directors to attend the annual meeting of our board of directors.

## Committees of the Board of Directors

The four standing committees of our board of directors are: the Pricing Committee, the Audit Committee, the Nominating and Corporate Governance Committee and the Conflicts Committee. You may obtain copies of the charters for each of the Audit Committee, the Nominating and Corporate Governance Committee and the Conflicts Committee from our website at <a href="https://www.hinessecurities.com/bdcs/hms-income-fund/corporate-governance/">https://www.hinessecurities.com/bdcs/hms-income-fund/corporate-governance/</a>. Each of the Audit, Nominating and Corporate Governance and Conflicts committees has three members and are composed entirely of independent directors.

The board of directors has not established a standing compensation committee because the executive officers of the Company do not receive any direct compensation from the Company. The board of directors, as a whole, participates in the consideration of director compensation and decisions on director compensation are based on a review of data of comparable BDCs.

## Pricing Committee

We are prohibited from selling shares of our Common Stock at a price below current NAV, exclusive of any distributing commission or discount. The Pricing Committee is responsible for assisting the board of directors in ensuring that the shares sold in our continuous Offering that are effected at weekly closings do not contravene this restriction. The Pricing Committee considers various factors, including the valuations of our investment portfolio provided by our Advisers in determining whether the standard has been met. Ms. Schugart and Mr. Hartman currently serve as the members of our Pricing Committee.

#### Audit Committee

The Audit Committee assists the board of directors in overseeing:

- the integrity of our financial statements and other information to be provided to our stockholders;
- our compliance with legal and regulatory requirements;
- •the independent auditors' qualifications and independence;
- the performance of our risk management function and independent auditors;
   and
- our systems of disclosure controls and procedures and internal controls over financial reporting.

Messrs. Geib, Niemann and Shaper serve as the members of our Audit Committee, and Mr. Niemann serves as the C hairman of the Audit Committee. Our board of directors has determined that each of the members of the Audit Committee meets the independence standards established by the SEC for audit committees and is not an "interested person" for purposes of the 1940 Act. In addition, our board of directors has determined that Mr. Niemann is an "audit committee financial expert" as defined by Item 407(d)(5) (ii) of Regulation S-K promulgated under the Exchange Act. Unless otherwise determined by the board of directors, no member of the committee may serve as a member of the Audit Committee of more than two other public companies.

During 2014, the Audit Committee was comprised of three members and held five meetings. All of the members of this committee attended the meetings except one meeting which was attended by two of the three committee members.

## Nominating and Corporate Governance Committee

The Nominating and Corporate Governance Committee, in performing its duties:

- assists our board of directors in identifying individuals qualified to become members of our board of directors;
- •recommends candidates to our board of directors to fill vacancies on the board of directors and to stand for election by the stockholders at the annual meeting;
- recommends committee assignments for directors to the full board of directors;
- recommends a successor to the Company's Chief Executive Officer when a vacancy occurs:
- periodically assesses the performance of our board of directors;
- •reviews and recommends appropriate corporate governance policies and procedures to our board of directors;
- •reviews and monitors our code of business conduct and ethics for senior executive and financial officers, and any other corporate governance policies and procedures we may have from time to time.

Messrs. Geib, Niemann and Shaper serve as the members of our Nominating and Corporate Governance Committee, and Mr. Geib serves as the Chairman of the Nominating and Corporate Governance Committee. Our board of directors has determined that each member of our Nominating and Corporate Governance Committee meets the independence standards established by the SEC for governance committees and is not an "interested person" for purposes of the 1940 Act.

Among the criteria the committee uses in evaluating the suitability of individual nominees for our board of directors (whether such nominations are made by management, a stockholder or otherwise), the committee considers each nominee's:

- personal and professional integrity, experience and skills:
- •ability and willingness to devote the time and effort necessary to be an effective board member;
- commitment to acting in our best interests and the best interests of our stockholders

The committee also gives consideration to the diversity of the board of directors in terms of having an appropriate mix of experience, education and skills, the requirements contained in our Charter and each nominee's ability to exercise independence of thought, objective perspective and mature judgment and understand our business operations and objectives.

If the board of directors determines to seek additional directors for nomination, the Nominating and Corporate Governance Committee considers whether it is advisable to retain a third-party search firm to identify candidates. During 2014, the committee paid no fees to third-parties to assist in identifying or evaluating potential nominees. The Nominating and Corporate Governance Committee also considers nominees timely submitted by stockholders under and in accordance with the provisions of our bylaws. A stockholder's notice must set forth specified information as to each person whom the stockholder proposes to nominate for election to the board of directors, including all information relating to such person that is required to be disclosed in solicitations of proxies for election of directors in an election contest, or is otherwise required, by Regulation 14A under the Exchange Act (including such person's written consent to being named in the proxy statement as a nominee and to serve as a director if elected). The Nominating and Corporate Governance Committee will consider all such nominees and will take into account all factors the committee determines are relevant, including the factors summarized above. See "Advance Notice Provisions for Stockholder Nominations and Stockholder Proposals."

During 2014, the Nominating and Corporate Governance Committee was comprised of three members and heldsix meetings. All of the members of this committee attended the meetings except for two meetings which were attended by two of the three committee members.

# Conflicts Committee

Messrs. Geib, Niemann and Shaper serve as the members of our Conflicts Committee, and Mr. Shaper serves as the Chairman of the Conflicts Committee. The Conflicts Committee reviews and approves specific matters that the board of directors believes may involve conflicts of interest to determine whether the resolution of the conflict of interest is fair and reasonable to us and our stockholders. The Conflicts Committee is responsible for reviewing and approving the terms of all transactions between us, on the one hand, and our Adviser, our Sub-Adviser, Hines or any member of our board of directors, or any of their respective affiliates, on the other hand including the annual renewal of the Investment Advisory Agreement, the Sub-Advisory Agreement and the Dealer Manager agreement between us and our Dealer Manager. The Conflicts Committee is also responsible for reviewing and approving each purchase or lease by us of property from an affiliate or purchase or lease by an affiliate from us. The Conflicts Committee is responsible for reviewing our Advisers' performance and the fees and expenses paid by us to our Advisers and any of their respective affiliates. The review of such fees and expenses is required

to be performed with sufficient frequency, but at least annually, to determine that the expenses incurred are in the best interest of our stockholders.

During 2014, the Conflicts Committee was comprised of three members and heldnine meetings, and took action through one unanimous written consent. All of the members of this committee attended the meetings except four meetings which were attended by two of the three members.

## **Compensation of Officers**

We currently have no employees. Our Adviser, with the assistance of our Sub-Adviser, performs our day-to-day management functions. Our executive officers are all employees of the Adviser. We do not pay any of these individuals for serving in their respective positions. See "Investment Advisory and Administrative Services Agreement" and "Certain Relationships and Related Transactions" for a discussion of fees and expenses payable to our Advisers and their respective affiliates.

## **Compensation of Directors**

Prior to holding our initial closing, our directors were not entitled to compensation. Subsequent to holding our initial closing in September 2012, our directors who do not also serve in an executive officer capacity for us, our Adviser or our Sub-Adviser received compensation as described below.

Our independent directors are entitled to an annual fee of \$30,000, and a fee of \$2,500 for each meeting of the board of directors attended in person, \$1,000 for each committee meeting attended in person on a day when the board of directors meeting was held, \$2,500 for each committee meeting attended in person on a day when no board of directors meeting was held, and \$500 for each board of directors or committee meeting attended via teleconference. We do not pay compensation to our interested directors.

Additionally, the Chairmen of our committees of the board of directors are entitled to the following amounts:

- •\$10,000 to the Chairman of the Audit Committee of the board of directors:
- •\$5,000 to the Chairman of the Conflicts Committee of the board of directors; and
- •\$5,000 to the Chairman of the Nominating and Corporate Governance Committee of the board of directors.

We reimburse all of our directors for reasonable out-of-pocket expenses incurred in connection with their service on the board of directors.

The following table sets forth information regarding compensation of our directors during the fiscal year ended December 31, 2014.

## 2014 DIRECTOR COMPENSATION

Name of Director	Earned or in Cash	tock vards	Option Awards	Pla	Non-Equity Incentive an Compensation	C	hange in Pension Value and Non- Qualified Deferred Compensation Earnings	All Other Compensation	Tot	al Compensation
Interested Directors:										
Curtis L. Hartman	\$ _	\$ _	\$ _	\$	_	\$	_	\$ _	\$	_
Sherri W. Schugart	_	_	_		_		_	_		_
Independent Directors:										_
Gregory R. Geib	54,011	_	_		_		_	_		54,011
John O. Niemann, Jr.	65,989	_	_		_		_	_		65,989
Peter Shaper	53,000	_	_		_		_	_		53,000

# PORTFOLIO MANAGEMENT

We are managed by HMS Adviser, a private investment management firm that is registered as an investment adviser under the Advisers Act. Our Adviser, which is an indirect wholly owned affiliate of Hines, oversees the management of our activities and is responsible for making investment decisions with respect to and providing day-to-day management and administration of our investment portfolio. Pursuant to the Sub-Advisory Agreement among us, HMS Adviser, Main Street and MSC Adviser, MSC Adviser acts as our investment sub-adviser to identify, evaluate, negotiate and structure prospective investments, make investment and portfolio management recommendations for approval by our Adviser, monitor our investment portfolio and provide certain ongoing administrative services to o

ur Adviser. All new investments are required to be approved by the investment committee of our Adviser, which is led by Mr. Palomo, who serves as a director and member of the investment committee for HMS Adviser. For more information regarding the business experience of Mr. Palomo see "— Our Investment Adviser." The members of the investment committee receive no direct compensation from us. Such members may be employees or partners of our Adviser and may receive compensation or profit distributions from our Adviser.

## **Our Investment Adviser**

Our Adviser is a Texas limited partnership formed on April 13, 2012 that is registered as an investment adviser under the Advisers Act. Our Adviser has limited operating history and experience managing a BDC. Our Adviser is wholly owned by Hines. Hines is indirectly owned and controlled by Gerald D. Hines and Jeffrey C. Hines. The principal executive offices of HMS Adviser are located at 2800 Post Oak Boulevard, Suite 5000, Houston, Texas 77056-6118. See "Investment Objective and Strategies — About Our Sponsor" for additional information regarding the operating history of Hines.

Our Adviser has an investment committee consisting of Mr. Palomo, Mr. Sims and Mr. Apollo. Upon the request of the Company, a representative of Main Street will be present at the meetings of the investment committee. Below is a brief description of the background and experience of the principals of HMS Adviser and the senior investment professionals employed or retained by HMS Adviser and its affiliates. The backgrounds of Ms. Schugart and Mr. Sims are described in the "Management — Board of Directors and Officers" section of this prospectus.

Alejandro Palomo. Mr. Palomo, age 35, joined Hines in August 2012 as a Director. Mr. Palomo serves as the lead member of the investment committee for our Adviser. In this role, Mr. Palomo is involved with the evaluation and approval of our investment opportunities. Mr. Palomo also serves as the liaison for portfolio matters between us and our Sub-Adviser. Prior to joining Hines, from March 2008 to August 2012 Mr. Palomo was a Director at Main Street Capital Corporation involved with the identification, review, selection, structuring, closing and monitoring of investments with Main Street's LMM portfolio. Before joining Main Street, from January 2005 to March 2008 Mr. Palomo worked at PricewaterhouseCoopers LLP in the transaction services group and the audit practice. He holds a Bachelor of Business Administration degree in accounting and a Master of Accountancy from the University of Texas at El Paso and is a certified public accountant.

Frank R. Apollo. Mr. Apollo, age 48, joined Hines in 1993 and is a Senior Managing Director of Hines, which is the general partner of the advisor of each of Hines Global REIT, Hines REIT, the Company, and Hines Global REIT II. Mr. Apollo also has served as Director and Senior Managing Director of Hines Securities, Inc. since April 2008 and as Treasurer and Secretary of Hines Securities, Inc. since August 2003. Mr. Apollo has served as Senior Vice President — Finance; Treasurer and Secretary for Hines Global REIT from December 2008 through November 1, 2011, and for Hines REIT and the general partner of the advisor of Hines REIT from April 2008 through November 1, 2011. From April 2008 through November 1, 2011, Mr. Apollo also served as the Senior Vice President — Finance of the Core Fund. In these roles, he was responsible for overseeing portfolio financial management, debt financings, treasury and liquidity management and legal and corporate governance in the U.S. and internationally. He served as Chief Accounting Officer, Treasurer and Secretary for Hines REIT from August 2003 to April 2008 and Chief Accounting Officer of the Core Fund from July 2004 to April 2008. His responsibilities in these positions included accounting, financial reporting, legal and corporate governance in the U.S. and internationally. In addition to the positions Mr. Apollo currently holds at Hines Securities, Inc., Mr. Apollo also served as the Vice President of Hines Securities, Inc., is responsible for all financial operations of our Dealer Manager. Previously, Mr. Apollo also served as the Vice President and Corporate Controller responsible for the accounting and control functions for Hines' international operations, as the Vice President and Regional Controller for Hines' European Region and as the director of Hines' Internal Audit Department. Before joining Hines, Mr. Apollo was an audit manager with Arthur Andersen. He graduated from the University of Texas with a B.B.A. in Accounting, is a certified public accountant and holds S

The table below shows the dollar range of shares of common stock beneficially owned as of the date of this prospectus by each member of the Adviser's investment committee, whom we consider to be our portfolio managers.

Members of the Investment Committee	Dollar Range of Equity Securities Beneficially Owned (1)(2)(3)
Ryan T. Sims	\$10,001 - \$50,000
Alejandro Palomo	None
Frank R. Apollo	\$10,001 - \$50,000

- Beneficial ownership has been determined in accordance with Rule 16a-1(a)(2) of the Exchange Act.
- (2) The dollar range of equity securities beneficially owned by our portfolio managers is based on our current offering price o\\$9.90 per share.

(3) The dollar range of equity securities beneficially owned is: none, \$1 - \$10,000, \$10,001 - \$50,000, \$50,001 - \$100,000, \$100,001 - \$500,000, \$500,001 - \$1,000,000, or over \$1,000,000.

#### Our Sub-Adviser

Pursuant to the Sub-Advisory Agreement among us, HMS Adviser, Main Street and MSC Adviser, MSC Adviser acts as our investment sub-adviser to identify, evaluate, negotiate and structure prospective investments, make investment and portfolio management recommendations for approval by our Adviser, monitor our investment portfolio and provide certain ongoing administrative services to our Adviser. Main Street initially provided such investment sub-advisory services to our Adviser. However, because the fees payable to Main Street from such an arrangement could have negative consequences on Main Street's ability to meet the source-of-income requirement necessary for Main Street to maintain its RIC tax treatment, Main Street requested and obtained certain relief from the SEC's Division of Investment Management allowing it to wholly own a registered investment adviser. Subsequent to the receipt of such relief, MSC Adviser, a wholly owned subsidiary of Main Street and a registered investment adviser, became our Sub-Adviser. For more information regarding the Sub-Adviser, see "Investment Objective and Strategies — About Our Sub-Adviser." The investment professional and principals of MSC Adviser are also the investment professionals and principals of Main Street. The people who originate, source and execute investments for Main Street perform the same functions for our Sub-Adviser. As of March 31, 2015, Main Street had debt and equity investments in customized LMM securities and over-the-counter debt securities with an aggregate fair value of approximately \$1.7 billion in over 190 portfolio companies. Main Street's common stock trades on the New York Stock Exchange under the ticker symbol "MAIN." The principal executive offices of our Sub-Adviser are located at 1300 Post Oak Boulevard, Suite 800, Houston, Texas 77056.

Below is a brief description of the background and experience of the principals of the Sub-Adviser and the senior investment professionals retained or employed by the Sub-Adviser.

Vincent D. Foster, age 58, has served as the Chairman of Main Street'sb oard of d irectors and as Chief Executive Officer since 2007 and as President since October 2012. He has also been a member of Main Street's investment committee since its formation in 2007 and a member of Main Street's credit committee since its formation in 2011. Mr. Foster also currently serves as a founding director of Quanta Services, Inc. (NYSE: PWR), which provides specialty contracting services to the power, natural gas and telecommunications industries, and a director of Team, Inc. (NYSE: TISI), which provides specialty contracting services to the petrochemical, refining, electric power and other heavy industries. He also served as a director of U.S. Concrete, Inc. (NASDAQ-CM: USCR) from 1999 until 2010, Carriage Services, Inc. (NYSE: CSV) from 1999 to 2011 and HMS Income Fund, Inc., from 2012 until February 2013. In addition, Mr. Foster served as a founding director of the Texas TriCities Chapter of the National Association of Corporate Directors from 2004 to 2011. Mr. Foster, a C.P.A., had a 19 year career with Arthur Andersen, where he was a partner from 1988-1997. Mr. Foster was the director of Andersen's Corporate Finance and Mergers and Acquisitions practice for the Southwest United States and specialized in working with companies involved in consolidating their respective industries. From 1997, Mr. Foster co-founded and has acted as co-managing partner or chief executive of several Main Street predecessor funds and entities, which are now subsidiaries of Main Street, including Main Street Mezzanine Fund, LP and its general partner, Main Street Mezzanine Management, LLC, Main Street Capital II, LP and its general partner, Main Street Mezzanine Management, LLC, Main Street Capital Partners, LLC. Mr. Foster received the Ernst & Young Entrepreneur of the Year 2008 Award in the financial services category in the Houston & Gulf Coast Area. The program honors entrepreneurs who have demonstrated exceptionality in innovation, financi

Dwayne L. Hyzak, age 42, has served as Main Street's Chief Operating Officer and Senior Managing Director since November 2014. Mr. Hyzak also serves as a member of Main Street's investment committee. Previously, he served as Main Street's Chief Financial Officer and Senior Managing Director from 2011 and in other executive positions at Main Street since 2007. From 2002, Mr. Hyzak has also served as a Senior Managing Director and in other executive positions of several Main Street predecessor funds and entities, which are now subsidiaries of Main Street, including the general partner of Main Street Mezzanine Fund, LP, Main Street Mezzanine Management, LLC, the general partner of Main Street Capital II, LP, Main Street Capital II GP, LLC, and Main Street Capital Partners, LLC. From 2000 to 2002, Mr. Hyzak was a director of integration with Quanta Services, Inc. (NYSE: PWR), which provides specialty contracting services to the power, natural gas and telecommunications industries, where he was principally focused on the company's mergers and acquisitions and corporate finance activities. Prior to joining Quanta Services, Inc., he was a manager with Arthur Andersen in its Transaction Advisory Services group.

Curtis L. Hartman, age 42, has served as Main Street's Chief Credit Officer and Senior Managing Director since 2011. Mr. Hartman is also the hairman of Main Street's credit committee and a member of Main Street's investment committee. Previously, he served as one of Main Street's Senior Vice Presidents and in other executive positions at Main Street since 2007. From 2000, Mr. Hartman has also served as a Senior Managing Director and in other executive positions of several Main Street predecessor funds and entities, which are now subsidiaries of Main Street, including the general partner of Main Street Mezzanine Fund, LP, Main Street Mezzanine Management, LLC, the general partner of Main Street Capital II, LP, Main Street Capital II GP, LLC, and Main Street Capital Partners, LLC. From 1999 to 2000, Mr. Hartman was an investment professional for Sterling City Capital, LLC. Concurrently with joining Sterling City Capital, h

e joined United Glass Corporation, a Sterling City Capital portfolio company, as Director of Corporate Development. Prior to joining Sterling City Capital, Mr. Hartman was a Manager with PricewaterhouseCoopers LLP, in its M&A/Transaction Services group. Prior to that, he was employed as a Senior Auditor by Deloitte & Touche LLP.

David L. Magdol, age 45, has served as Main Street's Chief Investment Officer and Senior Managing Director since 2011. Mr. Magdol is also the Chairman of our investment committee. Previously, he served as one of our Senior Vice Presidents and in other executive positions at Main Street since 2007. From 2002, Mr. Magdol has served as a Senior Managing Director and in other executive positions of several Main Street predecessor funds and entities, which are now subsidiaries of ours, including the general partner of Main Street Mezzanine Fund, LP, Main Street Mezzanine Management, LLC, the general partner of Main Street Capital II, LP, Main Street Capital II GP, LLC, and Main Street Capital Partners, LLC. Mr. Magdol joined Main Street from the investment banking group at Lazard Freres & Co. Prior to Lazard, he managed a portfolio of private equity investments for the McMullen Group, a private investment firm/family office capitalized by Dr. John J. McMullen, the former owner of the New Jersey Devils and the Houston Astros. Mr. Magdol began his career in the structured finance services group of JP Morgan Chase.

Rodger A. Stout, age 63, has served as Main Street's Executive Vice President since 2012 and is also a member of Main Street's credit committee. Previously, Mr. Stout served as Main Street's Chief Compliance Officer, Senior Vice President-Finance and Administration and Treasurer and in other executive positions at Main Street since 2007. From 2006, Mr. Stout has served as Executive Vice President and in other executive positions of several Main Street predecessor funds and entities, which are now subsidiaries of Main Street, including the general partner of Main Street Mezzanine Fund, LP, Main Street Mezzanine Management, LLC, the general partner of Main Street Capital II, LP, Main Street Capital II GP, LLC, and Main Street Capital Partners, LLC. From 2000 to 2006, Mr. Stout was S enior V ice P resident and C hief F inancial Officer for FabTech Industries, Inc., one of the largest domestic structural steel fabricating companies. From 1985 to 2000, he was a senior financial executive for Jerold B. Katz Interests. He held numerous positions over his 15 - year tenure with this national scope financial services conglomerate. Those positions included director, executive vice president, senior financial officer and investment officer. Prior to 1985, Mr. Stout was an international tax executive in the oil and gas service industry.

Nicholas T. Meserve, age 35, has served as a Managing Director on Main Street's Middle Market investment team since 2012. Previously, from 2004 until 2012, Mr. Meserve worked at Highland Capital Management, LP, a large alternative credit manager, and certain of its affiliates, where he managed a portfolio of senior loans and high yield bonds across a diverse set of industries. Prior to Highland, he was a Credit Analyst at JP Morgan Chase & Co.

### INVESTMENT ADVISORY AND ADMINISTRATIVE SERVICES AGREEMENT

### **Investment Adviser Services**

Our investment process utilizes the combined business and investment expertise, credit underwriting experience, transaction expertise and deal-sourcing capabilities of our Advisers. The Adviser provides its services under the Investment Advisory Agreement with us, while the Sub-Adviser provides its services under the Sub-Advisory Agreement with our Adviser, to which the Company is also a party. The activities of both of our Advisers are subject to the supervision and oversight of our board of directors.

Under the terms of our Investment Advisory Agreement, our Adviser is obligated to:

- Determine the composition and allocation of our investment portfolio, the nature and timing of the changes therein and the manner of implementing such changes;
- Identify, evaluate and negotiate the structure of the investments we make:
- Execute and close the acquisition of, and monitor and service, our investments;
- Determine the securities and other assets that we will purchase, retain, or sell:
- Perform due diligence on prospective investments and portfolio companies:
- Provide us with such other investment advisory, research and related services as we may, from time to time, reasonably request or require for the investment of our funds; and
- On our behalf provide significant managerial assistance to those portfolio companies to which we are required as a BDC to provide such assistance under the 1940 Act, including utilizing appropriate personnel of the Adviser to monitor the operations of our portfolio companies, participate in board and management meetings, consult with and advise officers of portfolio companies and provide other organizational and financial consultation.

Under the terms of our Sub-Advisory Agreement, as permitted by the Investment Advisory Agreement, our Adviser has delegated certain of its responsibilities to the Sub-Adviser including the following:

- Make recommendations to the Adviser as to the allocation of our investment portfolio among various types of securities, the nature and timing of the changes therein
  and the manner of implementing such changes;
- Identify, evaluate, recommend to the Adviser, and, if approved by the Adviser, negotiate the structure and terms of the investments we
  make:
- Assist the Adviser in executing and closing the acquisition and disposition of our investments:
- Make recommendations to the Adviser with respect to the securities and other assets that we will purchase, retain, or sell:
- Monitor the Company's investment portfolio and make recommendations regarding ongoing portfolio management;
- Perform, or cause to be performed, due diligence procedures and provide due diligence information on prospective investments.

The Sub-Adviser is primarily responsible for initially identifying, evaluating, negotiating and structuring our prospective investments. Our Adviser has exclusive responsibility for approving the acquisition and disposition of investments.

Our advisory services under the Investment Advisory Agreement and Sub-Advisory Agreement are not exclusive, and the Advisers are free to furnish similar services to other entities so long as their services to us are not impaired. However, during the terms of the Investment Advisory Agreement and the Sub-Advisory Agreement, except as otherwise agreed, neither our Adviser nor Sub-Adviser may act as the investment adviser or sub-adviser to, or sponsor of, another public, non-traded BDC (except this restriction will not apply to the Adviser and Sub-Adviser working together on another fund sponsored by the Adviser or the Sub-Adviser).

As a BDC, we are required to offer and provide managerial assistance to our portfolio companies. This assistance could involve monitoring the operations of our portfolio companies, participating in board and management meetings, consulting with and advising officers of portfolio companies and providing other organizational and financial guidance. Our Advisers or any third-party administrator will make available such managerial assistance, on our behalf, to our portfolio companies. Our Advisers' business experience makes them qualified to provide such managerial assistance. We may receive fees for these services and will reimburse our Advisers, or any third-party administrator, for their allocated costs in providing such assistance, subject to review and approval by our board of directors.

#### **Advisory Fees**

Pursuant to the Investment Advisory Agreement, we pay our Adviser a fee for investment advisory and management services consisting of two components — a management fee and an incentive fee. Pursuant to the Sub-Advisory Agreement, the Sub-Adviser receives 50% of all fees payable to the Adviser under the Investment Advisory Agreement.

### Management Fees

The management fee is calculated at an annual rate of 2.0% of our average gross assets. The term "gross assets" means total assets of the Company as disclosed on the Company's balance sheet. "Average gross assets" are calculated based on the Company's gross assets at the end of the two most recently completed calendar quarters. The management fee is payable quarterly in arrears. All or any part of the management fee not taken as to any quarter is deferred without interest and may be taken in such other quarter as the Adviser will determine. The management fee for any partial month or quarter will be appropriately pro rated.

### Incentive Fees

The incentive fee consists of two parts. The first part, which we refer to as the subordinated incentive fee on income, is calculated and payable quarterly in arrears based on our pre-incentive fee net investment income for the immediately preceding quarter. The subordinated incentive fee on income is equal to 20% of our pre-incentive fee net investment income for the immediately preceding quarter, expressed as a quarterly rate of return on adjusted capital at the beginning of the most recently completed calendar quarter, exceeding 1.875% (or 7.5% annualized), subject to a "catch up" feature (as described below).

For this purpose, pre-incentive fee net investment income means interest income, dividend income and any other income (including any other fees such as commitment, origination, structuring, diligence and consulting fees or other fees that we receive from portfolio companies) accrued during the calendar quarter, minus our operating expenses for the quarter (including the management fee, expenses payable under any proposed administration agreement and any interest expense and dividends paid on any issued and outstanding preferred stock, but excluding the incentive fee). Pre-incentive fee net investment income includes, in the case of investments with a deferred interest feature (such as original issue discount debt instruments and payment-in-kind interest and zero coupon securities), accrued income that we have not yet received in cash. Pre-incentive fee net investment income does not include any realized capital gains, realized capital losses or unrealized capital appreciation or depreciation. For purposes of this fee, adjusted capital means cumulative gross proceeds generated from sales of our common stock (including proceeds from our distribution reinvestment plan) reduced for non-liquidating

distributions, other than distributions of profits, paid to our stockholders and amounts paid for share repurchases pursuant to our share repurchase program.


The calculation of the subordinated incentive fee on income for each quarter is as follows:

- No subordinated incentive fee on income is payable to the Adviser in any calendar quarter in which our pre-incentive fee net investment income does not exceed the hurdle rate of 1.875% (or 7.5% annualized) on adjusted capital;
- 100% of our pre-incentive fee net investment income, if any, that exceeds the hurdle rate but is less than or equal to 2.34375% (or 9.375% annualized) of adjusted capital in any calendar quarter is payable to the Adviser. This portion of the subordinated incentive fee on income is referred to as the "catch up" and is intended to provide the Adviser with an incentive fee of 20.0% on all of our pre-incentive fee net investment income as if the hurdle rate did not apply when the pre-incentive fee net investment income exceeds 2.34375% (or 9.375% annualized) in any calendar quarter; and
- For any quarter in which our pre-incentive fee net investment income exceeds 2.34375% (or 9.375% annualized) of adjusted capital, the subordinated incentive fee on income equals 20.0% of the amount of our pre-incentive fee net investment income, as the hurdle rate and catch-up will have been achieved.

The following is a graphical representation of the calculation of the quarterly subordinated incentive fee on income:

# Quarterly Subordinated Incentive Fee on Income

### Pre-Incentive Fee Net Investment Income (expressed as a percentage of average adjusted capital)



### PERCENTAGE OF PRE-INCENTIVE FEE NET INVESTMENT INCOME ALLOCATED TO QUARTERLY INCENTIVE FEE

The second part of the incentive fee, referred to as the incentive fee on capital gains, is an incentive fee on realized capital gains earned from our portfolio and is determined and payable in arrears as of the end of each calendar year (or upon termination of the Investment Advisory Agreement). This fee equals 20.0% of our incentive fee capital gains, which is equal to our realized capital gains on a cumulative basis from inception, calculated as of the end of each calendar year, computed net of all realized capital losses and unrealized capital depreciation on a cumulative basis, less the aggregate amount of any previously paid capital gain incentive fees. In order to provide an incentive for our Adviser to successfully execute a merger transaction involving us that is financially accretive and/or otherwise beneficial to our stockholders even if our Adviser will not act as an investment adviser to the surviving entity in the merger, we may seek exemptive relief from the SEC to allow us to pay our Adviser an incentive fee on capital gains in connection with our merger with and into another entity. Absent the receipt of such relief, our Adviser will not be entitled to an incentive fee on capital gains or any other incentive fee in connection with any such merger transaction.

### **Examples of Incentive Fee Calculation**

# Example 1: Income Related Portion of Incentive Fee(\*):

### Alternative 1 — Assumptions

- •Investment income (including interest, dividends, fees, etc.) =
  - 1.25%
- •Hurdle rate(1) =
- 1.875%
- •Base management fee(2) =
  - 0.50%
- •Other expenses (legal, accounting, custodian, transfer agent, etc.)(3) =
  - 0.20%
- Pre-incentive fee net investment income (investment income (base management fee + other expenses)) = 0.55%

Pre-incentive fee net investment income does not exceed hurdle rate, therefore there is no incentive fee.

### Alternative 2 — Assumptions

```
•Investment income (including interest, dividends, fees, etc.) =
            2.70%
     •Hurdle rate(1) =
            1.875%
     •Base management fee(2) =
            0.50%
     •Other expenses (legal, accounting, custodian, transfer agent, etc.)(3) =
     •Pre-incentive fee net investment income (investment income - (base management fee + other expenses)) =
            2.00\%
     Pre-incentive net investment income exceeds hurdle rate, therefore there is an income incentive fee payable by us to our Adviser.
     Incentive fee = 100% x pre-incentive fee net investment income in excess of the hurdle rate, based on the "catch-up" provision<sup>(4)</sup>
     = 100\% \times (2.00\% - 1.875\%)
     =0.125\%
Alternative 3 — Assumptions
     •Investment income (including interest, dividends, fees, etc.) =
            3.20%
     •Hurdle rate(1) =
            1.875%
     •Base management fee(2) =
            0.50%
     •Other expenses (legal, accounting, custodian, transfer agent, etc.)(3) =
            0.20%
     •Pre-incentive fee net investment income (investment income - (base management fee + other expenses)) =
            2.50%
     Pre-incentive net investment income exceeds hurdle rate, therefore there is an income incentive fee payable by us to our Adviser.
     •Incentive fee = 20% x pre-incentive fee net investment income, subject to "catch-
     •Incentive fee = 100% x "catch-up" + (20% x (pre-incentive fee net investment income -
            2.34375%))
     •Catch-up = 2.34375\% -
            1.875%
     =0.46875\%
     •Incentive fee = (100\% \times 0.46875\%) + (20\% \times (2.50\%) - (2.50\%)
            2.34375%))
     = 0.46875\% + (20\% \times 0.15625\%)
     = 0.46875\% + 0.03125\%
     = 0.50% (or 20% of 2.50%)
(1) Represents 7.5% annualized hurdle
     rate.
```

- Represents 2.0% annualized base management
- Excludes organizational and offering expenses.
- The "catch-up" provision is intended to provide our Adviser with an incentive fee of 20% on all of our pre-incentive fee net investment income as if a hurdle rate did not apply when our net investment income exceeds 2.34375% in any calendar quarter.
- The hypothetical amount of pre-incentive fee net investment income shown is based on a percentage of total net

# **Example 2: Capital Gains Portion of Incentive Fee:**

### Alternative 1: Assumptions

- Year 1: \$20 million investment made in company A ("Investment A") and \$30 million investment made in company B ("Investment B")
- Year 2: Investment A sold for \$50 million and fair market value ("FMV"), of Investment B determined to be \$32 million
- Year 3: FMV of Investment B determined to be \$25 million
- Year 4: Investment B sold for \$31 million

The capital gains portion of the incentive fee would be:

Year 1: None

- Year 2: Capital gains incentive fee of \$6 million (\$30 million realized capital gains on sale of Investment A multiplied by 20%; no unrealized capital depreciation)
- Year 3: None
- Year 4: Capital gains incentive fee of \$200,000 (\$6.2 million (\$31 million cumulative realized capital gains multiplied by 20%) less \$6 million (capital gains fee paid in Year 2))

#### Alternative 2 — Assumptions

- Year 1: \$20 million investment made in company A ("Investment A"), \$30 million investment made in company B ("Investment B") and \$25 million investment made in company C ("Investment C")
  - Year 2: Investment A sold for \$50 million, FMV of Investment B determined to be \$25 million and FMV of Investment C determined to be \$25 million
  - Year 3: FMV of Investment B determined to be \$27 million and Investment C sold for \$30 million
  - Year 4: FMV of Investment B determined to be \$35 million
  - Year 5: Investment B sold for \$20 million

The capital gains incentive fee, if any, would be:

- Year 1: None
- Year 2: \$5 million capital gains incentive fee (20% multiplied by \$25 million (\$30 million realized capital gains on Investment A less \$5 million unrealized capital depreciation on Investment B)
- Year 3: \$1.4 million capital gains incentive fee (\$6.4 million (20% multiplied by \$32 million (\$35 million cumulative realized capital gains on Investment A and Investment C less \$3 million unrealized capital depreciation on Investment B)) less \$5 million capital gains fee paid in Year 2)
- Year 4: Capital gains incentive fee of \$600,000 (\$7 million (\$35 million cumulative realized capital gains multiplied by 20%) less \$6.4 million (cumulative capital gain incentive fees paid in Year 2 and Year 3))
- Year 5: None. (\$5 million (20% multiplied by \$25 million (cumulative realized capital gains of \$35 million less realized capital losses of \$10 million)) less \$7.0 million cumulative capital gain incentive fees paid in Year 2, Year 3, and Year 4)

The returns shown are for illustrative purposes only and are all based on quarterly calculations. There is no guarantee that positive returns will be realized and actual returns may vary from those shown in the examples above.

### Payment of Our Expenses

Our primary operating expenses are the payments of our general and administrative expenses, our fees and other expenses under our Investment Advisory Agreement and any proposed administration agreement. The investment advisory fees compensate our Adviser for its work in identifying, evaluating, negotiating, executing, monitoring and servicing our investments. Our Adviser pays our Sub-Adviser 50% of all investment advisory fees it receives. Additionally, we are required to reimburse the actual expenses incurred by our Advisers or their affiliates, or any third-party administrator in connection with the provision of Administrative Services (as opposed to investment advisory services) to us, including the personnel and related employment direct costs and overhead of our Advisers or their affiliates, or any third-party administrator. We will not reimburse for personnel costs in connection with services for which our Advisers or their affiliates, or any third-party administrator, receive a separate fee.

Subject to the limitations included in the Investment Advisory Agreement and Sub-Advisory Agreement, we will bear all other expenses of our operations and transactions, including certain fees and expenses relating to:

- corporate and organizational expenses relating to the Offering, subject to certain limitations:
- the actual cost of the persons performing the functions of C hief F inancial O fficer and C hief C ompliance O fficer and other personnel engaged to provide such administrative services (including direct compensation costs including salaries, bonuses, benefits and other direct costs associated therewith) and related overhead costs allocated by the Adviser to the Company in a reasonable manner, without markup;
- any amounts paid to third parties for Administrative Services;
- the cost associated with the investigation and monitoring of our investments:
- the cost of calculating our NAV , including third-party valuation firms:
- the cost of effecting sales and repurchases of shares of our common stock and other securities;

- management and incentive fees payable pursuant to the Investment Advisory Agreement;
- fees payable to third parties relating to, or associated with, making investments and valuing investments (including third-party valuation firms):
- transfer agent and custodial fees, fees and expenses associated with marketing efforts (including attendance at investment conferences and similar events);
- · federal and state registration

fees:

any exchange listing

fees;

federal, state and local

taxes;

independent directors' fees and expenses:

. \*

brokerage

commissions;

· costs of proxy

statements;

· stockholders' reports and

notices;

• costs of preparing government filings, including periodic and current reports with the

SEC;

fidelity bond, liability insurance and other insurance premiums:

- printing, mailing, long distance telephone and staff costs associated with the Company's reporting and compliance obligations under the 1940 Act and applicable federal
  and state securities laws;
- fees and expenses associated with accounting, independent audits and outside legal costs;
- all other expenses incurred by our Advisers in performing their obligations subject to the limitations included in the Investment Advisory Agreement and Sub-Advisory Agreement.

### Management and Incentive Fee Waiver

On May 31, 2012, we and our Advisers entered into a conditional fee waiver agreement and subsequent amendments, pursuant to which, for a period from June 4, 2012 to December 31, 2013, our Advisers can waive all fees upon the occurrence of any event that, in our Advisers' sole discretion, is deemed necessary, including but not automatically triggered by our estimate that a distribution declared and payable to our stockholders during the fee waiver period represents, or would represent when paid, a return of capital for U.S. federal income tax purposes. We refer to this conditional fee waiver agreement, as amended from time to time, as the "Conditional Fee Waiver Agreement." Further, the agreement contains a clause which states that at the sole and absolute discretion of our board of directors, in future periods, previously waived fees may be paid to our Advisers if and only to the extent that our cumulative net increase in net assets resulting from operations exceeds the amount of cumulative distributions paid to stockholders. The previously waived fees are potentially subject to repayment by us, if at all, within a period not to exceed three years from the date of each respective fee waiver

On December 30, 2013, we and our Advisers agreed to an amendment to the Conditional Fee Waiver Agreement which extended the term of the fee waiver with respect to our Adviser through December 31, 2014. The terms of the fee waiver were not extended with respect to the Sub-Adviser, whose waiver expired on December 31, 2013 (except with respect to a subordinated incentive fee on income payable for the period October 1, 2014 to December 31, 2014, which the Sub-Adviser agreed to waive).

On April 15, 2015, we and our Advisers agreed to the Fee Waiver Amendment to the Conditional Fee Waiver Agreement. Under the Fee Waiver Amendment, our Advisers have agreed to extend the term of the fee waiver with respect to our Adviser through December 31, 2015. Our Adviser has no obligation to waive fees pursuant to the Conditional Fee Waiver Agreement after December 31, 2015, unless the fee waiver period is further extended. The terms of the fee waiver were not extended with respect to our Sub-Adviser (except for the subordinated incentive fee on income for the period January 1, 2015 to March 31, 2015, which our Sub-Adviser has agreed to waive).

In a separate agreement between our Adviser and our Sub-Adviser dated April 15, 2015 and effective January 1, 2015, our Sub-Adviser agreed to conditionally reimburse our Adviser for 50% of the fees waived each quarter in 2015, up to \$200,000 in total waived fees per quarter. If the total amount conditionally reimbursed by our Sub-Adviser in 2015 is less than both (i) 50% of the fees waived by our Adviser for 2015 excluding any previously reimbursed amounts and (ii) \$400,000, then our Sub-Adviser shall reimburse our Adviser, in connection with the payment of management fees to our Sub-Adviser for the fourth quarter of 2015, the difference between (A) 50% of the fees waived by our Adviser for 2015 excluding any previously reimbursed amounts minus (B) any amounts conditionally reimbursed by our Sub-Adviser in 2015, up to a maximum of \$400,000 of total conditional reimbursements by our Sub-Adviser.

Reimbursement of previously waived fees will only be permitted with the approval of our board of directors and if our operating expense ratio is equal to or less than our operating expense ratio at the time the corresponding fees were waived and if the annualized rate of

regular cash distributions to stockholders is equal to or greater than the annualized rate of the regular cash distributions at the time the corresponding fees were waived.

For the three months ended March 31, 2015 and 2014, we incurred base management fees of approximately \$3.0 million and \$606,000, respectively, and the Advisers waived base management fees of \$0 and \$303,000, respectively. Accordingly, net of waivers, we paid base management fees of approximately \$3.0 million for the three months ended March 31, 2015 and paid base management fees of approximately \$303,000 for the three months ended March 31, 2014. For the three months ended March 31, 2015 and 2014, we incurred capital gains incentive fees of \$0 and \$0, respectively, and subordinated incentive fees on income of \$358,000 and \$0, respectively. For the three months ended March 31, 2015 and 2014, the Advisers waived capital gains incentive fees of \$0 and \$0, respectively, and subordinated incentive fees on income of \$358,000 and \$0, respectively. For the three months ended March 31, 2015 and 2014, we did not record an accrual for any previously waived fees. Any future reimbursement of previously waived fees to the Advisers will not be accrued until the reimbursement of the waived fees becomes probable and estimable, which will be upon approval of our board of directors. To date none of the previously waived fees have been approved by the board of directors for reimbursement.

For the years ended December 31, 2014, 2013, and 2012, we incurred base management fees of approximately\$5.6 million, \$779,000 and \$232,000, respectively, and our Advisers waived base management fees of \$1.8 million, \$779,000 and \$232,000, respectively. Accordingly, net of waivers, we paid base management fees of approximately \$3.8 million for the year ended December 31, 2014, and no base management fees for either of the years ended December 31, 2013 and 2012. For theyears ended December 31, 2014, 2013, and 2012, we incurred capital gains incentive fees of approximately \$0, \$5,000 and \$3,000, respectively, and subordinated incentive fees on income of \$451,000, \$0 and \$123,000, respectively. For the years ended December 31, 2014, 2013 and 2012, our Advisers waived capital gains incentive fees of \$0, \$5,000 and \$3,000, respectively, and subordinated incentive fees on income of \$451,000, \$0 and \$123,000, respectively. During the years ended December 31, 2014, 2013 and 2012, we did not record an accrual for any previously waived fees. Any reimbursement of previously waived fees to our Advisers will not be accrued until the reimbursement of the waived fees become probable and estimable, which will be upon approval by our board of directors. To date none of the previously waived fees have been approved by the board of directors for reimbursement.

On November 11, 2013, we entered into the 2013 Expense Reimbursement Agreement with the Adviser. Under the 2013 Expense Reimbursement Agreement, until December 31, 2013 or a prior date mutually agreed to by both parties, the Adviser will pay us the Expense Support Payment in order to achieve the Operating Expense Objective. Operating expenses are defined as 2013 third party operating costs and expenses incurred by us under generally accepted accounting principles for investment management companies. The board of directors, in its sole discretion, may approve the repayment of unreimbursed Expense Support Payments (a "Reimbursement Payment") upon a determination by the board of directors that we have achieved the Operating Expense Objective in any quarter following receipt by us of an Expense Support Payment. Under the 2013 Expense Reimbursement Agreement, any unreimbursed Expense Support Payment may be reimbursed by us within a period not to exceed three years from the date each respective Expense Support Payment was determined. Any Expense Support Payments that remain unreimbursed three years after such payment will be permanently waived. Pursuant to the terms of the 2013 Expense Reimbursement Agreement, for the year ended December 31, 2013, the Adviser made an Expense Support Payment of \$153,000 to us.

On December 30, 2013, we agreed to the 2014 Expense Reimbursement Agreement. Under the 2014 Expense Reimbursement Agreement, until December 31, 2014, or a prior date mutually agreed to by both parties, the Adviser, at its sole discretion, will pay to us an Expense Support Payment in order to achieve the Operating Expense Objective. Operating expenses are defined as third party operating costs and expenses incurred by the Company between January 1, 2014, and December 31, 2014, under generally accepted accounting principles for investment management companies. The board of directors, in its sole discretion, may approve Reimbursement Payments upon a determination by the board of directors that we have achieved the Operating Expense Objective in any quarter following receipt by us of an Expense Support Payment. Under the 2014 Expense Reimbursement Agreement, any unreimbursed Expense Support Payment may be reimbursed by us within a period not to exceed three years from the date each respective Expense Support Payment was determined, but only after any Expense Support Payment amounts have been reimbursed under the 2013 Expense Reimbursement Agreement. Any Expense Support Payments that remain unreimbursed three years after such payment will be permanently waived. The 2014 Expense Reimbursement Agreement may be terminated by us at any time, and shall automatically terminate upon termination of the Investment Advisory Agreement or upon our liquidation or dissolution.

During the year ended December 31, 2014, we received an Expense Support Payment of\$328,000, which the Adviser paid to us on October 30, 2014. The Expense Support Payment from the Adviser of \$328,000 may be reimbursed by us within a period not to exceed three years, subject to approval by our board of directors. As discussed above, the reimbursement of this Expense Support Payment from us to the Adviser is only permitted after the reimbursement of the Expense Support Payment of \$153,000 that was made in 2013. As of December 31, 2014, none of these amounts have been approved for reimbursement by theboard of directors.

On April 15, 2015, we and our Adviser agreed to amendments to the 2013 Expense Reimbursement Agreement and the 2014 Expense Reimbursement Agreement, in which reimbursement of Expense Support Payments made under the 2013 Expense Reimbursement Agreement and the 2014 Expense Reimbursement Agreement will be made in accordance with and subject to the Fee Waiver Amendment.

Per the Fee Waiver Amendment, reimbursements of waived fees in calendar year 2015 and beyond will be determined quarterly. Thus, in any quarter where a surplus exists, that surplus will be available, subject to approval of our board of directors, to reimburse waived fees and Expense Support Payments as follows:

- First, to reimburse waived fees related to any preceding calendar quarter(s) within the same calendar year:
- Second, to reimburse 2013 Expense Support Payments;
- 3. Third, to reimburse 2014 Expense Support Payments;
- Fourth, to reimburse waived fees related to prior years, beginning with the earliest year eligible for reimbursement.

Pursuant to the Investment Advisory Agreement and Sub-Advisory Agreement, we are required to pay or reimburse the Advisers for administrative services expenses, which include all costs and expenses related to the day-to-day administration and management of the Company not related to advisory services. For the years ended December 31, 2014, 2013 and 2012, we incurred, and the Advisers waived the reimbursement of, administrative services expenses of approximately \$1.5 million, \$1.0 million and \$438,000, respectively. The waiver of the reimbursement of administrative service expenses is not subject to future reimbursement.

### **Duration and Termination**

Each of the Investment Advisory Agreement and the Sub-Advisory Agreement was approved by our board of directors on May 31, 2012 and became effective on June 4, 2012, which is the date the registration statement for the Initial Offering was declared effective. Unless earlier terminated as described below, the Investment Advisory Agreement and Sub-Advisory Agreement will remain in effect from year to year thereafter if approved annually by (i) the vote of our board of directors, or the affirmative vote of stockholders entitled to cast at least a majority of the votes entitled to be cast on the matter, and (ii) the vote of a majority of our directors who are not "interested persons" of the Company, as defined in Section 2(a)(19) of the 1940 Act. The b oard of directors, including a majority of our directors who are not "interested persons" of the Company approved the renewal of the Investment Advisory and Sub-Advisory Agreements on May 1, 2015 for a one year period. An affirmative vote of the holders of a majority of our outstanding voting securities is also necessary in order to make material amendments to the Investment Advisory Agreement. Each of the Investment Advisory Agreement and Sub-Advisory Agreement will automatically terminate in the event of its assignment (as such term is defined in the 1940 Act). As required by the 1940 Act, the Investment Advisory Agreement and Sub-Advisory Agreement provide that we may terminate the agreement without penalty upon 60 days written notice to the Adviser or Sub-Adviser, as applicable. Our Adviser may voluntarily terminate the Investment Advisory Agreement upon 120 days' notice prior to termination and must pay all expenses associated with its termination. Our Sub-Adviser may voluntarily terminate the Sub-Advisory Agreement upon 60 days' notice prior to termination and must pay all expenses associated with its termination.

Under the terms of the Investment Advisory Agreement and Sub-Advisory Agreement, if either of the Investment Advisory Agreement or Sub-Advisory Agreement is terminated or not renewed, then the other agreement will also terminate on the effective date of such termination or non-renewal. In addition, under the terms of the Sub-Advisory Agreement and the Investment Advisory Agreement Advisory Agreement or the Sub-Advisory Agreement terminates because we terminate or fail to renew either agreement, neither the Adviser, the Sub-Adviser nor any of their affiliates may, except in certain limited circumstances, be re-engaged as Adviser or Sub-Adviser for a period of three years following the date of such termination without the consent of the party not seeking to be re-engaged.

### Indemnification

The Investment Advisory Agreement and Sub-Advisory Agreement provide that our Adviser and Sub-Adviser and their respective officers, directors, controlling persons and any other person or entity affiliated with them acting as our agent will not be entitled to indemnification for any liability or loss suffered by such indemnitee, nor will such indemnitee be held harmless for any loss or liability suffered by us, unless (i) the indemnitee has determined, in good faith, that the course of conduct which caused the loss or liability was in the best interests of the Company; (ii) the indemnitee was acting on behalf of or performing services for the Company; (iii) such liability or loss was not the result of negligence or misconduct by the indemnitee; and (iv) such indemnification or agreement to hold harmless is recoverable only out of the Company's net assets and not from stockholders. In addition, the indemnitee will not be indemnified for any losses, liabilities or expenses arising from or out of an alleged violation of federal or state securities laws unless one or more of the following conditions are met: (i) there has been a successful adjudication on the merits of each count involving alleged securities law violations as to the particular indemnitee; (ii) such claims have been dismissed with prejudice on the merits by a court of competent jurisdiction as to the particular indemnitee; or (iii) a court of competent jurisdiction approves a settlement of the claims against a particular indemnitee and finds that indemnification of the settlement and related costs should be made, and the court of law considering the request for indemnification has been advised of the position of the SEC and the published position of any state securities regulatory authority in which our securities were offered or sold as to indemnification for violations of securities laws.

### Fiduciary Duty of Investment Adviser

Under the terms of our Investment Advisory Agreement, our Adviser has a fiduciary responsibility for the safekeeping and use of allof our funds and assets, whether or not in our Adviser's immediate possession or control. Our Adviser may not employ, or permit another to employ, such funds or assets in any manner except for our exclusive benefit. In addition, our Adviser may not, by entry into an agreement with any stockholder of the Company or otherwise, contract away the fiduciary obligation owed to us and our stockholders under common law.

### No Exclusive Agreement

Under the terms of the Investment Advisory Agreement, our Adviser may not be granted an exclusive right to sell or exclusive employment to sell assets fons .

### Prohibition Against Rebates, Kickbacks and Reciprocal Arrangements

Under the terms of the Investment Advisory Agreement, our Adviser may not (A) receive or accept any rebate, give-up or similar arrangement that is prohibited under applicable federal or state securities laws, (B) participate in any reciprocal business arrangement that would circumvent provisions of applicable federal or state securities laws governing conflicts of interest or investment restrictions, or (C) enter into any agreement, arrangement or understanding that would circumvent the restrictions against dealing with affiliates or promoters under applicable federal or state securities laws. In addition, our Adviser may not directly or indirectly pay or award any fees or commissions or other compensation to any person or entity engaged to sell our stock or give investment advice to a potential stockholder. However, our Adviser may pay a registered broker-dealer or other properly licensed agent from sales commissions for selling or distributing our common stock.

### **Commingled Funds**

Under the terms of the Investment Advisory Agreement, our Adviser may not permit or cause to be permitted our funds to be commingled with the funds of any other entity. Nothing, however, will prohibit our Adviser from establishing a master fiduciary account pursuant to which separate sub-trust accounts may be established for the benefit of affiliated programs, provided that our funds are protected from the claims of other programs and creditors of such programs.

### Limitations on Reimbursement of Expenses

Our charter provides that we may reimburse the Adviser for the cost of Administrative Services performed by it on our behalf; provided, however, the reimbursement will be an amount equal to the lower of the Adviser's actual cost or the amount we would be required to pay third parties for the provision of comparable administrative services in the same geographic location; and provided, further, that such costs are reasonably allocated to us on the basis of assets, revenues, time records or other methods conforming with generally accepted accounting principles. No reimbursement is permitted for services for which the Adviser is entitled to compensation by way of a separate fee.

### ADMINISTRATIVE SERVICES

At this time, our Advisers provide Administrative Services to us under the Investment Advisory Agreement and Sub-Advisory Agreement. Except to the extent waived, our Advisers are reimbursed for the cost of the Administrative Services as well as personnel and related employment direct costs and overhead of our Advisers that they deliver on our behalf. In the future, however, we may decide to enter into a separate administration agreement with affiliates of the Advisers or a third party administrator, pursuant to which we would pay our administrator for administrative expenses it incurs on our behalf. Such administration agreement would provide that the administrator is responsible for furnishing us with office facilities, equipment, clerical, bookkeeping and record keeping services at such facilities. We anticipate that, under any administration agreement, the administrator would perform, or oversee the performance of, our required Administrative Services, which would include being responsible for the financial records which we are required to maintain and preparing reports to our stockholders. In addition, we expect that our administrator would assist us in determining and publishing our NAV, overseeing the preparation and filing of our tax returns and the printing and dissemination of reports to our stockholders, and generally overseeing the payment of our expenses and the performance of administrative and professional services rendered to us by others. We expect that payments under the administration agreement would be equal to an amount based upon our allocable portion of our administrator's overhead in performing its obligations under the administration agreement would be equal to an amount based upon our allocable portion of our administrator's overhead in performing its obligations under the administration agreement, the administration agreement would also provide on our behalf managerial assistance to those portfolio companies to which we are required to provide such assistance. We anticipate that the ad

We expect that the administration agreement would provide that, absent willful misfeasance, bad faith or negligence in the performance of its duties or by reason of the reckless disregard of its duties and obligations, our administrator and its officers, manager, partners,

agents, employees, controlling persons, members and any other person or entity affiliated with it would be entitled to indemnification from the Company for any damages, liabilities, costs and expenses (including reasonable attorneys' fees and amounts reasonably paid in settlement) arising from the rendering of administrator's services under the administration agreement or otherwise as administrator for the Company.

### CERTAIN RELATIONSHIPS AND RELATED PARTY TRANSACTIONS

### **Our Advisers**

Our Adviser, HMS Adviser, is a Texas limited partnership formed on April 13, 2012 that is registered as an investment adviser under the Advisers Act. Our Adviser is whollyowned by Hines. Hines is indirectly owned and controlled by Gerald D. Hines and Jeffrey C. Hines. Our C hief F inancial O fficer and C hief C ompliance O fficer and the other investment professionals may also serve as principals of other investment managers affiliated with our Adviser or Hines that may in the future manage investment funds with an investment objective similar to ours.

Main Street and an investor in our initial formation transaction that is an affiliate of Hines (the "Hines Investor") have entered into a letter agreement pursuant to which the Hines Investor has the right to sell to Main Street up to one-third of its equity interest in the Company at a price per share equal to the then-current price to the public in the Offering (less the selling commissions and Dealer Manager fee of 10%) at the time of exercise of the right. The Hines Investor may exercise the right from time to time, in whole or in part, subject only to the condition that immediately following Main Street's purchase, Main Street's ownership would not exceed the limits on investment company ownership of other investment companies as set forth in the 1940 Act.

Any transaction with our affiliates must be fair and reasonable to us and on terms no less favorable than could be obtained from an unaffiliated third party and must be approved by a majority of the directors that have no financial interest in the transaction and a majority of such directors that are not interested persons of the Company.

We have entered into our Investment Advisory Agreement with our Adviser pursuant to which we pay our Adviser a fee for its services consisting of two components — a management fee and an incentive fee. The management fee is calculated at an annual rate of 2.0% of our average gross assets. The term "gross assets" means all assets of the Company, including cash, cash equivalents and the Company's borrowings that are used for investment purposes. The incentive fee consists of two parts. The first part, which is referred to as the subordinated incentive fee on income, is calculated and payable quarterly in arrears and equals 20.0% of our pre-incentive fee net investment income for the immediately preceding quarter, expressed as a quarterly rate of return on adjusted capital at the beginning of the most recently completed calendar quarter, exceeding 1.875% (7.5% annualized), subject to a "catch up" feature. For purposes of this fee, adjusted capital means cumulative gross proceeds generated from sales of our common stock (including proceeds from our distribution reinvestment plan) reduced for non-liquidating distributions, other than distributions of profits, paid to our stockholders and amounts paid for share repurchases pursuant to our share repurchase program. The second part of the incentive fee, which is referred to as the incentive fee on capital gains earned from the portfolio of the Company and is determined and payable in arrears as of the end of each calendar year (or upon termination of the Investment Advisory Agreement). This fee equals 20.0% of our incentive fee capital gains, which equals our realized capital gains on a cumulative basis from inception, calculated as of the end of each calendar year, computed net of all realized capital losses and unrealized capital depreciation on a cumulative basis, less the aggregate amount of any previously paid capital gain incentive fees.

The Sub-Advisory Agreement among our Adviser, Main Street, MSC Adviser and us provides that our Sub-Adviser will receive 50% of all fees payable to our Adviser under the Investment Advisory Agreement.

Additionally, pursuant to our Investment Advisory Agreement, to the extent necessary, our Adviser, with the assistance of our Sub-Adviser, provides certain administrative services in connection with the proper conduct and operation of our business, including legal, accounting, tax, insurance and investor relation services, to us. Except to the extent waived, we are required to reimburse our Advisers for the actual cost of the administrative services they provide. We are also required to reimburse our Advisers for the actual expenses they or their affiliates, or any third-party administrator incur in connection with the provision of administrative services to us, including the personnel and related employment direct costs and overhead of our Advisers or their affiliates, or any third-party administrator for provision of administrative services (as opposed to investment advisory services). We are not required to reimburse our Advisers for personnel costs in connection with services for which our Advisers or their affiliates, or any third-party administrator receives a separate fee.

The Investment Advisory Agreement provides that our Advisers and their respective officers, directors, controlling persons and any other person or entity affiliated with them acting as our agent shall be entitled to indemnification (including reasonable attorneys' fees and amounts reasonably paid in settlement) for any liability or loss suffered by such indemnitee, and such indemnitee shall be held harmless for any loss or liability suffered by us, if (i) the indemnitee has determined, in good faith, that the course of conduct which caused the loss or liability was in the Company's best interests, (ii) the indemnitee was acting on behalf of or performing services for the Company,

(iii) the liability or loss suffered was not the result of negligence or misconduct by the indemnitee or an affiliate thereof acting as the Company's agent and (iv) the indemnification or agreement to hold the indemnitee harmless is only recoverable out of the Company's net assets and not from the Company's stockholders.

Ms. Schugart is the Chairman, President and Chief Executive Officer of the Company and is the President and Chief Executive Officer of the general partner of our Adviser. Similarly, Mr. Sims, Mr. Covington, and Ms. Dudley are the Chief Financial Officer and Secretary, Chief Accounting Officer and Treasurer, and Chief Compliance Officer of the Company, respectively, and hold the same positions with the general partner of our Adviser or with our Adviser, as applicable. Officers of the general partner of our Adviser and of our Adviser receive a benefit from the fees paid to our Adviser pursuant to the Investment Advisory Agreement.

Our stockholders and our board of directors, which consists of a majority of non-interested directors, has approved the Investment Advisory Agreement and the Sub-Advisory Agreement, including the fees paid pursuant to each such agreement.

### Affiliated Dealer Manager

We have engaged Hines Securities, Inc., an affiliate of Hines, as our Dealer Manager and pay fees to such entity pursuant to the Dealer Manager agreement. Under the terms of the Dealer Manager agreement, Hines Securities, Inc. acts, and will continue to act, as our exclusive Dealer Manager until the end of our Offering or until the Dealer Manager agreement is terminated by us or them.

### Management and Incentive Fee Waiver

On May 31, 2012, we and our Advisers entered into a conditional fee waiver agreement and subsequent amendments, pursuant to which, for a period from June 4, 2012 to December 31, 2013, our Advisers can waive all fees upon the occurrence of any event that, in our Advisers' sole discretion, is deemed necessary, including (but not automatically triggered by) our estimate that a distribution declared and payable to our stockholders during the fee waiver period represents, or would represent when paid, a return of capital for U.S. federal income tax purposes. We refer to this conditional fee waiver agreement, as amended from time to time, as the "Conditional Fee Waiver Agreement." Further, the agreement contains a clause which states that at the sole and absolute discretion of our board of directors, in future periods, previously waived fees may be paid to our Advisers if and only to the extent that our cumulative net increase in net assets resulting from operations exceeds the amount of cumulative distributions paid to stockholders. The previously waived fees are potentially subject to repayment by us, if at all, within a period not to exceed three years from the date of each respective fee waiver.

On December 30, 2013, we and our Advisers agreed to an amendment to the Conditional Fee Waiver Agreement which extended the term of the fee waiver with respect to our Adviser through December 31, 2014. The terms of the fee waiver were not extended with respect to the Sub-Adviser, whose waiver expired on December 31, 2013 (except with respect to a subordinated incentive fee on income payable for the period October 1, 2014 to December 31, 2014, which the Sub-Adviser agreed to waive).

On April 15, 2015, we and our Advisers agreed to the Fee Waiver Amendment to the Conditional Fee Waiver Agreement. Under the Fee Waiver Amendment, our Advisers have agreed to extend the term of the fee waiver with respect to our Adviser through December 31, 2015. Our Adviser has no obligation to waive fees pursuant to the Conditional Fee Waiver Agreement after December 31, 2015, unless the fee waiver period is further extended. The terms of the fee waiver were not extended with respect to our Sub-Adviser (except for the subordinated incentive fee on income for the period January 1, 2015 to March 31, 2015, which our Sub-Adviser has agreed to waive).

In a separate agreement between our Adviser and our Sub-Adviser dated April 15, 2015 and effective January 1, 2015, our Sub-Adviser agreed to conditionally reimburse our Adviser for 50% of the fees waived each quarter in 2015, up to \$200,000 in total waived fees per quarter. If the total amount conditionally reimbursed by our Sub-Adviser in 2015 is less than both (i) 50% of the fees waived by our Adviser for 2015 excluding any previously reimbursed amounts and (ii) \$400,000, then our Sub-Adviser shall reimburse our Adviser, in connection with the payment of management fees to our Sub-Adviser for the fourth quarter of 2015, the difference between (A) 50% of the fees waived by our Adviser for 2015 excluding any previously reimbursed amounts minus (B) any amounts conditionally reimbursed by our Sub-Adviser in 2015, up to a maximum of \$400,000 of total conditional reimbursements by our Sub-Adviser.

Reimbursement of previously waived fees will only be permitted with the approval of the our board of directors and if our operating expense ratio is equal to or less than our operating expense ratio at the time the corresponding fees were waived and if the annualized rate of regular cash distributions to stockholders is equal to or greater than the annualized rate of the regular cash distributions at the time the corresponding fees were waived.

For the three months ended March 31, 2015 and 2014, we incurred base management fees of approximately \$3.0 million and \$606,000, respectively, and the Advisers waived base management fees of \$0 and \$303,000, respectively. Accordingly, net of waivers, we paid base management fees of approximately \$3.0 million for the three months ended March 31, 2015 and paid base management fees of approximately \$303,000 for the three months ended March 31, 2014. For the three months ended March 31, 2015 and 2014, we incurred capital gains incentive fees of \$0 and \$0, respectively, and subordinated incentive fees on income of \$358,000 and \$0, respectively. For

the three months ended March 31, 2015 and 2014, the Advisers waived capital gains incentive fees of \$0 and \$0, respectively, and subordinated incentive fees on income of \$358,000 and \$0, respectively. For the three months ended March 31, 2015 and 2014, we did not record an accrual for any previously waived fees. Any future reimbursement of previously waived fees to the Advisers will not be accrued until the reimbursement of the waived fees becomes probable and estimable, which will be upon approval of our board of directors. To date none of the previously waived fees have been approved by the board of directors for reimbursement.

For the years ended December 31, 2014, 2013, and 2012, we incurred base management fees of approximately\$5.6 million, \$779,000 and \$232,000, respectively, and our Advisers waived base management fees of \$1.8 million, \$779,000 and \$232,000, respectively. Accordingly, net of waivers, we paid base management fees of approximately \$3.8 million for the year ended December 31, 2014, and no base management fees for either of the years ended December 31, 2013 and 2012. For theyears ended December 31, 2014, 2013, and 2012, we incurred capital gains incentive fees of approximately \$0, \$5,000 and \$3,000, respectively, and subordinated incentive fees on income of \$451,000, \$0 and \$123,000, respectively. For the years ended December 31, 2014, 2013 and 2012, our Advisers waived capital gains incentive fees of \$0, \$5,000 and \$3,000, respectively, and subordinated incentive fees on income of \$451,000, \$0 and \$123,000, respectively. During the years ended December 31, 2014, 2013 and 2012, we did not record an accrual for any previously waived fees. Any reimbursement of previously waived fees to our Advisers will not be accrued until the reimbursement of the waived fees become probable and estimable, which will be upon approval by our board of directors. To date none of the previously waived fees have been approved by the board of directors for reimbursement.

On November 11, 2013, we entered into the 2013 Expense Reimbursement Agreement with the Adviser. Under the 2013 Expense Reimbursement Agreement, until December 31, 2013 or a prior date mutually agreed to by both parties, the Adviser will pay us the Expense Support Payment in order to achieve the Operating Expense Objective. Operating expenses are defined as 2013 third party operating costs and expenses incurred by us under generally accepted accounting principles for investment management companies. The board of directors, in its sole discretion, may approve the repayment of unreimbursed Expense Support Payments (a "Reimbursement Payment") upon a determination by the board of directors that we have achieved the Operating Expense Objective in any quarter following receipt by us of an Expense Support Payment. Under the 2013 Expense Reimbursement Agreement, any unreimbursed Expense Support Payment may be reimbursed by us within a period not to exceed three years from the date each respective Expense Support Payment was determined. Any Expense Support Payments that remain unreimbursed three years after such payment will be permanently waived. Pursuant to the terms of the 2013 Expense Reimbursement Agreement, for the year ended December 31, 2013, the Adviser made an Expense Support Payment of \$153,000 to us.

On December 30, 2013, we agreed to the 2014 Expense Reimbursement Agreement. Under the 2014 Expense Reimbursement Agreement, until December 31, 2014, or a prior date mutually agreed to by both parties, the Adviser, at its sole discretion, will pay to us an Expense Support Payment in order to achieve the Operating Expense Objective. Operating expenses are defined as third party operating costs and expenses incurred by the Company between January 1, 2014, and December 31, 2014, under generally accepted accounting principles for investment management companies. The board of directors, in its sole discretion, may approve the repayment of Reimbursement Payments upon a determination by the board of directors that we have achieved the Operating Expense Objective in any quarter following receipt by us of an Expense Support Payment. Under the 2014 Expense Reimbursement Agreement, any unreimbursed Expense Support Payment may be reimbursed by us within a period not to exceed three years from the date each respective Expense Support Payment was determined, but only after any Expense Support Payment amounts have been reimbursed under the 2013 Expense Reimbursement Agreement. Any Expense Support Payments that remain unreimbursed three years after such payment will be permanently waived. The 2014 Expense Reimbursement Agreement may be terminated by us at any time, and shall automatically terminate upon termination of the Investment Advisory Agreement or upon our liquidation or dissolution.

During the year ended December 31, 2014, we received an Expense Support Payment of \$328,000, which the Adviser paid to us on October 30, 2014. The Expense Support Payment from the Adviser of \$328,000 may be reimbursed by us within a period not to exceed three years, subject to approval by our board of directors. As discussed above, the reimbursement of this Expense Support Payment from us to the Adviser is only permitted after the reimbursement of the Expense Support Payment of \$153,000 that was made in 2013. As of December 31, 2014, none of these amounts have been approved for reimbursement by theboard of directors.

On April 15, 2015, we and our Adviser agreed to amendments to the 2013 Expense Reimbursement Agreement and the 2014 Expense Reimbursement Agreement, in which reimbursement of Expense Support Payments made under the 2013 Expense Reimbursement Agreement and the 2014 Expense Reimbursement Agreement will be made in accordance with and subject to the Fee Waiver Amendment. Per the Fee Waiver Amendment, reimbursements of waived fees in calendar year 2015 and beyond will be determined quarterly. Thus, in any quarter where a surplus exists, that surplus will be available, subject to approval of our board of directors, to reimburse waived fees and Expense Support Payments as follows:

- First, to reimburse waived fees related to any preceding calendar quarter(s) within the same calendar year;
- Second, to reimburse 2013 Expense Support Payments;
- 3. Third, to reimburse 2014 Expense Support Payments;
- Fourth, to reimburse waived fees related to prior years, beginning with the earliest year eligible for reimbursement.

Pursuant to the Investment Advisory Agreement and Sub-Advisory Agreement, we are required to pay or reimburse the Advisers for administrative services expenses, which include all costs and expenses related to the day-to-day administration and management of the Company not related to advisory services. For the three months ended March 31, 2015 and 2014, we incurred, and the Advisers waived the reimbursement of, administrative services expenses of \$437,000 and \$329,000, respectively. For the years ended December 31, 2014, 2013 and 2012, we incurred, and the Advisers waived the reimbursement of, administrative services expenses of approximately \$1.5 million, \$1.0 million and \$438,000, respectively. The waiver of the reimbursement of administrative service expenses is not subject to future reimbursement.

The table below presents the fees and expenses waived by the Advisers and the timing of potential reimbursement of waived fees. Previously waived fees will only be reimbursed with the approval of the Company's board of directors and if the "operating expense ratio" (as described in footnote 4 to the table below) is equal to or less than the Company's operating expense ratio at the time the corresponding fees were waived and if the annualized rate of the Company's regular cash distributions to stockholders is equal to or greater than the annualized rate of the Company's regular cash distributions at the time the corresponding fees were waived.

Period Ended	Amount of Fee Waivers and Expense Support Payments (in thousands) <sup>(1)</sup>	Expiration of the Advisers' Right to Receive Reimbursement of Previously Waived Fees and Expense Support Payments <sup>(2)</sup>	Amount of Administrative Expense Waivers (in thousands) <sup>(3)</sup>	Operating Expense Ratio as of the Date of the Fee Waivers <sup>(4)</sup>	Annualized Distribution Rate as of the Date of the Fee Waivers <sup>(5)</sup>
June 30, 2012	\$49	June 30, 2015	\$25	1.35%	7%
September 30, 2012	\$152	September 30, 2015	\$129	1.97%	7%
December 31, 2012	\$157	December 31, 2015	\$284	2.96%	7%
March 31, 2013	\$84	March 31, 2016	\$233	1.86%	7%
June 30, 2013	\$118	June 30, 2016	\$222	1.36%	7%
September 30, 2013	\$268	September 30, 2016	\$234	1.22%	7%
December 31, 2013	\$467	December 31, 2016	\$329	0.49%	7%
March 31, 2014	\$303	March 31, 2017	\$329	1.28%	7%
June 30, 2014	\$551	June 30, 2017	\$385	1.28%	7%
September 30, 2014	\$1,149	September 30, 2017	\$371	1.23%	7%
December 31, 2014	\$599	December 31, 2017	\$412	1.7%	7%
March 31, 2015	\$358	March 31, 2017	\$437	1.78%	7%

- (1)Fees waived pursuant to the Conditional Fee Waiver Agreement and Expense Support Payments pursuant to the 2013 and 2014 Expense Reimbursement Agreements.
- (2)Subject to the approval of the Company's board of directors, in future periods, previously waived fees may be paid to the Advisers, if the Company's cumulative net increase in net assets resulting from operations exceeds the amount of cumulative distributions paid to stockholders. The previously waived fees are potentially subject to repayment by the Company, if at all, within a period not to exceed three years from the date of each respective fee waiver and will be made in accordance with the Fee Waiver Amendment as described above. To date, none of the previously waived fees and Expense Support Payments have been approved for reimbursement by the Company's board of directors.
- (3)The Advisers have agreed to permanently waive reimbursement by the Company of administrative expenses through June 30, 2015. The administrative expenses are waived on a quarterly basis and are not eligible for future reimbursement from the Company to the Advisers.
- (4)The "Operating Expense Ratio" is calculated on a quarterly basis as a percentage of average net assets and includes all expenses borne by the Company, except for base management and incentive fees and administrative expenses waived by the Advisers and organizational and offering expenses. For the quarter ended December 31, 2013, expenses have been reduced by \$153,000, the amount of the Expense Support Payment received in 2013 from the Adviser. For the quarter ended September 30, 2014, expenses have been reduced by \$328,000, which Expense Support Payment was received from the Adviser on October 30, 2014.
- (5)"Annualized Distribution Rate" equals \$0.00191781 per share, per day (which represents an annualized distribution yield of 7.00% based on the initial public offering price of \$10.00 per share and a yield of 7.07% based on the Company's current offering price, effective May 7, 2015, of \$9.90 per share if it were maintained every day for a twelve-month period). "Annualized Distribution Rate" does not include the special stock dividend paid to stockholders on September 14, 2012.

# Allocation of HMS Adviser's Time

We rely, in part, on HMS Adviser to manage our day-to-day activities and to implement our investment strategy. Our Adviser and certain of its affiliates are presently, and plan in the future to continue to be, involved with activities which are unrelated to us. Additionally, except for certain restrictions on our Adviser set forth in the Sub-Advisory Agreement, our Adviser and its affiliates are not restricted from forming additional investment funds, from entering into other investment advisory relationships or from engaging in other business activities, even though such activities may be in competition with us and/or may involve substantial time and resources of our Adviser. As a result of these activities, our Adviser, its employees and certain of its affiliates will have conflicts of interest in allocating their time between us and other activities in which they are or may become involved. Therefore, our Adviser, its personnel, and certain affiliates may experience conflicts of interest in allocating management time, services, and functions among us and any other business ventures in which they or any of their key personnel, as applicable, are or may become involved. This could result in actions that are more favorable to other affiliated entities than to us. However, our Adviser believes that it and its affiliates have sufficient personnel to discharge fully their responsibilities to all activities in which they are involved.

### Allocation of the Sub-Adviser's Time

We rely on the Sub-Adviser to identify investment opportunities, perform, or cause to be performed, due diligence procedures and provide due diligence information to our Adviser, monitor our investment portfolio and make investment recommendations to our Adviser, as well as provide ongoing portfolio management services to the Adviser with respect to our investment portfolio. The Sub-Adviser, its affiliates and their respective members, partners, officers and employees will devote as much of their time to our activities as they deem necessary and appropriate. Except for certain restrictions on the Sub-Adviser set forth in the Sub-Advisory Agreement, the Sub-Adviser and its affiliates are not restricted from forming additional investment funds, from entering into other investment advisory relationships or from engaging in other business activities, even though such activities may be in competition with us and/or may involve substantial time and resources of the Sub-Adviser. These activities could be viewed as creating a conflict of interest in that the time and effort of the members of the Sub-Adviser, its affiliates and their officers and employees are not devoted exclusively to our business but will be allocated between us and the management of Main Street's assets.

### Co-Investment

As a BDC, we are subject to certain regulatory restrictions in making our investments, including limitations on our ability to co-invest with certain affiliates. However, we received exemptive relief from the SEC that permits us, subject to certain conditions, to co-invest with Main Street in certain transactions originated by Main Street and/or our Advisers. The exemptive relief permits us, and certain of our directly or indirectly wholly owned subsidiaries on one hand, and Main Street, and/or certain of its affiliates, on the other hand, to co-invest in the same investment opportunities where such investment would otherwise be prohibited under Section 57(a)(4) of the 1940 Act.

We expect that co-investments between us and Main Street will be the norm rather than the exception, as substantially all potential co-investments that are appropriate investments for us should also be appropriate investments for Main Street, and vice versa. Limited exceptions to co-investing will be based on available capital, diversification and other relevant factors. Accordingly, our Sub-Adviser treats every potential investment in LMM securities evaluated by Main Street as a potential investment opportunity for us, determines the appropriateness of each potential investment for co-investment by us, provides to our Adviser, in advance, information about each potential investment that it deems appropriate for us and proposes an allocation between us and Main Street. If our Adviser deems such potential co-investment transaction and proposed allocation appropriate for us, our Adviser will present the transaction and the proposed allocation to the members of our board of directors who are (1) not interested persons of us or Main Street, and (2) who do not have a financial interest in the proposed transaction or the proposed portfolio company, which directors are referred to as "Eligible Directors." Our Sub-Adviser will present the transaction and the proposed allocation for Main Street to the Eligible Directors of the Main Street board of directors. Each board of directors, including a majority of the Eligible Directors of each board of directors, will approve each proposed co-investment transaction and the related allocation prior to the consummation of any co-investment transaction. No independent director on our board of directors or Main Street's board of directors will have any direct financial interest in any co-investment transaction or any interest in any related portfolio company, other than through an interest (if any) in our or Main Street's securities, as applicable. Additional information regarding the operation of the co-investment program is set forth in the order granting exemptive relief, which

In addition to the co-investment program described above and in the exemptive relief, we may continue to co-invest in syndicated deals and secondary loan market transactions where price is the only negotiated point.

# **Appraisal and Compensation**

Our charter provides that, in connection with any transaction involving a merger, conversion or consolidation, either directly or indirectly, involving us and the issuance of securities of a surviving entity after the successful completion of such transaction, or "roll-up," an appraisal of all our assets will be obtained from a competent independent appraiser which will be filed as an exhibit to the registration

statement registering the roll-up transaction. Such appraisal will be based on all relevant information and shall indicate the value of our assets as of a date immediately prior to the announcement of the proposed roll-up. The engagement of such independent appraiser will be for the exclusive benefit of the Company and our stockholders. A summary of such appraisal will be included in a report to our stockholders in connection with a proposed roll-up. All stockholders will be afforded the opportunity to vote to approve such proposed roll-up, and shall be permitted to (a) accept the securities of a roll-up entity offered in the proposed roll-up; or (b) one of the following: (i) remain as holders of common stock preserving their interests therein on the same terms and conditions as existed previously; or (ii) receive cash in an amount of such stockholder's pro rata share of the appraised value of our net assets.

#### Sales and Leases to Company

Our charter provides that, except as otherwise permitted under the 1940 Act, the Company may not purchase or lease assets in which our Adviser or any of its affiliates has an interest unless all of the following conditions are met: (a) the transaction occurs at the formation of the Company and is fully disclosed to the stockholders in a prospectus or in a periodic report; and (b) the assets are sold or leased upon terms that are reasonable to the Company and at a price not to exceed the lesser of cost or FMV as determined by an independent expert. However, our Adviser may purchase assets in its own name (and assume loans in connection) and temporarily hold title, for the purposes of facilitating the acquisition of the assets, the borrowing of money, obtaining financing for the Company, or the completion of construction of the assets, so long as all of the following conditions are met: (i) the assets are purchased by the Company at a price no greater than the cost of the assets to our Adviser; (ii) all income generated by, and the expenses associated with, the assets so acquired will be treated as belonging to the Company; and (iii) there are no other benefits arising out of such transaction to our Adviser apart from compensation otherwise permitted by the NASAA Omnibus Guidelines.

### Sales and Leases to the Adviser, Directors or Affiliates

Our charter provides that the Company may not sell assets to our Adviser or any affiliate thereof unless such sale is duly approved by the holders of shares of stock entitled to cast a majority of all the votes entitled to be cast on the matter. The Company may not lease assets to our Adviser or any affiliate thereof unless all of the following conditions are met: (a) the transaction is fully disclosed to the stockholders in a periodic report filed with the SEC or otherwise; and (b) the terms of the transaction are fair and reasonable to the Company.

### Loans

Our charter provides that, except for the advancement of indemnification funds, no loans, credit facilities, credit agreements or otherwise may be made by the Company to our Adviser or any of its affiliates.

### Commissions on Financing, Refinancing or Reinvestment

Our charter provides that the Company generally may not pay, directly or indirectly, a commission or fee to our Adviser or any affiliate thereof in connection with the reinvestment of profits and available reserves or of the proceeds of the refinancing of assets.

### **Lending Practices**

Our charter provides that, with respect to financing made available to the Company by any adviser, such adviser may not receive interest in excess of the lesser of such adviser's cost of funds or the amounts that would be charged by unrelated lending institutions on comparable loans for the same purpose. An adviser may not impose a prepayment charge or penalty in connection with such financing and such adviser may not receive points or other financing charges. In addition, an adviser will be prohibited from providing financing with a term in excess of 12 months for the Company.

# CONTROL PERSONS AND PRINCIPAL STOCKHOLDERS

After this Offering, no person will be deemed to control us, as such term is defined in the 1940 Act. The following table sets forth, as of the date of this prospectus, information with respect to the beneficial ownership of our common stock by:

- •each person known to us to beneficially own more than 5% of the outstanding shares of our common
- each of our directors and each officer;
   and
- all of our directors and officers as a group.

Beneficial ownership is determined in accordance with the rules of the SEC and includes voting or investment power with respect to the securities. There is no common stock subject to options that are currently exercisable or exercisable within 60 days of the Offering.

Unless otherwise indicated, all shares of common stock are owned directly and the named person has sole voting and investment power. None of the shares of common stock beneficially owned by our officers or directors has pledged as security for an obligation.

# Shares Beneficially Owned as of

		July 15, 2015		
Name and Address (1)	Number <sup>(2)</sup>	Percentage of Current Ownership <sup>(2)</sup>	Percentage Assuming Maximum amount is purchased	
Other Interested Persons:				
HMS Investor LLC <sup>(3)</sup>	861,323.81	1.71 %	*	
Interested Directors:				
Curtis L. Hartman	_	_	_	
Sherri W. Schugart	11,111.11	*	*	
Independent Directors:				
Peter Shaper	<u> </u>	_	_	
John O. Niemann, Jr.	23,767.04	*	*	
Gregory R. Geib	_	_	_	
Officers (that are not directors):				
Ryan T. Sims	3,928.17	*	*	
David M. Covington	_	_	_	
Susan Dudley	3,017.54	*	*	
All officers and directors as a group (eight persons)	41,823.86	*	*	

<sup>\*</sup> Amount represents less than 1.0%.

- (1)Except for Curtis L. Hartman, the address of each beneficial owner is c/o HMS Income Fund, Inc., 2800 Post Oak Boulevard, Suite 5000, Houston, Texas 77056-6118. Mr. Hartman's address is c/o Main Street Capital Corporation, 1300 Post Oak Boulevard, Suite 800, Houston, Texas 77056-6118.
- (2)Based on a total of 50,510,969 shares of our Common Stock issued and outstanding on July 15, 2015.
- (3)Hines Investment Holdings Limited Partnership is the 92% member of HMS Investor LLC and, as such, has voting and dispositive power over the861,323.81 shares owned by HMS Investor LLC. JCH Investments, Inc. is the general partner of Hines Investment Holdings Limited Partnership and, as such, shares voting and dispositive power over the 861,323.81 shares held by HMS Investor LLC. As a result of his position at JCH Investments, Inc., Jeffrey C. Hines also shares voting and dispositive power over the 861,323.81 shares held by HMS Investor LLC.

The following table sets forth, as of the date of this prospectus, the dollar range of our equity securities that is beneficially owned by each of our directors.

Name and Address <sup>(1)</sup>	Securities Beneficially Owned (2)(3)(4)
Interested Directors:	
Curtis L. Hartman	None
Sherri W. Schugart	Over \$100,000
Independent Directors:	
Gregory R. Geib	None
John O. Niemann, Jr.	Over \$100,000
Peter Shaper	None

- Except for Curtis L. Hartman, the address of each of our directors is c/o HMS Income Fund, Inc., 2800 Post Oak Boulevard, Suite 5000, Houston, Texas 77056-6118. Mr. Hartman's address is c/o Main Street Capital Corporation, 1300 Post Oak Boulevard, Suite 800, Houston, Texas 77056-6118.
- Beneficial ownership has been determined in accordance with Rule 16a-1(a)(2) of the Exchange Act.
- (3) The dollar range of equity securities beneficially owned by our directors is based on the current offering price of \$9.90 per

(4) The dollar range of equity securities beneficially owned is: None, \$1 - \$10,000, \$10,001 - \$50,000, \$50,001 - \$100,000, or over \$100,000

### DISTRIBUTION REINVESTMENT PLAN

Subject to our board of directors' discretion and applicable legal restrictions, our board of directors intends to authorize, and we intend to declare, ordinary cash distributions quarterly and pay such distributions on a monthly basis. We have adopted an "opt in" distribution reinvestment plan pursuant to which you may elect to have the full amount of your cash distributions reinvested in additional shares of our stock. If you elect to "opt in" to the distribution reinvestment plan, we will apply all cash distributions, other than designated special distributions, including distributions paid with respect to any full or fractional shares of common stock acquired under the distribution reinvestment plan, to the purchase of the shares of common stock for you directly, if permitted under state securities laws and, if not, through our Dealer Manager or soliciting dealers registered in the your state of residence. Designated special distributions are cash or other distributions designated as designated special distributions by our board of directors. For example, if our board of directors authorizes, and we declare, a cash distribution, then if you have "opted in" to our distribution reinvestment plan you will have your cash distributions reinvested in additional shares of our common stock, rather than receiving the cash distributions. Shares issued pursuant to our distribution reinvestment plan will be issued on the first day following the completion of the month to which they relate. Your reinvested distributions will purchase shares at a price equal to the current price that shares are sold in the Offering on such date minus the sales load. In the event that this Offering is suspended or terminated, then the reinvestment purchase price will be the NAV per share. Shares issued pursuant to our distribution reinvestment plan will have the same voting rights as our shares of common stock offered pursuant to this prospectus.

If you own shares of our common stock and have received this prospectus, you may elect to become a participant in the distribution reinvestment plan by completing and executing a subscription agreement, an enrollment form or any other appropriate authorization form that we provide. If we receive a properly completed subscription agreement or other appropriate authorization form within 10 days prior to the next distribution date, your participation in the distribution reinvestment plan will begin with the next distribution payable after receipt of a your subscription, enrollment or authorization form. Otherwise, we reserve the right to commence your participation in the distribution reinvestment plan beginning with the following distribution payable. Shares of common stock will be purchased under the distribution reinvestment plan on the date that we pay distributions. If you elect to participate in the distribution reinvestment plan and you fail to meet the applicable income and net worth standards or are no longer able to make the other investment representations or warranties set forth in the then-current prospectus, you are expected to promptly notify us and your broker, financial advisor or investor representative in writing of the change and to terminate your participation in the distribution reinvestment plan. The ultimate responsibility, however, for determining suitability belongs to us and/or our broker-dealers or investment advisers.

We intend to use newly issued shares to implement the plan. The number of shares we will issue to you is determined by dividing the total dollar amount of the distribution payable to you by a price equal to the current price that the shares are sold in the Offering on such date minus the sales load. In the event that the Offering is suspended or terminated, then the reinvestment purchase price will be the NAV per share.

Pursuant to the NASAA Omnibus Guidelines, the distribution reinvestment plan must be operated in accordance with federal and state securities laws. No sales commissions or fees may be deducted directly or indirectly from reinvested funds by the Company. The reinvestment funds must be invested into common stock of the Company. Where required by law, investors must receive a prospectus which is current as of the date of each reinvestment. The soliciting dealers will aid us in blue sky compliance and performance of due diligence responsibilities and will contact investors to ascertain whether the investors continue to meet the applicable states' suitability standards. However, we will remain responsible for blue sky matters with respect to the distribution reinvestment plan, including with regards to the registration or exemption of the shares under the distribution reinvestment plan.

There will be no selling commissions, Dealer Manager fees or other sales charges to you if you elect to participate in the distribution reinvestment plan. We will pay the plan administrator's fees under the plan.

If you receive distributions in the form of stock, you generally are subject to the same federal, state and local tax consequences as you would be had you elected to receive your distributions in cash. Your basis for determining gain or loss upon the sale of stock received in a distribution from us will be equal to the total dollar amount of the distribution payable in cash. Any stock received in a distribution will have a holding period for tax purposes commencing on the day following the day on which the shares are credited to your account.

At least quarterly, we will provide each participant a confirmation showing the amount of the distribution reinvested in our shares during the covered period, the number of shares of common stock owned at the beginning of the covered period, and the total number of shares of common stock owned at the end of the covered period. We reserve the right to amend, suspend or terminate the distribution reinvestment plan. We may terminate the plan for any reason upon 10 days' prior notice to plan participants. However, our board of directors is not permitted to amend the distribution reinvestment plan if such amendment would eliminate plan participants' ability to withdraw from the plan at least annually. If you have opted in to the distribution reinvestment plan, your participation in the plan will also be terminated to the extent that your participation would violate our charter. Otherwise, unless you terminate your participation in our distribution reinvestment plan in writing, your participation will continue. You may terminate your participation in the distribution reinvestment plan at any time b

y providing us with 10 days' written notice. A withdrawal from participation in the distribution reinvestment plan will be effective only with respect to distributions paid more than 30 days after receipt of written notice. You may contact Hines Investor Relations at 888-220-6121 if you would like more information regarding the method for terminating your account under the distribution reinvestment plan.

All correspondence concerning the plan should be directed to DST Systems Inc., the plan administrator, by mail at P.O. Box 219010, Kansas City, Missouri 64121-9010 (or 430 W. 7th St., Kansas City, Missouri 64105 for overnight delivery) or by contacting Hines Investor Relations at 888-220-6121.

We have filed the complete form of our distribution reinvestment plan with the SEC as an exhibit to this registration statement of which this prospectus is a part. You may obtain a copy of the plan by request to the plan administrator by mail at P.O. Box 219010, Kansas City, Missouri 64121-9010 (or 430 W. 7th St., Kansas City, Missouri 64105 for overnight delivery), or by contacting Hines Investor Relations at 888-220-6121.

#### DESCRIPTION OF OUR SECURITIES

The following description is based on relevant portions of the MGCL and on our charter and bylaws. This summary is not necessarily complete, and we refer you to the MGCL and our charter and bylaws for a more detailed description of the provisions summarized below.

### **Outstanding Securities**

Set forth below is a chart describing the classes of our securities outstanding as of July 15, 2015.

(1)	(2)	(3)	(4)		
Title of Class	Amount Authorized	Amount Held by our Company for its Account	Amount Outstanding Exclusive of Amount Shown Under Column (3)		
Common Stock, par value \$0.001 per share	450,000,000	_	50,510,969		

### Stock

Our authorized stock consists of 500,000,000 shares of stock, par value \$0.001 per share, of which 450,000,000 shares are classified as common stock and 50,000,000 shares are classified as preferred stock. There is currently no market for our common stock, and we do not expect that a market for our shares will develop in the future. No stock has been authorized for issuance under any equity compensation plans. Under Maryland law, our stockholders generally will not be personally liable for our debts or obligations.

### Common Stock

Under the terms of our charter, all shares of our common stock have equal rights as to voting and, when they are issued, will be duly authorized, validly issued, fully paid and nonassessable. Distributions may be paid to the holders of our common stock if, as and when authorized by our board of directors and declared by us out of funds legally available therefor. Shares of our common stock have no preemptive, exchange, conversion or redemption rights, but are entitled to the limited repurchase rights described below relating to our share repurchase program and repurchases upon the death or disability of a stockholder. Shares of our common stock are freely transferable, except where their transfer is restricted by federal and state securities laws or by contract. In the event of our liquidation, dissolution or winding up, each share of our common stock would be entitled to share ratably in all of our assets that are legally available for distribution after we pay all debts and other liabilities and subject to any preferential rights of holders of our preferred stock, if any preferred stock is outstanding at such time. Except as may otherwise be specified in our charter, each share of our common stock is entitled to one vote on all matters submitted to a vote of stockholders, including the election of directors. Except as provided with respect to any other class or series of stock, the holders of our common stock possess exclusive voting power. There is no cumulative voting in the election of directors, which means that holders of a majority of the outstanding shares of common stock are able to elect all of our directors, and holders of less than a majority of such shares are not able to elect any director.

### Preferred Stock

Under the terms of our charter, our board of directors is authorized to issue shares of preferred stock in one or more classes or series without stockholder approval. The boardof directors has discretion to set the terms, preferences, conversion or other rights, voting powers, restrictions, limitations as to dividends or other distributions, qualifications and terms or conditions of redemption for each class or series of preferred stock. Every issuance of preferred stock will be required to comply with the requirements of the 1940 Act. The 1940 Act requires that (1) immediately after issuance and before any distribution is made with respect to our common stock and before any purchase of common stock is ma

de, such preferred stock together with all other senior securities must not exceed an amount equal to 50% of our total assets after deducting the amount of such distribution or purchase price, as the case may be, and (2) the holders of shares of preferred stock, if any are issued, must be entitled as a class to elect two directors at all times and to elect a majority of the directors if distributions on such preferred stock are in arrears by two years or more. Certain matters under the 1940 Act require the separate vote of the holders of any issued and outstanding preferred stock. We believe that the availability for issuance of preferred stock will provide us with increased flexibility in structuring future financings and acquisitions. Pursuant to the NASAA Omnibus Guidelines, before any preferred stock may be issued by us, a majority of our independent directors that do not have an interest in the transaction must (i) approve any such offering of preferred stock; and (ii) have access, at our expense, to our securities counsel or independent legal counsel.

### Limitation on Liability of Directors and Officers; Indemnification and Advance of Expenses

Maryland law permits a Maryland corporation to include in its charter a provision limiting the liability of its directors and officers to the corporation and its stockholders for money damages except for liability resulting from (a) actual receipt of an improper benefit or profit in money, property or services or (b) active and deliberate dishonesty established by a final judgment and which is material to the cause of action.

Maryland law requires a corporation (unless its charter provides otherwise, which our charter does not) to indemnify a director or officer who has been successful in the defense of any proceeding to which he or she is made or threatened to be made a party by reason of his or her service in that capacity. Maryland law permits a corporation to indemnify its present and former directors and officers against judgments, penalties, fines, settlements and reasonable expenses actually incurred by them in connection with any proceeding to which they may be made or threatened to be made a party by reason of their service in those or other capacities unless it is established that (a) the act or omission of the director or officer was material to the matter giving rise to the proceeding and (1) was committed in bad faith or (2) was the result of active and deliberate dishonesty, (b) the director or officer actually received an improper personal benefit in money, property or services or (c) in the case of any criminal proceeding, the director or officer had reasonable cause to believe that the act or omission was unlawful. However, under Maryland law, a Maryland corporation may not indemnify for an adverse judgment in a suit by or in the right of the corporation or for a judgment of liability on the basis that a personal benefit was improperly received, unless in either case a court orders indemnification, and then only for expenses. In addition, Maryland law permits a corporation to advance reasonable expenses to a director or officer upon the corporation's receipt of (a) a written affirmation by the director or officer of his or her good faith belief that he or she has met the standard of conduct necessary for indemnification by the corporation and (b) a written undertaking by him or her or on his or her behalf to repay the amount paid or reimbursed by the corporation if it is ultimately determined that the standard of conduct was not met.

Our charter contains a provision that limits the liability of our directors and officers to us and our stockholders for money damages and our charter requires us to indemnify and advance expenses (including reasonable attorneys' fees and amounts reasonably paid in settlement) to (i) any present or former director or officer, (ii) any individual who, while a director or officer and, at our request, serves or has served another corporation, partnership, limited liability company, joint venture, trust, employee benefit plan or other enterprise as a director, officer, partner, member, manager or trustee and (iii) our Adviser and its directors, executive officers and controlling persons, and any other person or entity affiliated with it. However, in accordance with the NASAA Omnibus Guidelines, our charter and the Investment Advisory Agreement provide that we may not indemnify an indemnitee for any liability or loss suffered by such indemnitee nor hold harmless such indemnitee for any loss or liability suffered by us unless (1) the indemnitee has determined, in good faith, that the course of conduct which caused the loss or liability was in the best interests of our Company, (2) the indemnitee was acting on behalf of or performing services for us, (3) the liability or loss suffered was not the result of negligence or misconduct by our Adviser, an affiliate of our Adviser or an interested director of the Company, or was not the result of gross negligence or misconduct by an independent director of the Company and (4) the indemnification or agreement to hold harmless is only recoverable out of our net assets and not from our stockholders. In addition, we expect that Main Street and MSC Adviser will indemnify us for losses or damages arising out of their respective misfeasance, bad faith, gross negligence in the performance of their respective duties or by reason of the reckless disregard of their respective duties and obligations under the Sub-Advisory Agreement or the violation of applicable law or the breach of any

In addition, we will not provide indemnification to a person for any loss or liability arising from an alleged violation of federal or state securities laws unless one or more of the following conditions are met: (1) there has been a successful adjudication on the merits of each count involving alleged material securities law violations; (2) such claims have been dismissed with prejudice on the merits by a court of competent jurisdiction; or (3) a court of competent jurisdiction approves a settlement of the claims against the indemnitee and finds that indemnification of the settlement and the related costs should be made, and the court considering the request for indemnification has been advised of the position of the SEC and of the published position of any state securities regulatory authority in which the securities were offered or sold as to indemnification for violations of securities laws. We may advance funds to an indemnitee for legal expenses and other costs incurred as a result of legal action for which indemnification is being sought only if all of the following conditions are met: (i) the legal action relates to acts or omissions with respect to the performance of duties or services on our behalf; (ii) the indemnitee

has provided us with written affirmation of his or her good faith belief that he or she has met the standard of conduct necessary for indemnification; (iii) the legal action is initiated by a third party who is not a stockholder or the legal action is initiated by a stockholder acting in his or her capacity as such and a court of competent jurisdiction specifically approves such advancement; and (iv) the indemnitee undertakes to repay the advanced funds to us, together with the applicable legal rate of interest thereon, in cases in which he or she is found not to be entitled to indemnification. We may not incur the cost of that portion of liability insurance which insures the indemnitee for any liability as to which the indemnitee is prohibited from being indemnified under our charter and bylaws.

We have entered into indemnification agreements with our directors and officers. The indemnification agreements provide our directors and officers the maximum indemnification permitted under Maryland law, our charter and the 1940 Act.

# Provisions of the Maryland General Corporation Law and Our Charter and Bylaws

The MGCL and our charter and bylaws contain provisions that could make it more difficult for a potential acquirer to acquire us by means of a tender offer, proxy contest or otherwise. These provisions are expected to discourage certain coercive takeover practices and inadequate takeover bids and to encourage persons seeking to acquire control of us to negotiate first with the board of directors. We believe that the benefits of these provisions outweigh the potential disadvantages of discouraging any such acquisition proposals because the negotiation of such proposals may improve their terms.

### Limited Repurchase Rights

Our charter contains provisions governing our share repurchase program and our repurchase of shares upon the death or disability of a stockholder.

### Share Repurchase Program

In September 2013 we commenced a share repurchase program pursuant to which we intend to offer to repurchase approximately 10% of our weighted average number of outstanding shares in any 12-month period on such terms as may be determined by our board of directors in its complete and absolute discretion unless, in the judgment of the independent directors of our board of directors, such repurchases would not be in the best interests of our stockholders or would violate applicable law. Under the MGCL, except as provided in the following sentence, a Maryland corporation may not make a distribution to stockholders, including pursuant to our repurchase program, if, after giving effect to the distribution, (i) the corporation would not be able to pay its indebtedness in the ordinary course or (ii) the corporation's total assets would be less than its total liabilities plus preferential amounts payable on dissolution with respect to preferred stock (unless our charter provides otherwise). Notwithstanding the provision requiring total assets to exceed total liabilities plus senior liquidation preferences, a corporation may make a distribution, including a repurchase, from: (i) the net earnings of the corporation for the fiscal year in which the distribution is made; (ii) the net earnings of the corporation for the preceding eight fiscal quarters. We will conduct such repurchase offers in accordance with the requirements of Rule 13e-4 of the Exchange Act and the 1940 Act. In months in which we repurchase shares, we will generally conduct repurchases during the last week of the third month of the quarter. Any offer to repurchase shares will be conducted solely through tender offer materials mailed to each stockholder and is not being made through this prospectus.

The board of directors also will consider the following factors, among others, in making its determination regarding whether to cause us to offer to repurchase shares and under what terms:

- the effect of such repurchases on our qualification as RIC (including the consequences of any necessary asset sales);
- the liquidity of our assets (including fees and costs associated with disposing of assets);
- · our investment plans and working capital requirements;
- · the relative economies of scale with respect to our size;
- · our history in repurchasing shares or portions thereof; and
- · the condition of the securities markets.

Unless our board of directors determines otherwise, we will limit the number of shares to be repurchased by us (i) during any calendar year to the proceeds we receive from the sale of our common stock under our distribution reinvestment plan during the trailing four quarters and (ii) in any calendar quarter to 2.5% of the weighted average number of shares of common stock outstanding during the trailing four quarters, though the actual number of shares that we offer to repurchase may be less in light of the limitations noted above. We intend to offer to repurchase such shares on each date of repurchase at a price equal to the NAV per share, as determined within 48 hours prior to the repurchase date. You may tender for repurchase all of the shares you own as of any repurchase date. If the number of shares tendered for repurchase exceeds the number of shares we seek to repurchase, we will repurchase shares on a pro rata basis. As a result, we may repurchase less than the full amount of shares that you request to have repurchased. If we do not repurchase the full amount of your shares that you have requested to be repurchased, or we determine not to make repurchases of our shares, you may not be able

to dispose of your shares. Any periodic repurchase offers will be subject in part to our available cash and compliance with the RIC qualification and diversification rules promulgated under the Code.

Any tender offer presented to our stockholders will remain open for a minimum of 20 business days following the commencement of the tender offer. In the materials that we will send to our stockholders, we will include the date that the tender offer will expire. All tenders for repurchase requests must be received prior to the expiration of the tender offer in order to be valid. If there are any material revisions to the tender offer materials (not including the price at which shares may be tendered) sent to our stockholders, we will send revised materials reflecting such changes and will extend the tender offer period by a minimum of an additional five business days. If the price at which shares may be tendered is changed, we will extend the tender offer period by a minimum of an additional ten business days.

In order to submit shares to be tendered, stockholders will be required to complete a letter of transmittal, which will be included in the materials sent to our stockholders, as well as any other documents required by the letter of transmittal. At any time prior to the expiration of the tender offer, stockholders may withdraw their tenders by submitting a notice of withdrawal to us. If shares have not been accepted for payment by us, tenders may be withdrawn any time after the date that is 40 business days following the commencement of the tender offer.

We will not repurchase shares, or fractions thereof, if such repurchase will cause us to be in violation of the securities or other laws of the United States, Maryland or any other relevant jurisdiction. While we intend to conduct quarterly tender offers as described above, we are not required to do so and may amend, suspend or terminate the share repurchase program at any time.

The following table summarizes the tender offers that we have conducted to date throughJune 30, 2015.

For The Quarter Ended	Repurchase Date	Shares Repurchased	Percentage of Shares Tendered That Were Repurchased	rchase Price er Share	4	Aggregate Consideration for Repurchased Shares (In Thousands)
September 30, 2013	_	_	-%	\$ _	\$	_
December 31, 2013	December 31, 2013	395.00	100%	\$ 8.89	\$	3,512
March 31, 2014	March 31, 2014	1,666.67	100%	\$ 8.85	\$	14,750
June 30, 2014	June 30, 2014	9,763.27	100%	\$ 8.87	\$	86,600
September 30, 2014	September 30, 2014	6,092.90	100%	\$ 8.82	\$	53,739
December 31, 2014	December 17, 2014	340.00	100 %	\$ 8.51	\$	2,893
March 31, 2015	March 25, 2015	33,841.99	100%	\$ 8.54	\$	289,011
June 30, 2015	June 24, 2015	52,799.32	100 %	\$ 8.71	\$	459,882

#### Repurchase Upon Death or Disability

Our charter provides that in the event of the death or disability of a stockholder, we will, upon request, repurchase such stockholder's shares, upon the stockholder or the stockholder's representatives, as applicable, presenting such shares for repurchase regardless of the period the deceased or disabled stockholder owned his or her shares. However, we will not be obligated to repurchase such stockholder's shares if more than two years have elapsed from the date of the applicable death or disability and, in the case of a disability, if the stockholder fails to provide the opinion of the qualified independent physician referred to below. The repurchase price per share to be paid by us to the stockholder's estate, as applicable, will be equal to the NAV per share, as determined within 48 hours prior to the repurchase date. As defined in our charter, "disability" means such stockholder suffers a disability for a period of time, as may be determined by our board of directors, and the accuracy of such determination is confirmed by a qualified independent physician from whom such stockholder is required to receive an examination within 30 days following the board of directors' determination. If such stockholder fails to reasonably cooperate with our board of directors in obtaining the opinion of a qualified independent physician, then our board of directors may, in its reasonable discretion, decide to not make the repurchase.

Importantly, our board of directors will have the right to suspend or terminate any repurchase to be made pursuant to this provision of our charter to the extent that such repurchase would cause us to violate federal law or Maryland law or to the extent that our board of directors determines that it is in our best interest to do so. We are required to promptly notify our stockholders of any changes to this provision of our charter, including any suspension or termination of the provision, through any means reasonably designed to inform our stockholders of such changes.

The requirements contained in this provision of our charter will terminate on the date that our shares are listed on a national securities exchange or are included for quotation in a national securities market.

All shares to be repurchased must be (i) fully transferable and not be subject to any liens or other encumbrances and (ii) free from any restrictions on transfer. If we determine that a lien or other encumbrance or restriction exists against the shares, we will not repurchase any such shares.

### Election of Directors, Number of Directors; Vacancies; Removal

As permitted by Maryland law, a plurality of all the votes cast at a meeting of stockholders duly called and at which a quorum is present will be required to elect a director.

Our charter provides that a majority of our board of directors must be independent directors except for a period of up to 60 days after the death, removal or resignation of an independent director pending the election of such independent director's successor, and the 1940 Act requires that a majority of our board of directors be persons other than "interested persons" as defined in the 1940 Act.

Our charter provides that the number of directors will initially be five, which number may be increased or decreased by the board of directors in accordance with our bylaws. The number of directors currently on our board of directors is five. Our bylaws provide that a majority of our entire board of directors may at any time establish, increase or decrease the number of directors. However, the number of directors may never be less than three or more than fifteen. Except as may be provided by the board of directors in setting the terms of any class or series of preferred stock, any and all vacancies on the board of directors may be filled only by the affirmative vote of a majority of the remaining directors in office, even if the remaining directors do not constitute a quorum, and any director elected to fill a vacancy will serve for the remainder of the full term of the directorship in which the vacancy occurred and until a successor is elected and qualifies, subject to any applicable requirements of the 1940 Act.

### Action by Stockholders

The MGCL provides that stockholder action can be taken only at an annual or special meeting of stockholders or by unanimous consent in lieu of a meeting (unless the charter permits consent by the stockholders entitled to cast not less than the minimum number of votes that would be necessary to authorize or take the action at a meeting, which our charter does not). These provisions, combined with the requirements of our bylaws regarding the calling of a stockholder-requested special meeting of stockholders discussed below, may have the effect of delaying consideration of a stockholder proposal until the next annual meeting.

### Advance Notice Provisions for Stockholder Nominations and Stockholder Proposals

Our bylaws provide that, with respect to an annual meeting of stockholders, nominations of individuals for election to the board of directors and the proposal of other business to be considered by stockholders may be made only (a) pursuant to our notice of the meeting, (b) by or at the direction of the board of directors or (c) by a stockholder who is a stockholder of record both at the time of giving notice required by our bylaws and at the time of the meeting, who is entitled to vote at the meeting in the election of each individual so nominated or on such other business and who has complied with the advance notice procedures of the bylaws. With respect to special meetings of stockholders, only the business specified in our notice of the meeting may be brought before the meeting. Nominations of individuals for election to the board of directors at a special meeting may be made only (i) by or at the direction of the board of directors or (ii) provided that has been called in accordance with our bylaws for the purpose of electing directors, by a stockholder who is a stockholder of record both at the time of giving notice required by our bylaws and at the time of the meeting, who is entitled to vote at the meeting in the election of each individual so nominated and who has complied with the advance notice provisions of the bylaws.

The purpose of requiring stockholders to give us advance notice of nominations and other business is to afford our board of directors a meaningful opportunity to consider the qualifications of the proposed nominees and the advisability of any other proposed business and, to the extent deemed necessary or desirable by our board of directors, to inform stockholders and make recommendations about such qualifications or business, as well as to provide a more orderly procedure for conducting meetings of stockholders. Although our bylaws do not give our board of directors any power to disapprove stockholder nominations for the election of directors or proposals recommending certain action, they may have the effect of precluding a contest for the election of directors or the consideration of stockholder proposals if proper procedures are not followed and of discouraging or deterring a third party from conducting a solicitation of proxies to elect its own slate of directors or to approve its own proposal without regard to whether consideration of such nominees or proposals might be harmful or beneficial to us and our stockholders.

### Calling of Special Meetings of Stockholders

Our bylaws provide that special meetings of stockholders may be called by our board of directors and certain of our officers. Additionally, our bylaws provide that, subject to the satisfaction of certain procedural and informational requirements by the stockholders requesting the meeting, a special meeting of stockholders will be called by our Secretary to act on any matter that may properly be considered at a meeting of stockholders upon the written request of stockholders who are stockholders of record at the time of the request and are entitled to cast not less than 10% of all the votes entitled to be cast on such matter at such meeting.

Approval of Extraordinary Corporate Action; Amendment of Charter and Bylaws

Under Maryland law, a Maryland corporation generally cannot dissolve, amend its charter, merge, convert, sell all or substantially all of its assets, engage in a share exchange or engage in similar transactions outside the ordinary course of business, unless approved by the affirmative vote of stockholders entitled to cast at least two-thirds of the votes entitled to be cast on the matter. However, a Maryland corporation may provide in its charter for approval of these matters by a lesser percentage, but not less than a majority of all of the votes entitled to be cast on the matter.

Under our charter, provided that our directors then in office have approved and declared the action advisable and submitted such action to the stockholders, an amendment to our charter that requires stockholder approval, a merger, a conversion or a sale of all or substantially all of our assets or a similar transaction outside the ordinary course of business, must generally be approved by the affirmative vote of stockholders entitled to cast at least a majority of all the votes entitled to be cast on the matter. Notwithstanding the foregoing, (i) amendments to our charter to make our common stock a "redeemable security" or to convert the Company, whether by merger or otherwise, from a closed-end company to an open-end company, (ii) amendments to our charter relating to the vote required for certain actions and (iii) the dissolution of the Company each must be approved by the affirmative vote of stockholders entitled to cast at least two-thirds of all the votes entitled to be cast on the matter.

Our charter and bylaws provide that the board of directors has the exclusive power to make, alter, amend or repeal any provision of our bylaws.

Our charter provides that the stockholders may, upon the affirmative vote of stockholders entitled to cast a majority of all the votes entitled to be cast on the matter,

- Amend the charter (other than as described above);
- Remove the Adviser and elect a new investment adviser;
- Approve or disapprove the sale of all or substantially all of the Company's assets when such sale is to be made other than in the ordinary course of the Company's business.

Without the approval of stockholders entitled to cast a majority of all the votes entitled to be cast on the matter, our board of directors may not:

- Amend the Investment Advisory Agreement except for amendments that would not adversely affect the interests of our stockholders;
- Except as permitted by our charter, permit our Adviser to voluntarily withdraw as our investment adviser unless such withdrawal would not affect our tax status and would not materially adversely affect our stockholders;
- Appoint a new investment adviser;
- Unless otherwise permitted by law, sell all or substantially all of our assets other than in the ordinary course of business;
   and
- Unless otherwise permitted by law, approve a merger or similar reorganization of our Company.

# No Appraisal Rights

Except with respect to appraisal rights arising in connection with the Control Share Act defined and discussed below, as permitted by the MGCL, our stockholders are not entitled to exercise appraisal rights unless our board of directors determines that appraisal rights apply, with respect to all or any classes or series of stock, to one or more transactions occurring after the date of such determination in connection with which stockholders would otherwise be entitled to exercise appraisal rights.

# Restrictions on Roll-Up Transactions

In connection with a proposed "roll-up transaction," which, in general terms, is any transaction involving the acquisition, merger, conversion or consolidation, directly or indirectly, of our Company and the issuance of securities of an entity that would be created or would survive after the successful completion of the roll-up transaction, we will obtain an appraisal of all of our assets from an independent expert. In order to qualify as an independent expert for this purpose, the person or entity must have no material current or prior business or personal relationship with our Adviser or any affiliate of our Adviser and must be engaged to a substantial extent in the business of rendering opinions regarding the value of assets of the type held by us. If the appraisal will be included in a prospectus used to offer the securities of the entity that would be created or would survive after the successful completion of the roll-up transaction, the appraisal will be filed with the SEC and the states in which the securities are being registered as an exhibit to the registration statement for the Offering. Our assets will be appraised on a consistent basis, and the appraisal will be based on the evaluation of all relevant information and will indicate the value of our assets as of a date immediately prior to the announcement of the proposed roll-up transaction. The

appraisal will assume an orderly liquidation of assets over a 12-month period. The terms of the engagement of such independent expert will clearly state that the engagement is for our benefit and the benefit of our stockholders. We will include a summary of the independent appraisal, indicating all material assumptions underlying the appraisal, in a report to the stockholders in connection with a proposed roll-up transaction.

In connection with a proposed roll-up transaction, the person sponsoring the roll-up transaction must offer to common stockholders who vote against the proposal a choice of:
(1) accepting the securities of the entity that would be created or would survive after the successful completion of the roll-up transaction offered in the proposed roll-up transaction; or (2) one of the following: (i) remaining stockholders and preserving their interests in us on the same terms and conditions as existed previously; or (ii) receiving cash in an amount equal to their pro rata share of the appraised value of our net assets.

We are prohibited from participating in any proposed roll-up transaction: (a) which would result in common stockholders having voting rights in the entity that would be created or would survive after the successful completion of the roll-up transaction that are less than those provided in our charter, including rights with respect to the amendment of the charter and our merger or sale of all or substantially all of our assets; (b) which includes provisions that would operate as a material impediment to, or frustration of, the accumulation of shares by any purchaser of the securities of the entity that would be created or would survive after the successful completion of the roll-up transaction, except to the minimum extent necessary to preserve the tax status of such entity, or which would limit the ability of an investor to exercise the voting rights of its securities of the entity that would be created or would survive after the successful completion of the roll-up transaction on the basis of the number of shares held by that investor; (c) in which our common stockholders' rights to access of records of the entity that would be created or would survive after the successful completion of the roll-up transaction will be less than those provided in our charter; or (d) in which we would bear any of the costs of the roll-up transaction if our common stockholders reject the roll-up transaction.

### **Control Share Acquisitions**

The MGCL provides that control shares of a Maryland corporation acquired in a control share acquisition (the acquisition of issued and outstanding control shares, subject to certain exceptions) have no voting rights except to the extent approved by a vote of two-thirds of the votes entitled to be cast on the matter, which we refer to as the Control Share Act. Shares owned by the acquiror, by officers or by employees who are directors of the corporation are excluded from shares entitled to vote on the matter. Control shares are voting shares of stock which, if aggregated with all other shares of stock owned by the acquirer or in respect of which the acquirer is able to exercise or direct the exercise of voting power (except solely by virtue of a revocable proxy), would entitle the acquirer to exercise voting power in electing directors within one of the following ranges of voting power:

- one-tenth or more but less than onethird;
- · one-third or more but less than a majority;
- a majority or more of all voting power.

The requisite stockholder approval must be obtained each time an acquirer crosses one of the thresholds of voting power set forth above. Control shares do not include shares the acquiring person is then entitled to vote as a result of having previously obtained stockholder approva l.

A person who has made or proposes to make a control share acquisition may compel the board of directors of the corporation to call a special meeting of stockholders to be held within 50 days of demand to consider the voting rights of the shares. The right to compel the calling of a special meeting is subject to the satisfaction of certain conditions. If no request for a meeting is made, the corporation may itself present the question at any stockholders meeting.

If voting rights are not approved at the meeting or if the acquiring person does not deliver an acquiring person statement as required by the statute, then the corporation may redeem for fair value any or all of the control shares, except those for which voting rights have previously been approved. The right of the corporation to redeem control shares is subject to certain conditions and limitations, including compliance with the 1940 Act. If voting rights for control shares are approved at a stockholders meeting and the acquirer becomes entitled to vote a majority of the shares entitled to vote, all other stockholders may exercise appraisal rights.

The Control Share Act does not apply (a) to shares acquired in a merger, consolidation or share exchange if the corporation is a party to the transaction or (b) to acquisitions approved or exempted by the charter or bylaws of the corporation. Our bylaws contain a provision exempting from the Control Share Act any and all acquisitions by any person of our shares of stock. There can be no assurance that such provision will not be amended or eliminated at some time in the future. However, we will amend our bylaws to be subject to the Control Share Act only if the board of directors determines that it would be in the best interests of our stockholders and if the SEC staff expressly approves that our being subject to the Control Share Act does not conflict with the 1940 Act. The SEC staff has issued informal guidance setting forth its position that certain provisions of the Control Share Act, if implemented, would violate Section 18(i) of the 1940 Act.

### **Business Combinations**

Under Maryland law, "business combinations" between a Maryland corporation and an interested stockholder or an affiliate of an interested stockholder are prohibited for five years after the most recent date on which the interested stockholder becomes an interested stockholder, which we refer to as the "Business Combination Act." These business combinations include a merger, consolidation, share exchange or, in circumstances specified in the statute, an asset transfer or issuance or reclassification of equity securities. An interested stockholder is defined as:

- any person who beneficially owns, directly or indirectly, 10% or more of the voting power of the corporation's outstanding voting stock;
- an affiliate or associate of the corporation who, at any time within the two-year period immediately prior to the date in question, was the beneficial owner of directly or indirectly, 10% or more of the voting power of the then outstanding stock of the corporation.

A person is not an interested stockholder under this statute if the board of directors approved in advance the transaction by which he otherwise would have become an interested stockholder. However, in approving a transaction, the board of directors may provide that its approval is subject to compliance, at or after the time of approval, with any terms and conditions determined by the board of directors.

After the five-year prohibition, any business combination between the Maryland corporation and an interested stockholder generally must be recommended by the board of directors of the corporation and approved by the affirmative vote of at least:

- 80% of the votes entitled to be cast by holders of outstanding shares of voting stock of the corporation;
- two-thirds of the votes entitled to be cast by holders of voting stock of the corporation other than shares held by the interested stockholder with whom or with whose affiliate the business combination is to be effected or held by an affiliate or associate of the interested stockholder.

These super-majority vote requirements do not apply if the corporation's common stockholders receive a minimum price, as defined under Maryland law, for their shares in the form of cash or other consideration in the same form as previously paid by the interested stockholder for its shares.

The statute permits various exemptions from its provisions, including business combinations that are exempted by the board of directors prior to the time that the interested stockholder becomes an interested stockholder. Our board of directors has adopted a resolution exempting any business combination between us and any other person from the provisions of the Business Combination Act, provided that the business combination is first approved by the board of directors, including a majority of the directors who are not interested persons as defined in the 1940 Act. This resolution, however, may be altered or repealed in whole or in part at any time. If this resolution is repealed, or the board of directors does not otherwise approve a business combination, the statute may discourage others from trying to acquire control of us and increase the difficulty of consummating any offer.

#### **Additional Provisions of Maryland Law**

Maryland law provides that a Maryland corporation that is subject to the Exchange Act and has at least three independent directors can elect by resolution of the board of directors to be subject to some corporate governance provisions notwithstanding any provision in the corporation's charter and bylaws. Under the applicable statute, a board of directors may classify itself without the vote of stockholders. Further, the board of directors may, by electing into applicable statutory provisions and notwithstanding any contrary provision in the charter or bylaws.

- •provide that a stockholder-requested special meeting of stockholders will be called only at the request of stockholders entitled to cast at least a majority of the votes entitled to be cast at the meeting;
- reserve for itself the exclusive power to fix the number of directors;
- •provide that a director may be removed only by the vote of stockholders entitled to cast two-thirds of all the votes entitled to be cast generally in the election of directors; and
- •provide that all vacancies on the board of directors may be filled only by the affirmative vote of a majority of the remaining directors in office, even if the remaining directors do not constitute a quorum, and that any director elected to fill a vacancy will serve for the remainder of the full term of the directorship and until his or her successor is elected and qualifies.

Pursuant to our charter, we have elected to provide that all vacancies on the board of directors resulting from an increase in the size of the board directors or the death, resignation or removal of a director may be filled only by the affirmative vote of a majority of the

remaining directors, even if the remaining directors do not constitute a quorum and that any director elected to fill a vacancy will serve for the remainder of the full term of the directorship and until a successor is elected and qualifies. Such election is subject to applicable requirements of the 1940 Act and to the provisions of any class or series of preferred stock established by the board of directors.

### Reports to Stockholders

We will make available to you on our website at www.hinessecurities.com or, at our discretion, via email, our quarterly and annual reports and other reports and documents concerning your investment. To the extent required by law or regulation, or, in our discretion, we may also make certain of this information available to you via U.S. mail or other courier. You may always receive a paper copy upon request.

### MATERIAL U.S. FEDERAL INCOME TAX CONSIDERATIONS

The following discussion is a general summary of the material U.S. federal income tax considerations applicable to us and to an investment in our shares. This summary does not purport to be a complete description of the income tax considerations applicable to us or to investors with respect to an investment in shares of our common stock. For example, we have not described tax consequences that we assume to be generally known by investors or certain considerations that may be relevant to certain types of holders subject to special treatment under U.S. federal income tax laws, including stockholders subject to the alternative minimum tax, tax-exempt organizations, insurance companies, dealers in securities, pension plans and trusts, financial institutions, U.S. stockholders (as defined below) whose functional currency is not the U.S. dollar, persons who mark-to-market our shares and persons who hold our shares as part of a "straddle," "hedge" or "conversion" transaction. This summary assumes that investors hold shares of our common stock as capital assets (within the meaning of the Code). The discussion is based upon the Code, Treasury regulations, and administrative and judicial interpretations, each as of the date of this prospectus and all of which are subject to change, possibly retroactively, which could affect the continuing validity of this discussion. We have not sought and do not intend to seek any ruling from the Internal Revenue Service (the "IRS") regarding any offer and sale of shares of our common stock under this prospectus. This summary does not discuss any aspects of U.S. estate or gift tax or foreign, state or local tax. It does not discuss the special treatment under U.S. federal income tax laws that could result if we invested in tax-exempt securities or certain other investment assets.

For purposes of our discussion, a "U.S. stockholder" means a beneficial owner of shares of our common stock that is for U.S. federal income tax purposes:

- a citizen or individual resident of the U.S.:
- a corporation, or other entity treated as a corporation for U.S. federal income tax purposes, created or organized in or under the laws of the U.S. or any state thereof or the District of Columbia:
- an estate, the income of which is subject to U.S. federal income taxation regardless of its source;
- a trust if (1) a U.S. court is able to exercise primary supervision over the administration of such trust and one or more U.S. persons have the authority to control all substantial decisions of the trust or (2) it has a valid election in place to be treated as a U.S. person.

For purposes of our discussion, a "Non-U.S. stockholder" means a beneficial owner of shares of our common stock that is neither a U.S. stockholder nor a partnership (including an entity treated as a partnership for U.S. federal income tax purposes).

If a partnership (including an entity treated as a partnership for U.S. federal income tax purposes) holds shares of our common stock, the tax treatment of a partner or member of the partnership will generally depend upon the status of the partner and the activities of the partnership. A prospective stockholder that is a partner in a partnership holding shares of our common stock should consult his, her or its tax advisors with respect to the purchase, ownership and disposition of shares of our common stock.

Tax matters are very complicated and the tax consequences to an investor of an investment in our shares will depend on the facts of his, her or its particular situation. We encourage investors to consult their own tax advisors regarding the specific consequences of such an investment, including tax reporting requirements, the applicability of U.S. federal, state, local and foreign tax laws, eligibility for the benefits of any applicable tax treaty and the effect of any possible changes in the tax laws.

### Election to be Taxed as a RIC

We have elected to be treated as a RIC under Subchapter M of the Code commencing with our taxable year ended December 31, 2012. As a RIC, we generally will not be subject to corporate-level U.S. federal income taxes on any income that we distribute to our stockholders from our tax earnings and profits. To qualify as a RIC, we must, among other things, meet certain source-of-income and asset diversification requirements (as described below). In addition, in order to obtain RIC tax treatment, we must distribute to our stockholders, for each taxable year, at least 90% of our "investment company taxable income," which is generally our net ordinary income plus the excess, if

any, of realized net short-term capital gain over realized net long-term capital loss(the "Annual Distribution Requirement"). Depending on the amount of taxable income we generate in a tax year, we may choose to spill-over forward taxable income in excess of current year distributions into the next tax year and pay a 4% excise tax on such taxable income. Any such spill-over taxable income must be distributed through a distribution declared prior to filing the final tax return related to the year which generated such taxable income. Even if we qualify as a RIC, we generally will be subject to corporate-level U.S. federal income tax on our undistributed taxable income and could be subject to U.S. federal excise, state, local and foreign taxes.

### Taxation as a RIC

Provided that we qualify as a RIC and satisfy the Annual Distribution Requirement, we will not be subject to U.S. federal income tax on the portion of our investment company taxable income and net capital gain (which we define as net long-term capital gain in excess of net short-term capital loss) that we timely distribute to stockholders. We will be subject to U.S. federal income tax at the regular corporate rates on any income or capital gain not distributed (or deemed distributed) to our stockholders.

We will be subject to a 4% nondeductible U.S. federal excise tax on certain undistributed income of RICs unless we distribute in a timely manner an amount at least equal to the sum of (1) 98.0% of our ordinary income for each calendar year, (2) 98.2% of our capital gain net income for the one-year period ending October 31 in that calendar year (or, if we so elect, for the calendar year) and (3) any net ordinary income and net capital gain for the preceding year that was not distributed during such year and on which the Company paid no U.S. federal income tax.

In order to qualify as a RIC for U.S. federal income tax purposes, we must, among other things:

- elect to be treated as a RIC;
- meet the Annual Distribution Requirement;
- qualify to be treated as a BDC or be registered as a management investment company under the 1940 Act at all times during each taxable year;
- derive in each taxable year at least 90% of our gross income from dividends, interest, payments with respect to certain securities loans, gains from the sale or other
  disposition of stock or other securities or foreign currencies or other income derived with respect to our business of investing in such stock, securities or currencies
  and net income derived from an interest in a "qualified publicly traded partnership" (as defined in the Code), or the 90% Income Test; and
- diversify our holdings so that at the end of each quarter of the taxable year to satisfy the RIC requirements:
  - •at least 50% of the value of our assets must consist of cash, cash equivalents, U.S. Government securities, securities of other RICs, and other securities if such other securities of any one issuer do not represent more than 5% of the value of our assets or more than 10% of the outstanding voting securities of the issuer (which for these purposes includes the equity securities of a "qualified publicly traded partnership"); and
  - •no more than 25% of the value of our assets can be invested in the securities, other than U.S. Government securities or securities of other RICs, (i) of one issuer (ii) of two or more issuers that are controlled, as determined under applicable tax rules, by us and that are engaged in the same or similar or related trades or businesses or (iii) of one or more "qualified publicly traded partnerships," or the Diversification Tests.

To the extent that we invest in entities treated as partnerships for U.S. federal income tax purposes (other than a "qualified publicly traded partnership"), we generally must include the items of gross income derived by the partnerships for purposes of the 90% Income Test, and the income that is derived from a partnership (other than a "qualified publicly traded partnership") will be treated as qualifying income for purposes of the 90% Income Test only to the extent that such income is attributable to items of income of the partnership which would be qualifying income if realized by us directly. In addition, we generally must take into account our proportionate share of the assets held by partnerships (other than a "qualified publicly traded partnership") in which we are a partner for purposes of the Diversification Tests.

In order to meet the 90% Income Test, we may establish one or more special purpose corporations (any such corporation, a "Taxable Subsidiary") to hold assets from which we do not anticipate earning dividend, interest or other qualifying income under the 90% Income Test. Any investments held through a Taxable Subsidiary generally will be subject to U.S. federal income and other taxes, and therefore we can expect to achieve a reduced after-tax yield on such investments.

We may be required to recognize taxable income in circumstances in which we do not receive a corresponding payment in cash. For example, if we hold debt obligations that are treated under applicable tax rules as having original issue discount (such as debt instruments with payment-in-kind interest or, in certain cases, increasing interest rates or issued with warrants), we must include in income each year a portion of the original issue discount that accrues over the life of the obligation, regardless of whether cash representing such income is received by us in the same taxable year. We may also have to include in income other amounts that we have not yet received in cash,

such as deferred loan origination fees that are paid after origination of the loan or are paid in non-cash compensation such as warrants or stock. We anticipate that a portion of our income may constitute original issue discount or other income required to be included in taxable income prior to receipt of cash.

Because any original issue discount or other amounts accrued will be included in our investment company taxable income for the year of the accrual, we may be required to make a distribution to our stockholders in order to satisfy the Annual Distribution Requirement, even though we will not have received any corresponding cash amount. As a result, we may have difficulty meeting the annual distribution requirement necessary to obtain and maintain RIC tax treatment under the Code. We may have to sell some of our investments at times and/or at prices we would not consider advantageous, raise additional debt or equity capital or forgo new investment opportunities for this purpose. If we are not able to obtain cash from other sources, we may fail to qualify for RIC tax treatment and thus become subject to corporate-level U.S. federal income tax.

Furthermore, a portfolio company in which we invest may face financial difficulty that requires us to work-out, modify or otherwise restructure our investment in the portfolio company. Any such restructuring may result in unusable capital losses and future non-cash income. Any restructuring may also result in our recognition of a substantial amount of non-qualifying income for purposes of the 90% Income Test, such as cancellation of indebtedness income in connection with the work-out of a leveraged investment (which, while not free from doubt, may be treated as non-qualifying income) or the receipt of other non-qualifying income.

Gain or loss realized by us from warrants acquired by us as well as any loss attributable to the lapse of such warrants generally will be treated as capital gain or loss. Such gain or loss generally will be long-term or short-term, depending on how long we held a particular warrant.

Investments by us in non-U.S. securities may be subject to non-U.S. income, withholding and other taxes, and therefore, our yield on any such securities may be reduced by such non-U.S. taxes. Stockholders will generally not be entitled to claim a credit or deduction with respect to non-U.S. taxes paid by us.

If we purchase shares in a "passive foreign investment company," or PFIC, we may be subject to U.S. federal income tax on a portion of any "excess distribution" or gain from the disposition of such shares even if such income is distributed as a taxable dividend by us to our stockholders. Additional charges in the nature of interest may be imposed on us in respect of deferred taxes arising from such distributions or gains. If we invest in a PFIC and elect to treat the PFIC as a "qualified electing fund" under the Code ("QEF") in lieu of the foregoing requirements, we will be required to include in income each year a portion of the ordinary earnings and net capital gain of the QEF, even if such income is not distributed to it. Alternatively, we can elect to mark-to-market at the end of each taxable year our shares in a PFIC; in this case, we will recognize as ordinary income any increase in the value of such shares and as ordinary loss any decrease in such value to the extent it does not exceed prior increases included in income. Under either election, we may be required to recognize taxable income from investments in PFICs in excess of our distributions from PFICs and our proceeds from dispositions of PFIC stock, and such taxable income will be taken into account for purposes of determining our compliance with the Annual Distribution Requirement and calculating our federal excise tax liability.

Under Section 988 of the Code, gain or loss attributable to fluctuations in exchange rates between the time we accrue income, expenses, or other liabilities denominated in a foreign currency and the time we actually collect such income or pay such expenses or liabilities are generally treated as ordinary income or loss. Similarly, gain or loss on foreign currency forward contracts and the disposition of debt denominated in a foreign currency, to the extent attributable to fluctuations in exchange rates between the acquisition and disposition dates, are also treated as ordinary income or loss.

Although we do not presently expect to do so, we are authorized to borrow funds and to sell assets in order to satisfy distribution requirements. However, under the 1940 Act, we are not permitted to make distributions to our stockholders while our debt obligations and other senior securities are outstanding unless certain "asset coverage" tests are met. See "Regulation — Qualifying Assets" and "Regulation — Senior Securities." Moreover, our ability to dispose of assets to meet our distribution requirements may be limited by (1) the illiquid nature of our portfolio and/or (2) other requirements relating to our status as a RIC, including the Diversification Tests. If we dispose of assets in order to meet the Annual Distribution Requirement or to avoid the excise tax, we may make such dispositions at times that, from an investment standpoint, are not advantageous.

If we fail to satisfy the Annual Distribution Requirement or otherwise fail to qualify as a RIC in any taxable year, we will be subject to tax in that year on all of our taxable income, regardless of whether we make any distributions to our stockholders. In that case, all of such income will be subject to corporate-level U.S. federal income tax, reducing the amount available to be distributed to our stockholders. See "— Failure To Obtain RIC Tax Treatment."

As a RIC, we are not allowed to carry forward or carry back a net operating loss for purposes of computing our investment company taxable income in other taxable years. U.S. federal income tax law generally permits a RIC to carry forward (i) the excess of its net short-term capital loss over its net long-term capital gain for a given year as a short-term capital loss arising on the first day of the following

year and (ii) the excess of its net long- term capital loss over its net short-term capital gain for a given year as a long-term capital loss arising on the first day of the following year. However, future transactions we engage in may cause our ability to use any capital loss carryforwards, and unrealized losses once realized, to be limited under Section 382 of the Code. Certain of our investment practices may be subject to special and complex U.S. federal income tax provisions that may, among other things, (i) disallow, suspend or otherwise limit the allowance of certain losses or deductions, (ii) convert lower taxed long-term capital gain and qualified dividend income into higher taxed short-term capital gain or ordinary income, (iii) convert an ordinary loss or a deduction into a capital loss (the deductibility of which is more limited), (iv) cause us to recognize income or gain without a corresponding receipt of cash, (v) adversely affect the time as to when a purchase or sale of stock or securities is deemed to occur, (vi) adversely alter the characterization of certain complex financial transactions, and (vii) produce income that will not be qualifying income for purposes of the 90% Income Test. We will monitor our transactions and may make certain tax elections in order to mitigate the effect of these provisions.

As described above, to the extent that we invest in equity securities of entities that are treated as partnerships for U.S. federal income tax purposes, the effect of such investments for purposes of the 90% Income Test and the Diversification Tests will depend on whether or not the partnership is a "qualified publicly traded partnership" (as defined in the Code). If the partnership is a "qualified publicly traded partnership," the net income derived from such investments will be qualifying income for purposes of the 90% Income Test and will be "securities" for purposes of the Diversification Tests. If the partnership, however, is not treated as a "qualified publicly traded partnership," then the consequences of an investment in the partnership will depend upon the amount and type of income and assets of the partnership allocable to us. The income derived from such investments may not be qualifying income for purposes of the 90% Income Test and, therefore, could adversely affect our qualification as a RIC. We intend to monitor our investments in equity securities of entities that are treated as partnerships for U.S. federal income tax purposes to prevent our disqualification as a RIC.

We may invest in preferred securities or other securities the U.S. federal income tax treatment of which may not be clear or may be subject to recharacterization by the IRS. To the extent the tax treatment of such securities or the income from such securities differs from the expected tax treatment, it could affect the timing or character of income recognized, requiring us to purchase or sell securities, or otherwise change our portfolio, in order to comply with the tax rules applicable to RICs under the Code.

The remainder of this discussion assumes that we will qualify as a RIC and satisfy the Annual Distribution Requirement for the 2014 taxable year and each future taxable year.

### Taxation of U.S. Stockholders

Whether an investment in shares of our common stock is appropriate for a U.S. stockholder will depend upon that person's particular circumstances. An investment in shares of our common stock by a U.S. stockholder may have adverse tax consequences. The following summary generally describes certain U.S. federal income tax consequences of an investment in shares of our common stock by taxable U.S. stockholders and not by U.S. stockholders that are generally exempt from U.S. federal income taxation. U.S. stockholders should consult their own tax advisors before making an investment in shares of our common stock.

Distributions by us generally are taxable to U.S. stockholders as ordinary income or capital gain. Distributions of our "investment company taxable income" (which is, generally, our ordinary income excluding net capital gain) will be taxable as ordinary income to U.S. stockholders to the extent of our current or accumulated earnings and profits, whether paid in cash or reinvested in additional common stock. To the extent such distributions paid by us to noncorporate U.S. stockholders (including individuals) are attributable to dividends from U.S. corporations and certain qualified foreign corporations, such distributions generally will be eligible for taxation at rates applicable to "qualifying dividends" (at a maximum U.S. federal income tax rate of 20%) provided that we properly report such distribution as "qualified dividend income" in a written statement furnished to our stockholders and certain holding period and other requirements are satisfied. In this regard, it is not anticipated that a significant portion of distributions paid by us will be attributable to qualifying dividends; therefore, our distributions generally will not qualify for the preferential rates applicable to qualified dividend income. Distributions of our net capital gain (which is generally our net long-term capital gain in excess of net short-term capital loss) properly designated by us as "capital gain dividends" will be taxable to a U.S. stockholder as long-term capital gain (at a maximum U.S. federal income tax rate of 20% in the case of individuals, trusts or estates), regardless of the U.S. stockholder's holding period for his, her or its common stock and regardless of whether paid in cash or reinvested in additional common stock. Distributions in excess of our current and accumulated earnings and profits first will reduce a U.S. stockholder's adjusted tax basis in such stockholder's common stock and, after the adjusted basis is reduced to zero, will constitute capital gain to such U.S. stockholder.

Although we currently intend to distribute any long-term capital gain at least annually, we may in the future decide to retain some or all of our long-term capital gain, but designate the retained amount as a "deemed distribution." In that case, among other consequences, we will pay tax on the retained amount, each U.S. stockholder will be required to include his, her or its proportionate share of the deemed distribution in income as if it had been actually distributed to the U.S. stockholder, and the U.S. stockholder will be entitled to claim a credit equal to his, her or its allocable share of the tax paid thereon by us. The amount of the deemed distribution net of such tax will be added to the U.S. stockholder's tax basis for his, her or its common stock. Since we expect to pay tax on any retained capital gain at our regular corporate tax rate, and since that rate is in excess of the maximum rate currently payable by individuals on net capital gain, the

amount of tax that individual stockholders will be treated as having paid and for which they will receive a credit will exceed the tax they owe on the retained net capital gain. Such excess generally may be claimed as a credit against the U.S. stockholder's other U.S. federal income tax obligations or may be refunded to the extent it exceeds a stockholder's liability for U.S. federal income tax. A stockholder that is not subject to U.S. federal income tax or otherwise required to file a U.S. federal income tax return would be required to file a U.S. federal income tax return on the appropriate form in order to claim a refund for the taxes we paid. In order to utilize the deemed distribution approach, we must provide written notice to our stockholders prior to the expiration of 60 days after the close of the relevant taxable year. We cannot treat any of our investment company taxable income as a "deemed distribution."

We could be subject to the alternative minimum tax, or the AMT, but any items that are treated differently for AMT purposes must be apportioned between us and our stockholders and this may affect U.S. stockholders' AMT liabilities. Although regulations explaining the precise method of apportionment have not yet been issued, such items will generally be apportioned in the same proportion that distributions paid to each stockholder bear to our taxable income (determined without regard to the dividends paid deduction), unless a different method for a particular item is warranted under the circumstances.

For purposes of determining (1) whether the Annual Distribution Requirement is satisfied for any year and (2) the amount of capital gain dividends paid for that year, we may, under certain circumstances, elect to treat a dividend that is paid during the following taxable year as if it had been paid during the taxable year in question. If we make such an election, the U.S. stockholder will still be treated as receiving the dividend in the taxable year in which the distribution is made. However, any distributions declared by us in October, November or December of any calendar year, payable to stockholders of record on a specified date in any such month and actually paid during January of the following year, will be treated as if it had been received by our U.S. stockholders on December 31 of the year in which the dividend was declared.

If an investor purchases shares of our common stock shortly before the record date of a distribution, the price of the shares will include the value of the distribution, and the investor will be subject to tax on the distribution even though it represents a return of his, her or its investment.

Under the distribution reinvestment plan, our U.S. stockholders who have not "opted out" of our distribution reinvestment plan will have their cash distributions automatically reinvested in additional shares of our common stock, rather than receiving the cash distributions. Any distributions reinvested under the plan will nevertheless be treated as received by the U.S. stockholders for U.S. federal income tax purposes. A U.S. stockholder will have an adjusted basis in the additional common stock purchased through the plan equal to the amount of the reinvested distribution. The additional shares will have a new holding period commencing on the day following the day on which the shares are credited to the U.S. stockholder's account.

A U.S. stockholder generally will recognize taxable gain or loss if the stockholder sells or otherwise disposes of his, her or its shares of our common stock. The amount of gain or loss will be measured by the difference between such stockholder's adjusted tax basis in the common stock sold and the amount of the proceeds received in exchange. Any gain arising from such sale or disposition generally will be treated as long- term capital gain or loss if the stockholder has held his, her or its shares for more than one year. Otherwise, it will be classified as short-term capital gain or loss. However, any capital loss arising from the sale or disposition of shares of our common stock held for six months or less will be treated as long-term capital loss to the extent of the amount of capital gain dividends received, or undistributed capital gain deemed received, with respect to such shares. In addition, all or a portion of any loss recognized upon a disposition of shares of our common stock may be disallowed if other substantially identical shares are purchased (whether through reinvestment of distributions or otherwise) within 30 days before or after the disposition. The ability to otherwise deduct capital loss may be subject to other limitations under the Code.

In general, noncorporate U.S. stockholders, including individuals, trusts and estates, are subject to U.S. federal income tax (at a maximumU.S. federal income tax rate of 20%) on their net capital gain, or the excess of realized net long- term capital gain over realized net short-term capital loss for a taxable year, including a long-term capital gain derived from an investment in our shares. Such rate is lower than the maximum rate on ordinary income currently payable by individuals. Corporate U.S. stockholders currently are subject to U.S. federal income tax on net capital gain at the maximum 35% rate also applied to ordinary income. Noncorporate stockholders with net capital loss for a year (which we define as capital loss in excess of capital gain) generally may deduct up to \$3,000 of such losses against their ordinary income each year; any net capital loss of a noncorporate stockholder in excess of \$3,000 generally may be carried forward and used in subsequent years as provided in the Code. Corporate stockholders generally may not deduct any net capital loss for a year, but may carry back such losses for three years or carry forward such losses for five years.

Certain U.S. stockholders who are individuals, estates or trusts generally are subject to a 3.8% Medicare tax on their "net investment income," which generally includes dividends on, and capital gain from the sale or other disposition of, shares of our common stock.

A "publicly offered" RIC is a RIC whose shares are either (i) continuously offered pursuant to a public offering, (ii) regularly traded on an established securities market or (iii) held by at least 500 persons at all times during the taxable year. If we are not a publicly offered RIC for any period, a noncorporate stockholder's pro rata portion of our affected expenses, including our management fees, will be treated

as an additional dividend to the stockholder and will be deductible by such stockholder only to the extent permitted under the limitations described below. For noncorporate stockholders, including individuals, trusts, and estates, significant limitations generally apply to the deductibility of certain expenses of a nonpublicly offered RIC, including advisory fees. In particular, these expenses, referred to as miscellaneous itemized deductions, are deductible only to individuals to the extent they exceed 2% of such a stockholder's adjusted gross income, and are not deductible for AMT purposes. While we anticipate that we will constitute a publicly offered RIC after our first tax year, there can be no assurance that we will in fact so qualify for any of our taxable years.

We will send to each of our U.S. stockholders, as promptly as possible after the end of each calendar year, a written statement detailing, on a per share and per distribution basis, the amounts includible in such U.S. stockholder's taxable income for such year as ordinary income and as long-term capital gain. In addition, the U.S. federal tax status of each year's distributions generally will be reported to the IRS (including the amount of dividends, if any, eligible for the 20% maximum rate). Distributions paid by us generally will not be eligible for the dividends-received deduction or the preferential tax rate applicable to qualifying dividends. Distributions may also be subject to additional state, local and foreign taxes depending on a U.S. stockholder's particular situation.

We may be required to withhold U.S. federal income tax, or backup withholding (at a rate of 28%), from all taxable distributions to any noncorporate U.S. stockholder (1) who fails to furnish us with a correct taxpayer identification number or a certificate that such stockholder is exempt from backup withholding or (2) with respect to whom the IRS notifies us that such stockholder has failed to properly report certain interest and dividend income to the IRS and to respond to notices to that effect. An individual's taxpayer identification number is his or her social security number. Backup withholding tax is not an additional tax, and any amount withheld may be refunded or credited against the U.S. stockholder's U.S. federal income tax liability, provided that proper information is timely provided to the IRS.

After June 30, 2014, if certain disclosure requirements related to U.S. accounts or ownership are not satisfied, a U.S. federal withholding tax at a 30% rate will be imposed on dividends received by U.S. stockholders that own their stock through foreign accounts or foreign intermediaries. In addition, for taxable years beginning after December 31, 2016, if certain disclosure requirements related to U.S. accounts or ownership are not satisfied, a U.S. federal withholding tax at a 30% rate will be imposed on proceeds of sale in respect of our stock received by U.S. stockholders that own their stock through foreign accounts or foreign intermediaries. We will not pay any additional amounts in respect of any amounts withheld.

Under U.S. Treasury regulations, if a stockholder recognizes a loss with respect to shares of our stock of \$2 million or more for an individual, S corporation, trust, or a partnership with at least one noncorporate partner or \$10 million or more for a stockholder that is either a corporation or a partnership with only corporate partners in any single taxable year (or a greater loss over a combination of years), the stockholder must file with the IRS a disclosure statement on IRS Form 8886 (or successor form). Direct stockholders of portfolio securities in many cases are excepted from this reporting requirement, but under current guidance, stockholders of a RIC are not excepted. Future guidance may extend the current exception from this reporting requirement to stockholders of most or all RICs. The fact that a loss is reportable under these regulations does not affect the legal determination of whether the taxpayer's treatment of the loss is proper. Significant monetary penalties apply to a failure to comply with this reporting requirement. States may also have a similar reporting requirement. Stockholders should consult their own tax advisors to determine the applicability of these regulations in light of their individual circumstances.

### Taxation of Non-U.S. Stockholders

Whether an investment in the shares is appropriate for a Non-U.S. stockholder will depend upon that person's particular circumstances. An investment in the shares by a Non-U.S. stockholder may have adverse tax consequences. Non-U.S. stockholders should consult their tax advisers before investing in shares of our common stock.

Distributions of our "investment company taxable income" to Non-U.S. stockholders that are not "effectively connected" with a U.S. trade or business carried on by the Non-U.S. stockholder, will generally be subject to withholding of U.S. federal income tax at a rate of 30% (or lower rate provided by an applicable treaty) to the extent of our current and accumulated earnings and profits, unless an applicable exception applies. For taxable years beginning before 2014, however, we generally will not be required to withhold any amounts with respect to distributions of (i) U.S.-source interest income that would not have been subject to withholding of U.S. federal income tax if they had been earned directly by a Non-U.S. stockholder, and (ii) net short-term capital gains in excess of net long-term capital losses that would not have been subject to withholding of U.S. federal income tax if they had been earned directly by a Non-U.S. stockholder, in each case only to the extent that such distributions are properly reported by us as "interest-related dividends" or "short-term capital gain dividends," as the case may be, and certain other requirements are met.

Actual or deemed distributions of our net capital gain to a Non-U.S. stockholder, and gains realized by a Non-U.S. stockholder upon the sale of our common stock, that are not effectively connected with a U.S. trade or business carried on by the Non-U.S. stockholder, will generally not be subject to U.S. federal withholding tax and generally will not be subject to U.S. federal income tax unless the Non-U.S. stockholder is a nonresident alien individual and is physically present in the U.S. for more than 182 days during the taxable year and meets certain other requirements. However, withholding of U.S. federal income tax at a rate of 30% on capital gain of nonresident alien

individuals who are physically present in the U.S. for more than the 182 day period only applies in exceptional cases because any individual present in the U.S. for more than 182 days during the taxable year is generally treated as a resident for U.S. federal income tax purposes; in that case, he or she would be subject to U.S.federal income tax on his or her worldwide income at the graduated rates applicable to U.S. citizens, rather than the 30% U.S. federal withholding tax.

If we distribute our net capital gain in the form of deemed rather than actual distributions (which we may do in the future), a Non-U.S. stockholder will be entitled to a U.S. federal income tax credit or tax refund equal to the stockholder's allocable share of the tax we pay on the capital gain deemed to have been distributed. In order to obtain the refund, the Non-U.S. stockholder must obtain a U.S. taxpayer identification number and file a U.S. federal income tax return even if the Non-U.S. stockholder would not otherwise be required to obtain a U.S. taxpayer identification number or file a U.S. federal income tax return. Accordingly, investment in the shares may not be appropriate for a Non-U.S. stockholder.

Distributions of our "investment company taxable income" and net capital gain (including deemed distributions) to Non-U.S. stockholders, and gain realized by Non-U.S. stockholders upon the sale of our common stock that is "effectively connected" with a U.S. trade or business carried on by the Non-U.S. stockholder (or if an income tax treaty applies, attributable to a "permanent establishment" in the U.S.), will be subject to U.S. federal income tax at the graduated rates applicable to U.S. citizens, residents and domestic corporations. Corporate Non-U.S. stockholders may also be subject to an additional branch profits tax at a rate of 30% imposed by the Code (or lower rate provided by an applicable treaty). In the case of a noncorporate Non-U.S. stockholder, we may be required to withhold U.S. federal income tax from distributions that are otherwise exempt from withholding tax (or taxable at a reduced rate) unless the Non-U.S. stockholder certifies his or her foreign status under penalties of perjury or otherwise establishes an exemption.

The tax consequences to a Non-U.S. stockholder entitled to claim the benefits of an applicable tax treaty may differ from those described herein. Non-U.S. stockholders are advised to consult their own tax advisers with respect to the particular tax consequences to them of an investment in our shares.

A Non-U.S. stockholder who is a nonresident alien individual may be subject to information reporting and backup withholding of U.S. federal income tax on dividends unless the Non-U.S. stockholder provides us or the dividend paying agent with an IRS Form W-8BEN (or an acceptable substitute form) or otherwise meets documentary evidence requirements for establishing that it is a Non-U.S. stockholder or otherwise establishes an exemption from backup withholding.

After June 30, 2014, if certain disclosure requirements related to U.S. accounts or ownership are not satisfied, a U.S. federal withholding tax at a 30% rate will be imposed on dividends received by certain Non-U.S. stockholders. In addition, for taxable years beginning after December 31, 2016, if certain disclosure requirements related to U.S. accounts or ownership are not satisfied, a U.S. federal withholding tax at a 30% rate will be imposed on proceeds of sale in respect of shares of our common stock received by certain Non-U.S. stockholders. If payment of withholding taxes is required, Non-U.S. stockholders that are otherwise eligible for an exemption from, or reduction of, U.S. federal withholding taxes with respect to such dividends and proceeds will be required to seek a refund from the IRS to obtain the benefit of such exemption or reduction. We will not pay any additional amounts in respect of any amounts withheld.

Non-U.S. persons should consult their own tax advisors with respect to the U.S. federal income tax and withholding tax, and state, local and foreign tax consequences of an investment in the shares.

### Failure To Obtain RIC Tax Treatment

If we fail to satisfy the 90% Income Test or the Diversification Tests for any taxable year, we may nevertheless continue to qualify as a RIC for such year if certain relief provisions are applicable (which may, among other things, require us to pay certain corporate-level federal taxes or to dispose of certain assets).

If we were unable to obtain tax treatment as a RIC, we would be subject to tax on all of our taxable income at regular corporate rates. We would not be able to deduct distributions to stockholders, nor would they be required to be made. Distributions would generally be taxable to our stockholders as dividend income to the extent of our current and accumulated earnings and profits (in the case of noncorporate U.S. stockholders, at a maximum rate applicable to qualified dividend income of 20%). Subject to certain limitations under the Code, corporate distributees would be eligible for the dividends-received deduction. Distributions in excess of our current and accumulated earnings and profits would be treated first as a return of capital to the extent of the stockholder's tax basis, and any remaining distributions would be treated as a capital gain.

If we fail to meet the RIC requirements for more than two consecutive years and then, seek to re-qualify as a RIC, we would be subject to corporate-level taxation on any built-in gain recognized during the succeeding 10-year period unless we made a special election to recognize all such built-in gain upon our re-qualification as a RIC and to pay the corporate-level tax on such built-in gain.

### **Backup Withholding and Information Reporting**

**U.S. Stockholders.** Information returns are required to be filed with the IRS in connection with dividends on the common stock and proceeds received from a sale or other disposition of the common stock to a U.S. stockholder unless the U.S. stockholder is an exempt recipient. U.S. stockholders may also be subject to backup withholding on these payments in respect of the common stock unless such U.S. stockholder provides its taxpayer identification number and otherwise complies with applicable requirements of the backup withholding rules or provides proof of an applicable exemption.

Non-U.S. Stockholders. Information returns are required to be filed with the IRS in connection with payment of dividends on the common stock to Non-U.S. stockholders. Unless a Non-U.S. stockholder complies with certification procedures to establish that it is not a United States person, information returns may also be filed with the IRS in connection with the proceeds from a sale or other disposition of the common stock. A Non-U.S. stockholder may be subject to backup withholding on these payments unless it complies with certification procedures to establish that it is not a United States person or otherwise establishes an exemption. The certification procedures required to claim the exemption from withholding tax on interest described above under "Taxation of Non-U.S. Stockholders" will satisfy the certification requirements necessary to avoid backup withholding as well.

Amounts withheld under the backup withholding rules are not additional taxes and may be refunded or credited against a U.S. stockholder's or Non-U.S. stockholder's U.S. federal income tax liability, if any, provided the required information is timely furnished to the IRS.

### Possible Legislative or Other Actions Affecting Tax Considerations

Prospective investors should recognize that the present U.S. federal income tax treatment of an investment in our stock may be modified by legislative, judicial or administrative action at any time, and that any such action may affect investments and commitments previously made. The rules dealing with U.S. federal income taxation are constantly under review by persons involved in the legislative process any by the IRS and the U.S. Treasury Department, resulting in revisions of regulations and revised interpretations of established concepts as well as statutory changes. Revisions in U.S. federal tax laws and interpretations thereof could adversely affect the tax consequences of an investment in our stock.

### State and Local Tax Treatment

The state and local treatment may differ from U.S. federal income tax treatment.

The discussion set forth herein does not constitute tax advice, and potential investors should consult their own tax advisors concerning the tax considerations relevant to their particular situation.

### REGULATION

We have elected to be regulated as a BDC under the 1940 Act. The 1940 Act contains prohibitions and restrictions relating to transactions between BDCs and their affiliates, principal underwriters and affiliates of those affiliates or underwriters. The 1940 Act requires that a majority of the directors be persons other than "interested persons," as that term is defined in the 1940 Act. In addition, the 1940 Act provides that we may not change the nature of our business so as to cease to be, or to withdraw our election as, a BDC unless approved by the lesser of (i) 67% or more of the voting securities present at a meeting if the holders of more than 50% of our outstanding voting securities are present or represented by proxy or (ii) 50% of our voting securities.

We are generally not permitted to sell our common stock at a price below NAV per share. See "Risk Factors — Risks Related to Business Development Companies — Regulations governing our operation as a BDC and RIC will affect our ability to raise, and the way in which we raise, additional capital or borrow for investment purposes, which may have a negative effect on our growth." We may, however, sell our common stock, or warrants, options or rights to acquire our common stock, at a price below the then-current NAV of our common stock if our board of directors determines that such sale is in our best interests and the best interests of our stockholders, and our stockholders approve such sale. In addition, we may generally issue new shares of our common stock at a price below NAV in rights offerings to existing stockholders, in payment of dividends and in certain other limited circumstances.

### **Qualifying Assets**

Under the 1940 Act, a BDC may not acquire any asset other than assets of the type listed in Section 55(a) of the 1940 Act, which are referred to as qualifying assets, unless, at the time the acquisition is made, qualifying assets represent at least 70% of the company's total assets. The principal categories of qualifying assets relevant to our business are any of the following:

1. Securities purchased in transactions not involving any public offering from the issuer of such securities, which issuer (subject to certain limited exceptions) is an eligible portfolio company, or from any person who is, or has been during the preceding 13

months, an affiliated person of an eligible portfolio company, or from any other person, subject to such rules as may be prescribed by the SEC. An eligible portfolio company is defined in the 1940 Act as any issuer which:

- is organized under the laws of, and has its principal place of business in, the
- b. is not an investment company (other than a small business investment company wholly owned by the BDC) or a company that would be an investment company but for certain exclusions under the 1940 Act; and
- satisfies any of c.
  - following:
  - does not have any class of securities that is traded on a national securities

  - has a class of securities listed on a national securities exchange, but has an aggregate market value of outstanding voting and non-voting common ii. equity of less than \$250 million;
  - iii. is controlled by a BDC or a group of companies including a BDC and the BDC has an affiliated person who is a director of the eligible portfolio
  - is a small and solvent company having total assets of not more than \$4.0 million and capital and surplus of not less than \$2.0 iv. million
- 2. Securities of any eligible portfolio company that we control.
- Securities purchased in a private transaction from a U.S. issuer that is not an investment company or from an affiliated person of the issuer, or in transactions incident thereto, if the issuer is in bankruptcy and subject to reorganization or if the issuer, immediately prior to the purchase of its securities was unable to meet its obligations as they came due without material assistance other than conventional lending or financing arrangements.
- Securities of an eligible portfolio company purchased from any person in a private transaction if there is no ready market for such securities and we already own 60% 4. of the outstanding equity of the eligible portfolio company.
- 5. Securities received in exchange for or distributed on or with respect to securities described in(1) through (4) above, or pursuant to the exercise of warrants or rights relating to such securities.
- Cash, cash equivalents, U.S. government securities or high-quality debt securities maturing in one year or less from the time of 6. investment.

In addition, a BDC must have been organized and have its principal place of business in the U.S. and must be operated for the purpose of making investments in the types of securities described in (1), (2) or (3) above.

# Managerial Assistance to Portfolio Companies

In order to count portfolio securities as qualifying assets for the purpose of the 70% test, we must either control the issuer of the securities or must offer to make available to the issuer of the securities (other than small and solvent companies described above) significant managerial assistance; except that, where we purchase such securities in conjunction with one or more other persons acting together, one of the other persons in the group may make available such managerial assistance. Making available managerial assistance means any arrangement whereby the BDC, through its directors, officers or employees, offers to provide, and, if accepted, does so provide, significant guidance and counsel concerning the management, operations or business objectives and policies of a portfolio company.

### **Temporary Investments**

Pending investment in other types of "qualifying assets," as described above, our investments may consist of cash, cash equivalents, U.S. government securities or high-quality debt securities maturing in one year or less from the time of investment, which we refer to, collectively, as temporary investments, so that 70% of our assets are qualifying assets.

# Senior Securities

We are permitted, under specified conditions, to issue multiple classes of debt and one class of stock senior to our common stock if our asset coverage, as defined in the 1940 Act, is at least equal to 200% immediately after each such issuance. In addition, while any senior securities remain outstanding, we must make provisions to prohibit any distribution to our stockholders or the repurchase of such securities or shares unless we meet the applicable asset coverage ratios at the time of the distribution or repurchase. We may also borrow amounts up to 5% of the value of our total assets for temporary or emergency purposes without regard to asset coverage. For a discussion of the risks associated with leverage, see "Item 1A. Risk Factors — Risks Relating to Business Development Companies — Regulations governing our operation as a BDC and RIC will affect our ability to raise, and the way in which we raise additional capital or borrow for investment purposes, which may have a negative effect on our growth.

### **Code of Ethics**

We, our Advisers and our Dealer Manager have each adopted a code of ethics that establishes procedures for personal investments and restricts certain personal securities transactions. Personnel subject to each code may invest in securities for their personal investment accounts, including securities that may be purchased or held by us, so long as such investments are made in accordance with the code's requirements. We have attached these codes of ethics as exhibits to the registration statement pertaining to the Offering of our shares of

common stock. You may also read and copy, after paying a duplication fee, the codes of ethics at the SEC's Public Reference Room located at 100 F Street, N.E., Washington, D.C. 20549, or by making an electronic request to the following email address: publicinfo@sec.gov. You may obtain information on the operation of the Public Reference Room by calling the SEC at (202) 942-8090. In addition, the code of ethics is available on the EDGAR Database on the SEC's Internet site at http://www.sec.gov.

### **Compliance Policies and Procedures**

We and our Adviser have adopted and implemented written policies and procedures reasonably designed to prevent violation of the federal securities laws, and our board of directors is required to review these compliance policies and procedures annually to assess their adequacy and the effectiveness of their implementation. We have designated Susan Dudley as our Chief Compliance Officer.

#### **Proxy Voting Policies and Procedures**

It is unlikely that our portfolio investments will solicit proxies for shareholder votes on a regular basis. To the extent we receive proxy statements, however, we have delegated our proxy voting responsibility to our Adviser. The proxy voting policies and procedures of our Adviser are set forth below. The guidelines are reviewed periodically by our Adviser and our independent directors, and, accordingly, are subject to change.

#### Introduction

As an investment adviser registered under the Advisers Act, our Adviser has a fiduciary duty to act solely in the best interests of its clients. As part of this duty, it recognizes that it must vote client securities in a timely manner free of conflicts of interest and in the best interests of its clients.

These policies and procedures for voting proxies for the investment advisory clients of our Adviser are intended to comply with Section 206 of, and Rule 206(4)-6 under, the Advisers Act.

#### **Proxy Policies**

Our Adviser will vote proxies relating to our securities in the best interest of our stockholders. It will review on a case-by-case basis each proposal submitted for a stockholder vote to determine its impact on our portfolio securities. Although our Adviser will generally vote against proposals that may have a negative impact on our portfolio securities, it may vote for such a proposal if there exist compelling long-term reasons to do so.

The proxy voting decisions of our Adviser are made by the senior officers who are responsible for monitoring each of its clients' investments. To ensure that its vote is not the product of a conflict of interest, it will require that: (a) anyone involved in the decision-making process disclose to its Chief Compliance Officer any potential conflict that he or she is aware of and any contact that he or she has had with any interested party regarding a proxy vote; and (b) employees involved in the decision making process or vote administration are prohibited from revealing how our Adviser intends to vote on a proposal in order to reduce any attempted influence from interested parties.

### **Proxy Voting Records**

You may obtain information, without charge, regarding how we voted proxies with respect to our portfolio securities by making a written request for proxy voting information to: Chief Financial Officer, 2800 Post Oak Boulevard, Suite 5000, Houston, Texas 77056-6118, or by collect calling the Company at (888) 220-6121. Also, the SEC maintains a website at www.sec.gov that contains such information.

# Other

As a BDC, we are subject to periodic examinations by the SEC for compliance with the 1940 Act. We are required to provide and maintain a bond issued by a reputable fidelity insurance company to protect us against larceny and embezzlement. Furthermore, as a BDC, we are prohibited from protecting any director or officer against any liability to us or our stockholders arising from misconduct, bad faith, gross negligence or reckless disregard of the duties involved in the conduct of such person's office.

### Securities Exchange Act and Sarbanes-Oxley Act Compliance

We are subject to the reporting and disclosure requirements of the Exchange Act, including the filing of quarterly, annual and current reports, proxy statements and other required items. In addition, we are subject to the Sarbanes-Oxley Act of 2002, which imposes a wide variety of regulatory requirements on publicly held companies and their insiders. Many of these requirements will affect us. For example:

- pursuant to Rule 13a-14 of the Exchange Act, our Chief Executive Officer and Chief Financial Officer are required to certify the accuracy of the financial statements contained in our periodic reports;
- pursuant to Item 307 of Regulation S-K, our periodic reports are required to disclose our conclusions about the effectiveness of our disclosure controls and procedures; and
- pursuant to Rule 13a-15 of the Exchange Act, our management is required to prepare a report regarding its assessment of our internal control over financial reporting.

The Sarbanes-Oxley Act requires us to review our current policies and procedures to determine whether we comply with the Sarbanes-Oxley Act and the regulations promulgated thereunder. We monitor our compliance with all regulations that are adopted under the Sarbanes-Oxley Act and have taken actions necessary to ensure that we comply with that law.

#### PLAN OF DISTRIBUTION

#### General

We are offering a maximum of 150,000,000 shares of our common stock to the public at a current offering price o\\$9.90 per share, except as provided below, through Hines Securities, Inc., our Dealer Manager. The shares are being offered on a "best efforts" basis, which means generally that our Dealer Manager is required to use only its best efforts to sell the shares and it has no firm commitment or obligation to purchase any of the shares. This Offering will terminate on or before the third (3rd) anniversary of the effectiveness date of the registration statement of which this prospectus forms a part.

This Offering must be registered in every state in which we offer or sell shares. Generally, such registrations are for a period of one year. Thus, we may have to stop selling shares in any state in which our registration is not renewed or otherwise extended annually. We reserve the right to terminate this Offering at any time prior to the stated termination date.

We held our initial closing under the Initial Offering on September 17, 2012, and we currently conduct closings on a weekly basis. Subject to the requirements of state securities regulators with respect to sales to residents of their states, there is no minimum number of shares required to be sold in this Offering. All subscription payments are placed in a segregated interest-bearing account and held in trust for our subscribers' benefit, pending release to us at the next scheduled weekly closing. We are offering shares of our common stock on a continuous basis at a current offering price of \$9.90 per share. However, to the extent that our NAV per share increases, we will sell shares of our common stock at a price necessary to ensure that shares of our common stock are not sold at a price per share, after deduction of selling commissions and Dealer Manager fees, that is below our NAV per share. In the event of a material decline in our NAV per share that we deem to be non-temporary and that results in a 2.5% or higher decrease of our NAV per share below our then-current net-offering price, and subject to certain other conditions, we will reduce our offering price.

Because the price per share of our common stock may change, persons who subscribe for shares in this Offering must submit subscriptions for a fixed dollar amount rather than for a number of shares and, as a result, may receive fractional shares of our common stock. Promptly following any such adjustment to the offering price per share, we will file a prospectus supplement with the SEC disclosing the adjusted offering price, and we will also post the updated information on our website at <a href="https://www.HinesSecurities.com/bdcs/hms-income-fund/">www.HinesSecurities.com/bdcs/hms-income-fund/</a>. Information contained on our website is not incorporated by reference into this prospectus, and you should not consider that information to be part of this prospectus. We intend to issue shares of common stock issued pursuant to our distribution reinvestment plan on the first day following the completion of the month to which they relate.

### About our Dealer Manager

We have engaged Hines Securities, Inc. as our Dealer Manager. Hines Securities, Inc. is a member firm of FINRA. Hines Securities, Inc. was organized on 2003 for the purpose of participating in and facilitating the distribution of securities of programs sponsored by Hines, its affiliates and its predecessors. Hines Securities, Inc. is indirectly owned by an affiliate of Hines. Hines Securities, Inc. is our Dealer Manager or is named in the registration statement as Dealer Manager in two offerings, including two offerings in which Hines is the sole sponsor, that are effective.

# Compensation of Dealer Manager and Selected Broker-Dealers

Except as provided below, our Dealer Manager receives selling commissions of 7.0% of the gross proceeds of shares sold in the Offering. Our Dealer Manager also receives a Dealer Manager fee up to 3.0% of the gross offering proceeds as compensation for managing and coordinating the Offering, working with the selected broker-dealers and providing sales and marketing assistance.

Our Dealer Manager may authorize other broker-dealers that are members of FINRA, which we refer to as selected broker-dealers, to sell our shares. Our Dealer Manager may re-allow all of its selling commissions attributable to a selected broker-dealer.

Our Dealer Manager, in its sole discretion, may also re-allow to any selected broker-dealer a portion of its Dealer Manager fee as a marketing fee in an amount up to 1.5% of gross proceeds from the Offering of shares sold in the Offering by such selected broker-dealer; and may pay out of its Dealer Manager fee up to an additional 1.0% of gross offering proceeds from the sales of shares sold in the Offering by such broker-dealer, as reimbursement for distribution and marketing-related costs and expenses, such as, fees and costs associated with attending or sponsoring conferences and technology costs. The amount of the reallowance will be based on factors such as the prior or projected volume of sales and the amount of marketing assistance and the level of marketing support provided by the selected broker-dealer, in the past and anticipated to be provided in this Offering. In addition, our Dealer Manager may incur the expense of training and education meetings, business gifts and travel and entertainment expenses which comply with the FINRA Rules and will pay any such expenses out of its Dealer Manager fee . Our Dealer Manager will use the portion of its Dealer Manager fee that it does not reallow to selected broker-dealers to pay commissions and salaries of its registered persons participating in this Offering.

We will not pay selling commissions or Dealer Manager fees on shares sold under our distribution reinvestment plan. The amount that would have been paid as selling commissions and Dealer Manager fees if the shares sold under our distribution reinvestment plan had been sold pursuant to this public Offering of shares will be retained and used by us. Therefore, the net proceeds to us for sales under our distribution reinvestment plan will be greater than the net proceeds to us for sales pursuant to this prospectus.

Under the rules of FINRA, the maximum compensation payable to members of FINRA participating in this Offering may not exceed 10% of our gross offering proceeds. If, upon an abrupt termination of the Offering, the total amount of underwriting compensation paid in connection with the Offering exceeds 10% of our gross offering proceeds (excluding proceeds from the sale of shares under our distribution reinvestment plan), then our Dealer Manager will pay to us an amount equal to the underwriting compensation in excess of 10%.

We have agreed to reimburse our Adviser for all actual issuer costs incurred by our Adviser and its affiliates in connection with this Offering. However, the aggregate of such costs, may not exceed an aggregate of 1.5% of the gross proceeds from the Offering of our common stock during our Offering period. Such issuer costs may include our reimbursements to our Dealer Manager and selected broker-dealers for bona fide out- of-pocket itemized and detailed due diligence expenses incurred by selected broker-dealers and their personnel when visiting our office to verify information relating to us and this Offering and, in some cases, reimbursement of the allocable share of actual out-of-pocket employee expenses of internal due diligence personnel of the selected broker-dealers conducting due diligence on the Offering. These due diligence reimbursements are not considered part of the 10% underwriting compensation under FINRA Rule 2310(b)(4)(B)(vii), so long as they are included in a detailed and itemized invoice, although they are considered an organization and offering expense, which cannot exceed 15% of the offering proceeds.

Other than these fees, we may not pay referral or similar fees to any professional or other person in connection with the distribution of the shares in this Offering.

We have agreed to indemnify the selected broker-dealers, including our Dealer Manager and selected registered investment advisors, against certain liabilities arising under the Securities Act and liabilities arising from breaches of our representations and warranties contained in the Dealer Manager agreement. However, the SEC takes the position that indemnification against liabilities arising under the Securities Act is against public policy and is unenforceable. The broker-dealers participating in the Offering are not obligated to obtain any subscriptions on our behalf, and we cannot assure you that any shares of common stock will be sold.

We will not pay any selling commissions in connection with the sale of shares to investors whose contracts for investment advisory and related brokerage services include a fixed or "wrap" fee feature. Investors may agree with their participating brokers to reduce the amount of selling commissions payable with respect to the sale of their shares down to zero (i) if the investor has engaged the services of a registered investment advisor or other financial advisor who will be paid compensation for investment advisory services or other financial or investment advisor or (ii) if the investor is investing through a bank trust account with respect to which the investor has delegated the decision-making authority for investments made through the account to a bank trust department. The net proceeds to us will not be affected by reducing the commissions payable in connection with such transaction. Neither our Dealer Manager nor its affiliates will directly or indirectly compensate any person engaged as an investment advisor or a bank trust department by a potential investor as an inducement for such investment advisor or bank trust department to advise favorably for an investment in our shares.

We will not pay selling commissions in connection with the sale of our common stock to one or more soliciting dealers and to their respective officers and employees and some of their respective affiliates who request and are entitled to purchase common stock net of selling commissions.

It is illegal for us to pay or award any commissions or other compensation to any person engaged by you for investment advice as an inducement to such advisor to advise you to purchase our common stock. However, nothing herein will prohibit a registered broker-dealer or other properly licensed person from earning a sales commission in connection with a sale of the common stock.

### **Special Discounts**

Our officers and directors and their immediate family members, as well as officers and employees of our Adviser, Main Street, MSC Adviser, and their respective affiliates and their immediate family members (including spouses, parents, grandparents, children and siblings), Friends, and other individuals designated by management, and, if approved by our board of directors, joint venture partners, consultants and other service providers, may purchase shares of our common stock in this Offering without being subject to any selling commissions or Dealer Manager fees. "Friends" mean those individuals who have had long standing business and/or personal relationships with our officers and directors. There is no limit on the number of shares of our common stock that may be sold to such persons.

In addition, the selling commission and the Dealer Manager fee may be reduced or waived in connection with certain categories of sales, such as sales for which a volume discount applies, sales to certain institutional investors, sales through investment advisers or banks acting as trustees or fiduciaries, sales to our affiliates, sales to employees (and their spouses, parents, and minor children) of selected participating broker-dealers, sales made by certain selected participating broker-dealers at the discretion of our Dealer Manager, sales in wrap accounts managed by participating broker-dealers or their affiliates and sales in managed accounts that are managed by participating broker-dealers or their affiliates.

The amount of net proceeds to us will not be affected by reducing or eliminating the selling commissions or the Dealer Manager fee payable in connection with sales to such institutional investors and affiliates. Our Adviser and its affiliates will be expected to hold their shares of our common stock purchased as stockholders for investment and not with a view towards distribution.

To the extent permitted by law and our charter, we will indemnify the selected broker-dealers and our Dealer Manager against some civil liabilities, including certain liabilities under the Securities Act and liabilities arising from breaches of our representations and warranties contained in the Dealer Manager agreement.

### **Volume Discounts**

We offer a reduced share purchase price to "single purchasers" on orders of more than \$500,000 and selling commissions paid to Hines Securities, Inc. and participating broker-dealers will be reduced by the amount of the share purchase price discount. The per share purchase price will apply to the specific range of each share purchased in the total volume ranges set forth in the table below. The reduced purchase price will not affect the amount we receive for investment.

For a "Single Purchaser"	Purchase Price per Share in Volume Discount Range(1)	Selling Commission per Share in Volume Discount Range
\$2,500 - \$500,000.00	\$9.90	7.0 %
500,000.01 - 750,000.00	\$9.80	6.0 %
\$750,000.01 - \$1,000,000.00	\$9.70	5.0 %
\$1,000,000.01 - \$2,500,000.00	\$9.60	4.0 %
\$2,500,000.01 - \$5,000,000.00	\$9.50	3.0 %
Over \$5,000,000.00	\$9.41	2.0 %

 Assumes a \$9.90 per share current offering price. Discounts will be adjusted appropriately for changes in the offering price.

We will apply the reduced selling price per share and selling commissions to the incremental shares within the indicated range only. Thus, for example, a total subscription amount of \$1,250,000 would result in the purchase of 127,830 shares at a weighted average purchase price of \$9.78 per share as shown below:

- •\$500,000 at \$9.90 per share = 50,505 shares; (7% selling commission + 3% Dealer Manager fee):
- •\$250,000 at \$9.80 per share = 25,510 shares; (6% selling commission + 3% Dealer Manager fee);
- •\$250,000 at \$9.70 per share = 25,773 shares; (5% selling commission + 3% Dealer Manager fee); and
- •\$250,000 at \$9.60 per share = 26,042 shares; (4% selling commission + 3% Dealer Manager fee).

Subscriptions may be combined for the purpose of determining the volume discounts in the case of subscriptions made by any "purchaser," as that term is defined below, provided all such shares are purchased through the same broker-dealer. The volume discount is prorated among the separate subscribers considered to be a single "purchaser." Any request to combine more than one subscription must be made in writing submitted simultaneously with your subscription for shares, and must set forth the basis for such request. Any such request is subject to verification by our Dealer Manager that all of such subscriptions were made by a single "purchaser."

For the purposes of such volume discounts, the term "purchaser" includes:

- an individual, his or her spouse and their children under the age of 21 who purchase the shares for his, her or their own
  accounts:
- a corporation, partnership, association, joint-stock company, trust fund or any organized group of persons, whether incorporated or not:
- an employees' trust, pension, profit sharing or other employee benefit plan qualified under Section 401(a) of the Code:
- all commingled trust funds maintained by a given bank;
- any person or entity, or persons or entities, acquiring shares that are clients of and are advised by a single investment adviser registered under the Advisers
   Act.

If a single purchaser described in the categories above wishes to have his, her or its orders so combined, that purchaseris required to request the treatment in writing, which request must set forth the basis for the discount and identify the orders to be combined. Any request is subject to our verification that all of the orders were made by a single purchaser.

Orders also may be combined for the purpose of determining the commissions payable in the case of orders by any purchaser described in any category above who orders additional shares. In this event, the commission payable with respect to the subsequent purchase of shares equals the commission per share which would have been payable in accordance with the commission schedule set forth above if all purchases had been made simultaneously.

Notwithstanding the above, our Dealer Manager may, at its sole discretion, enter into an agreement with a selected broker-dealer, whereby such selected broker-dealer may aggregate subscriptions as part of a combined order for the purpose of offering investors reduced aggregate selling commissions, provided that any such aggregate group of subscriptions must be received from such selected broker-dealer. Additionally, our Dealer Manager may, at its sole discretion, aggregate subscriptions as part of a combined order for the purpose of offering investors reduced aggregate selling commissions, provided that any such aggregate group of subscriptions must be received from our Dealer Manager. Any reduction in selling commissions and Dealer Manager fees is prorated among the separate subscribers.

In order to encourage purchases of shares of our common stock in excess of 500,000 shares, our Dealer Manager may, in its sole discretion, agree with a purchaser to reduce the selling commission and the Dealer Manager fee. However, in no event will the net proceeds to us be affected by such fee reductions. For the purposes of such purchases in excess of 500,000 shares, the term "purchaser" has the same meaning as defined above with respect to volume discount purchases.

### **Subscription Process**

To purchase shares in this Offering, you must complete and sign a subscription agreement (in the form attached to this prospectus as Appendix A) for a specific dollar amount equal to or greater than \$2,500 and pay such amount at the time of subscription. You should pay for your shares by delivering a check for the full purchase price of the shares, payable to "HMS Income Fund, Inc." You should exercise care to ensure that the applicable subscription agreement is filled out correctly and completely.

By executing the subscription agreement, you will attest that you:

```
    •have received the final prospectus;
    •accept the terms of our charter;
    •meet the suitability requirements described in this prospectus;
    •are purchasing the shares for your own account;
    •acknowledge that there is no public market for our shares; and
    •are in compliance with the USA PATRIOT Act and are not on any governmental authority watch list
```

We include these representations in our subscription agreement in order to prevent persons who do not meet our suitability standards or other investment qualifications from subscribing to purchase our shares.

Subscriptions will be effective only upon our acceptance, and we reserve the right to reject any subscription in whole or in part. We may not accept a subscription for shares until at least five business days after the date you receive the final prospectus. Within 30 days of our receipt of each completed subscription agreement, we will accept or reject the subscription. If we accept the subscription, we will mail a confirmation within three days. If for any reason we reject the subscription, we will promptly return the funds and the subscription agreement, without interest or deduction, within ten business days after rejecting it. We intend to update the stockholder list at least quarterly to reflect changes in the information contained in such list, including substituted investors. In the case of assignments, where the assignee does not become a substituted investor, we will recognize the assignment not later than the last day of the calendar month following a receipt of notice assignment and required documentation.

### **Investments through IRA Accounts**

Community National Bank has agreed to act as an IRA custodian for investors who would like to purchase shares through an IRA. For any account holder that makes and maintains an investment equal to or greater than \$10,000 in shares of our common stock through an IRA for which Community National Bank serves as custodian, we will pay the base fee for such IRA for the first calendar year and an affiliate of Hines will pay the base fee for such IRA for each successive year. Beginning on the date that their accounts are established, all investors will be responsible for any other fees applicable to their accounts with Community National Bank. Further information about custodial services is available through your broker or through our Dealer Manager. See "Questions and Answers About This Offering — Who can help answer my questions?" for our Dealer Manager's contact information.

### Supplemental Sales Material

In addition to this prospectus, we intend to use supplemental sales material in connection with the Offering, although only when accompanied by or preceded by the delivery of the prospectus, as supplemented. We will file all supplemental sales material with FINRA prior to distributing such material. The supplemental sales material does not contain all of the information material to an investment decision and should only be reviewed after reading the prospectus. The sales material expected to be used in permitted jurisdictions includes:

·investor sales promotion

brochures;

•cover letters transmitting the

prospectus;

·brochures containing a summary description of the

Offering:

•fact sheets describing the general nature of HMS Income Fund, Inc. and our investment

objective;

·asset flyers describing our recent

investments;

broker

updates;

online investor

presentations;

•third-party article

reprints;

website

material;

•electronic media presentations;

and

•client seminars and seminar advertisements and

invitations.

All of the foregoing material is prepared by our Advisers or their affiliates with the exception of the third-party article reprints, if any. In certain jurisdictions, some or all of such sales material may not be available. In addition, the sales material may contain certain quotes from various publications without obtaining the consent of the author or the publication for use of the quoted material in the sales material.

We are offering shares in this Offering only by means of this prospectus. Although the information contained in our supplemental sales materials will not conflict with any of the information contained in the prospectus, as supplemented, the supplemental materials do not purport to be complete and should not be considered a part of or as incorporated by reference in the prospectus, or the registration statement of which the prospectus is a part.

### LIQUIDITY STRATEGY

We intend to explore a potential liquidity event for our stockholders between four and six years following the completion of our offering period. However, we may determine to explore or complete a liquidity event sooner than between four and six years following the completion of our offering period or not at all. We will view our offering period as complete as of the termination date of our most recent public equity offering, if we have not conducted a public offering in any continuous two-year period. We may determine not to pursue a liquidity event if we believe that then-current market conditions are not favorable for a liquidity event, and that such conditions will improve in the future. See "Risk Factors — Risks Relating to the Offering and Our Common Stock — Because there is no public trading market for shares of our common stock and we are not obligated to effectuate a liquidity event by a specified date, it will be difficult for you to sell your shares."

A liquidity event could include (1) the sale of all or substantially all of our assets either on a complete portfolio basis or individually followed by a liquidation, (2) a listing of our shares on a national securities exchange, or (3) a merger or another transaction approved by our board of directors in which our stockholders will receive cash or shares of a publicly traded company. While our intention is to seek to explore a potential liquidity event between four and six years following the completion of our offering period, there can be no assurance that a suitable transaction will be available or that market conditions for a liquidity event will be favorable during that timeframe. In making a determination of what type of liquidity event is in our best interest, our board of directors, including our independent directors, may consider a variety of criteria, including portfolio diversification, portfolio performance, our financial condition, potential access to capital as a listed company, market conditions for the sale of our assets or listing of our securities, internal management considerations and the potential for stockholder liquidity. If we determine to pursue a listing of our securities on a national securities exchange in the future, at that time we may consider either an internal or an external management structure.

Prior to the completion of a liquidity event, our share repurchase program may provide a limited opportunity for you to have your shares of common stock repurchased, subject to certain restrictions and limitations, at a price which may reflect a discount from the purchase price you paid for the shares being repurchased. See "Share Repurchase Program" for a detailed description of our share repurchase program.

FINRA Rule 2310(b)(3)(D) requires that we disclose the liquidity of prior public programs sponsored by Hines, our Sponsor. In addition to HMS Income Fund, Inc., the Hines group of companies has sponsored the following three other public programs: Hines REIT, Hines Global REIT, and Hines Global REIT II, none of which has reached the period in which it expected to consider a liquidation event.

### SHARE REPURCHASE PROGRAM

In September 2013, we commenced a share repurchase program pursuant to which we intend to offer to repurchase approximately 10% of our weighted average number of outstanding shares in any 12-month period on such terms as may be determined by our board of directors in its complete and absolute discretion unless, in the judgment of the independent directors of our board of directors, such repurchases would not be in the best interests of our stockholders or would violate applicable law. Under the MGCL, except as provided in the following sentence, a Maryland corporation may not make a distribution to stockholders, including pursuant to our repurchase program, if, after giving effect to the distribution, (i) the corporation would not be able to pay its indebtedness in the ordinary course or (ii) the corporation's total assets would be less than its total liabilities plus preferential amounts payable on dissolution with respect to preferred stock (unless our charter provides otherwise). Notwithstanding the provision requiring total assets to exceed total liabilities plus senior liquidation preferences, a corporation may make a distribution, including a repurchase, from: (i) the net earnings of the corporation for the fiscal year in which the distribution is made; (ii) the net earnings of the corporation for the preceding fiscal year; or (iii) the sum of the net earnings of the corporation for the preceding eight fiscal quarters. We will conduct such repurchase offers in accordance with the requirements of Rule 13e-4 of the Exchange Act and the 1940 Act. In months in which we repurchase shares, we will generally conduct repurchases on the same date that we hold our last weekly closing for the sale of shares in this Offering. Any offer to repurchase shares will be conducted solely through tender offer materials mailed to each stockholder and is not being made through this prospectus.

The board of directors also will consider the following factors in making its determination regarding whether to cause us to offer to repurchase shares and under what terms:

- · the effect of such repurchases on our qualification as RIC (including the consequences of any necessary asset sales);
- · the liquidity of our assets (including fees and costs associated with disposing of assets);
- · our investment plans and working capital requirements;
- the relative economies of scale with respect to our size;
- · our history in repurchasing shares or portions thereof; and
- the condition of the securities markets.

Unless our board of directors determines otherwise, we will limit the number of shares to be repurchased by us (i) during any calendar year to the proceeds we receive from the sale of our common stock under our distribution reinvestment plan during the trailing four quarters, and (ii) in any calendar quarter to 2.5% of the weighted average number of shares of common stock outstanding during the trailing four quarters, though the actual number of shares that we offer to repurchase may be less in light of the limitations noted above. We intend to offer to repurchase such shares on each date of repurchase at a price equal to the NAV per share, as determined within 48 hours prior to the repurchase date.

You may tender for repurchase all of the shares you own as of any repurchase date. If the number of shares tendered for repurchase exceeds the number of shares we seek to repurchase, we will repurchase shares on a pro rata basis. As a result, we may repurchase less than the full amount of shares that you request to have repurchased. If we do not repurchase the full amount of your shares that you have requested to be repurchased, or we determine not to make repurchases of our shares, you may not be able to dispose of your shares. Any periodic repurchase offers will be subject in part to our available cash and compliance with the RIC qualification and diversification rules promulgated under the Code.

Any tender offer presented to our stockholders will remain open for a minimum of 20 business days following the commencement of the tender offer. In the materials that we will send to our stockholders, we will include the date that the tender offer will expire. All tenders for repurchase requests must be received prior to the expiration of the tender offer in order to be valid. If there are any material revisions to the tender offer materials (not including the price at which shares may be tendered) sent to our stockholders, we will send revised materials reflecting such changes and will extend the tender offer period by a minimum of an additional five business days. If the price at which shares may be tendered is changed, we will extend the tender offer period by a minimum of an additional ten business days.

In order to submit shares to be tendered, stockholders will be required to complete a letter of transmittal, which will be included in the materials sent to our stockholders, as well as any other documents required by the letter of transmittal. At any time prior to the expiration of the tender offer, stockholders may withdraw their tenders by submitting a notice of withdrawal to us. If shares have not been accepted for payment by us, tenders may be withdrawn any time after the date that is 40 business days following the commencement of the tender offer.

We will not repurchase shares, or fractions thereof, if such repurchase will cause us to be in violation of the securities or other laws of the United States, Maryland or any other relevant jurisdiction. While we intend to conduct quarterly tender offers as described above, we are not required to do so and may amend, suspend or terminate the share repurchase program at any time.

Transfer on death designation. You have the option of placing a transfer on death, or TOD, designation on your shares purchased in this Offering. A TOD designation transfers ownership of your shares to your designated beneficiary upon your death. This designation may only be made by individuals, not entities, who are the sole or joint owners with right of survivorship of the shares. However, this option is not available to residents of Louisiana or Puerto Rico. If you would like to place a TOD designation on your shares, you must check the TOD box on the subscription agreement.

### CUSTODIAN, TRANSFER AND DISTRIBUTION PAYING AGENT AND REGISTRAR, AND ESCROW AGENT

Our securities held as collateral under the Capital One Credit Facility are held under a custody agreement by Amegy Bank National Association, whose address is 1221 McKinney Street, Houston, Texas 77010. Our securities held as collateral under the Deutsche Bank Credit Facility are held under a custody agreement by U.S. Bank National Association, whose address is One Federal Street, 3rd Floor, Boston, Massachusetts 02110. DST Systems Inc. acts as our transfer agent, plan administrator, distribution paying agent and registrar. The principal business address of DST Systems Inc. is 333 W. 11th St. Kansas City, Missouri 64105. UMB Bank, N.A. is our escrow agent. The principal business address of our escrow agent is 1010 Grand Blvd, 4th Floor, Kansas City, Missouri 64106, and our escrow agent's telephone number is 816-860-3017.

### BROKERAGE ALLOCATION AND OTHER PRACTICES

Since we intend to generally acquire and dispose of our investments in privately negotiated transactions, we expect to infrequently use brokers in the normal course of our business. Subject to policies established by our board of directors, our Adviser is primarily responsible for the execution of the publicly traded securities portion of our portfolio transactions and the allocation of brokerage commissions. Our Adviser does not execute transactions through any particular broker or dealer, but seeks to obtain the best net results for us, taking into account such factors as price (including the applicable brokerage commission or dealer spread), size of order, difficulty of execution, and operational facilities of the firm and the firm's risk and skill in positioning blocks of securities. While our Adviser generally seeks reasonably competitive trade execution costs, it will not necessarily pay the lowest spread or commission available. Subject to applicable legal requirements, our Adviser may select a broker based partly upon brokerage or research services provided to it and us and any other clients. In return for such services, we may pay a higher commission than other brokers would charge if our Adviser determines in good faith that such commission is reasonable in relation to the services provided.

### LEGAL MATTERS

Certain legal matters regarding the shares of common stock offered hereby have been passed upon for us byVenable LLP, Baltimore, Maryland .

### INDEPENDENT REGISTERED PUBLIC ACCOUNTING FIRM

The audited consolidated financial statements, financial highlights, Schedule 12-14 and senior securities table included in this prospectus and elsewhere in the registration statement, have been so included in reliance upon the reports of Grant Thornton LLP, independent registered public accountants, as stated in their reports appearing herein. Grant Thornton LLP's principal business address is 175 W. Jackson Blvd., 20th Floor, Chicago, Illinois, 60604.

### AVAILABLE INFORMATION

We have filed with the SEC a registration statement on Form N-2, together with all amendments and related exhibits, under the Securities Act, with respect to our shares of common stock offered by this prospectus. The registration statement contains additional information about us and our shares of common stock being offered by this prospectus.

We are required to file with or submit to the SEC annual, quarterly and current reports, proxy statements and other information meeting the informational requirements of the Exchange Act. You may inspect and copy these reports, proxy statements and other information,

as well as the registration statement and related exhibits and schedules, at the Public Reference Room of the SEC at 100 F Street, N.E., Washington, D.C. 20549. You may obtain information on the operation of the Public Reference Room by calling the SEC at 1-800-SEC-0330. The SEC maintains an Internet site that contains reports, proxy and information statements and other information filed electronically by us with the SEC, which are available on the SEC's website at http://www.sec.gov. Copies of these reports, proxy and information statements and other information may be obtained, after paying a duplicating fee, by electronic request at the following e-mail address: publicinfo@sec.gov, or by writing the SEC's Public Reference Section, 100 F Street, N.E., Washington, D.C. 20549.

### PRIVACY NOTICE

We are committed to protecting your privacy. This privacy notice explains the privacy policies of HMS Income Fund, Inc. and its affiliated companies. This notice supersedes any other privacy notice you may have received from HMS Income Fund, Inc.

We will safeguard, according to strict standards of security and confidentiality, all information we receive about you. The only information we collect from you is your name, address, number of shares you hold and your social security number. This information is used only so that we can send you annual reports and other information about us, and send you proxy statements or other information required by law.

We do not share this information with any non-affiliated third party except as described below.

- Authorized Employees of our Adviser. It is our policy that only authorized employees of our Adviser who need to know your personal information will have access
  to it.
- Service Providers. We may disclose your personal information to companies that provide services on our behalf, such as record keeping, processing your trades, and mailing you information. These companies are required to protect your information and use it solely for the purpose for which they received it.
- Courts and Government Officials. If required by law, we may disclose your personal information in accordance with a court order or at the request of government regulators. Only that information required by law, subpoena, or court order will be disclosed.

If you decide to no longer do business with us, we will continue to follow this privacy policy with respect to the information we have in our possession about you and your account.

### HMS INCOME FUND, INC. INDEX TO FINANCIAL STATEMENTS

Unaudited Condensed Consolidated Financial Statements for the periods ended March 31, 2015 and 2014	
Condensed Consolidated Balance Sheets as of March 31, 2015 (Unaudited) and December 31, 2014	<u>F-2</u>
Unaudited Condensed Consolidated Statements of Operations for the three months ended March 31, 2015 and 2014	<u>F-3</u>
Unaudited Condensed Consolidated Statements of Changes in Net Assets for the three months ended March 31, 2015 and 2014	<u>F-4</u>
Unaudited Condensed Consolidated Statements of Cash Flows for the three months ended March 31, 2015 and 2014	<u>F-5</u>
Consolidated Schedules of Investments as of March 31, 2015 (Unaudited) and December 31, 2014	<u>F-6</u>
Notes to the Unaudited Condensed Consolidated Financial Statements	<u>F-17</u>
Audited Consolidated Financial Statements for the years ended December 31, 2014, 2013 and 2012	
Report of Independent Registered Public Accounting Firm	<u>F-34</u>
Consolidated Balance Sheets as of December 31, 2014 and 2013	<u>F-35</u>
Consolidated Statements of Operations for the years ended December 31, 2014, 2013, and 2012	<u>F-36</u>
Consolidated Statements of Changes in Net Assets for the years ended December 31, 2014, 2013, and 2012	<u>F-37</u>
Consolidated Statements of Cash Flows for the years ended December 31, 2014, 2013, and 2012	F-38
Consolidated Schedules of Investments as of December 31, 2014 and 2013	<u>F-39</u>
Notes to the Consolidated Financial Statements	<u>F-47</u>

## HMS Income Fund, Inc. Condensed Consolidated Balance Sheets (in thousands, except share and per share amounts)

	М	March 31, 2015		December 31, 2014		
	(	(Unaudited)				
ASSETS						
Portfolio investments at fair value:						
Non-Control/Non-Affiliate investments (amortized cost: \$646,600 and \$465,663 as of March 31, 2015 and December 31, 2014, respectively)	\$	635,767	\$	451,917		
Affiliate investments (amortized cost: \$8,639 and \$7,420 as of March 31, 2015 and December 31, 2014, respectively)		9,572		7,424		
Control investments (amortized cost: \$14,527 and \$14,521 as of March 31, 2015 and December 31, 2014, respectively)		14,527		14,521		
Total portfolio investments (amortized cost: \$669,766 and \$487,604 as of March 31, 2015 and December 31, 2014, respectively)		659,866		473,862		
Cash and cash equivalents		23,909		19,868		
Interest receivable		6,006		4,328		
Receivable for securities sold		1,000		3,014		
Prepaid and other assets		1,703		338		
Deferred offering costs (net of accumulated amortization of \$5,904 and \$4,428 as of March 31, 2015 and December 31, 2014, respectively)		1,467		2,388		
Deferred financing costs (net of accumulated amortization of \$793 and \$582 as of March 31, 2015 and December 31, 2014, respectively)		2,967		2,426		
Total assets	\$	696,918	\$	506,224		
LIABILITIES						
Accounts payable and other liabilities	\$	306	\$	246		
Payable for unsettled trades		4,450		6,249		
Stockholder distributions payable		2,353		1,760		
Due to affiliates		4,470		4,530		
Payable for securities purchased		68,859		50,512		
Notes payable		264,000		182,864		
Total liabilities		344,438		246,161		
Commitments and Contingencies (Note 11)						
NET ASSETS						
Common stock, \$.001 par value; 150,000,000 shares authorized, 41,153,325 and 30,967,120 issued and outstanding as of March 31, 2015 and December 31, 2014, respectively		41		31		
Additional paid in capital		362,254		273,774		
Accumulated net investment income, net of stockholder distributions		87		_		
Net unrealized appreciation (depreciation)		(9,902)		(13,742)		
Total net assets		352,480		260,063		
Total liabilities and net assets	\$	696,918	\$	506,224		
Not agest value you show	\$	8.57	\$	8.40		
Net asset value per share	Φ	6.37	φ	6.40		

See notes to the condensed consolidated financial statements.

### HMS Income Fund, Inc. Condensed Consolidated Statements of Operations (in thousands, except share and per share amounts) (Unaudited)

	<b>Three Months Ended</b>					
	1	March 31, 2015		March 31, 2014		
INVESTMENT INCOME:						
Interest, fee and dividend income:						
Non-Control/Non-Affiliate investments	\$	11,358	\$	1,661		
Affiliate investments		199		_		
Control investments		236		_		
Total interest, fee and dividend income		11,793		1,661		
EXPENSES:						
Interest expense		1,975		200		
Base management and incentive fees		3,365		606		
Administrative services expenses		437		329		
Professional fees		203		210		
Insurance		49		46		
Other general and administrative		232		78		
Expenses before fee and expense waivers		6,261		1,469		
Waiver of management and incentive fees		(358)		(303)		
Waiver of administrative services expenses		(437)		(329)		
Total expenses, net of fee and expense waivers		5,466		837		
NET INVESTMENT INCOME		6,327		824		
NET REALIZED GAIN FROM INVESTMENTS						
Non-Control/Non-Affiliate investments		20		69		
Affiliate investments						
Control investments		_		_		
Total realized gain from investments		20		69		
NET REALIZED INCOME		6,347		893		
NET UNREALIZED APPRECIATION (DEPRECIATION)						
Non-Control/Non-Affiliate investments		2,912		228		
Affiliate investments		928		228		
Control investments		928		_		
		3,840		228		
Total net unrealized appreciation (depreciation)		3,840		228		
NET INCREASE IN NET ASSETS RESULTING FROM OPERATIONS	\$	10,187	\$	1,121		
NET INVESTMENT INCOME PER SHARE - BASIC AND DILUTED	\$	0.17	\$	0.11		
NET REALIZED INCOME PER SHARE	\$	0.18	\$	0.12		
NET INCREASE IN NET ASSETS RESULTING FROM OPERATIONS PER SHARE – BASIC			_			
AND DILUTED	\$	0.28	\$	0.15		
DISTRIBUTIONS DECLARED PER SHARE	\$	0.17	\$	0.17		
WEIGHTED AVERAGE SHARES OUTSTANDING - BASIC AND DILUTED		36,265,941		7,388,639		

 $See\ notes\ to\ the\ condensed\ consolidated\ financial\ statements.$ 

# HMS Income Fund, Inc. Condensed Consolidated Statements of Change in Net Assets For the Three Months Ended March 31, 2015 and March 31, 2014 (in thousands, except number of shares) (Unaudited)

	Common	1 Stoc	k								
	Number of Shares	Par	Value	A	Additional Paid-In Capital	Accumulated Net nvestment Income, Net of Stockholder Distributions	accumulated Net Alized Gain, Net of Stockholder Distributions	 ributions from ner Sources (1)	A	et Unrealized Appreciation Depreciation)	Total Net Assets
Balance at December 31, 2014	30,967,120	\$	31	\$	273,774	\$ _	\$ _	\$ _	\$	(13,742)	\$ 260,063
Issuance of common stock	10,220,047		10		98,902	_	_	_		_	98,912
Redemption of common stock	(33,842)		_		(289)	_	_	_		_	(289)
Selling commissions and dealer manager fees	_		_		(8,657)	_	_	_		_	(8,657)
Offering costs	_		_		(1,476)	_	_	_		_	(1,476)
Stockholder distributions declared	_		_		_	(6,240)	(20)	_		_	(6,260)
Net increase in net assets resulting from operations	_		_		_	6,327	20	_		3,840	10,187
Balance at March 31, 2015	41,153,325	\$	41	\$	362,254	\$ 87	\$ 	\$ _	\$	(9,902)	\$ 352,480

	Commo	on Stoc	:k								
	Number of Shares	Pai	·Value	dditional Paid-In Capital	I	Accumulated Net nvestment Income, Net of Stockholder Distributions	accumulated Net alized Gain, Net of Stockholder Distributions	Distributions from Other Sources (1)	Net Unrealized Appreciation	7	Total Net Assets
Balance at December 31, 2013	5,396,967	\$	5	\$ 47,600	\$	_	\$ _	\$ _	\$ 472	\$	48,077
Issuance of common stock	3,977,411		4	39,318		_	_	_	_		39,322
Redemption of common stock	(395)		_	(15)		_	_	_	_		(15)
Selling commissions and dealer manager fees	_		_	(3,559)		_	_	_	_		(3,559)
Offering costs	_		_	(590)		_	_	_	_		(590)
Stockholder distributions declared	_		_	_		(824)	(69)	(383)	_		(1,276)
Net increase in net assets resulting from operations	_		_	_		824	69	_	228		1,121
Balance at March 31, 2014	9,373,983	\$	9	\$ 82,754	\$	_	\$ 	\$ (383)	\$ 700	\$	83,080

See notes to the condensed consolidated financial statements.

<sup>(1)</sup> Please see discussion of Other Sources of Distributions in Note 6-Stockholder Distributions.

# HMS Income Fund, Inc. Condensed Consolidated Statements of Cash Flows (in thousands) (Unaudited)

	Months Ended arch 31, 2015	Three Months En March 31, 201	
CASH FLOWS FROM OPERATING ACTIVITIES			
Net increase in net assets resulting from operations	\$ 10,187	\$	1,121
Adjustments to reconcile net increase in net assets resulting from operations to net cash used in operating activities:			
Principal repayments received and proceeds from sales of investments in portfolio companies	24,588		12,942
Investments in portfolio companies	(187,231)	(4	49,359)
Net unrealized depreciation (appreciation) of portfolio investments	(3,840)		(228)
Net realized (gain) on sale of portfolio investments	(20)		(69)
Amortization of deferred financing costs	211		41
Accretion of unearned income	(489)		(215)
Net payment-in-kind interest accrual	(194)		_
Changes in other assets and liabilities:			
Interest receivable	(1,678)		(440)
Prepaid and other assets	178		23
Due to affiliates	2,355		917
Accounts payable and other liabilities	60		19
Payable for unsettled trades	 (1,799)		(203)
Net cash used in operating activities	 (157,672)	(:	35,451)
CASH FLOWS FROM FINANCING ACTIVITIES			
Proceeds from issuance of common stock	94,552	:	38,313
Redemption of common shares	(289)		(15)
Payment of selling commissions and dealer manager fees	(8,675)		(3,412)
Payment of offering costs	(1,476)		(591)
Payment of stockholder distributions	(2,783)		(631)
Repayments on notes payable	(36,864)	(4	40,000)
Proceeds from notes payable	118,000	:	53,500
Payment of deferred financing costs	(752)		(520)
Net cash provided by financing activities	 161,713		46,644
Net increase in cash and cash equivalents	4,041		11,193
CASH AND CASH EQUIVALENTS AT THE BEGINNING OF THE PERIOD	 19,868		6,356
CASH AND CASH EQUIVALENTS AT THE END OF THE PERIOD	\$ 23,909	\$	17,549

See notes to the condensed consolidated financial statements.

# HMS Income Fund, Inc. Condensed Consolidated Schedule of Investments As of March 31, 2015 (dollars in thousands) (Unaudited)

Portfolio Company (1) (3)	<b>Business Description</b>	Type of Investment (2) (3)		Principal (7)		Cost (7)	Fa	ir Value
Control Investments (6)								
GRT Rubber Technologies, LLC (8) (10) (13)	Engineered Rubber Product Manufacturer	LIBOR Plus 9.00% (Floor 1.00%), Current Coupon 10.00%, Secured Debt (Maturity - December 19, 2019)	s	8,250	\$	8,092	\$	8,092
		Member Units (2,896 shares)				6,435		6,435
					_	14,527		14,527
Subtotal Control Investments (6) (2% of total investments at fair value)					\$	14,527	\$	14,527
Affiliate Investments (4)								
AFG Capital Group, LLC (10) (13)	Provider of Rent-to-Own Financing Solutions and Services	11.00% Secured Debt (Maturity Date -November 7, 2019)	\$	2,940	\$	2,810	\$	2,810
		Member Units (46 shares)				300		300
		Warrants (10 equivalent shares)				65		65
						3,175		3,175
Mystic Logistics, Inc. (10) (13)	Logistics and Distribution Services Provider for Large Volume Mailers	12.00% Secured Debt (Maturity Date -August 15, 2019)		2,500		2,427		2,500
		Member Units (1,468 shares)				680		1,540
						3,107		4,040
SoftTouch Medical Holdings LLC (8) (10) (13)	Home Provider of Pediatric Durable Medical Equipment	LIBOR Plus 9.00% (Floor 1.00%), Current Coupon 10.00%, Secured Debt (Maturity Date - October 30, 2019)		1,500		1,472		1,472
		Member Units (798 shares)				885		885
						2,357		2,357
Subtotal Affiliate Investments (4) (2% of total investments at fair value)					\$	8,639	s	9,572
Non-Control/Non-Affiliate Investments (5)								
Ability Network Inc. (8)	Health Care Information Technology	LIBOR Plus 5.00% (Floor 1.00%), Current Coupon 6.00%, Secured Debt (Maturity - May 14, 2021)	\$	4,963	\$	4,913	\$	4,978
Allflex Holdings III Inc. (8) (12)	Manufacturer of Livestock Identification Products	LIBOR Plus 7.00% (Floor 1.00%), Current Coupon 8.00%, Secured Debt (Maturity - July 19, 2021) (14)		12,422		12,514		12,468
AmeriTech College Operations, LLC (10) (13)	For-Profit Nursing and Healthcare College	10.00% Secured Debt, (Maturity - January 31, 2020)		610		609		609
AMF Bowling Centers, Inc. (8) (12)	Bowling Alley Operator	LIBOR Plus 6.25% (Floor 1.00%), Current Coupon 7.25%, Secured Debt (Maturity - September 18, 2021)		10,945		10,851		10,899
Aptean, Inc. (8)	Enterprise Application Software Provider	LIBOR Plus 4.25% (Floor 1.00%), Current Coupon 5.25%, Secured Debt (Maturity - February 26, 2020)		4,449		4,448		4,371
Arcus Hunting, LLC (8) (11)	Deer Lures, Attractants and Scent Elimination Products	LIBOR Plus 7.00% (Floor 1.00%), Current Coupon 8.00%, Secured Debt (Maturity - November 13, 2019)						
Artel, LLC (8)	Land-Based and Commercial Satellite	LIBOR Plus 6.00% (Floor 1.25%), Current Coupon		4,547		4,425		4,425
	Provider	7.25%, Secured Debt (Maturity - November 27, 2017)		4,438		4,315		4,260
Berry Aviation, Inc. (11)	Charter Airline Services	12.00% Current / 1.75% PIK Secured Debt (Maturity Date - January 30, 2020) (14) Common Stock (138 shares)		1,500		1,475		1,475
		Common Grock (150 Shares)				100		100
Bioventus, LLC (8) (11)	Production of Orthopedic Healing	LIBOR Plus 10.00% (Floor 1.00%), Current Coupon				1,575		1,575
	Products	11.00%, Secured Debt (Maturity - April, 10, 2020) (14)		7,000		6,872		7,000
Blackbrush Oil and Gas LP (8)	Oil & Gas Exploration	LIBOR Plus 6.50% (Floor 1.00%), Current Coupon 7.50%, Secured Debt (Maturity - July 30, 2021) (14)		12,085		11,614		9,819
Blackhawk Specialty Tools LLC (8)	Oilfield Equipment & Services	LIBOR Plus 5.25% (Floor 1.25%), Current Coupon 6.50%, Secured Debt (Maturity - August 1, 2019)		1,405		1,405		1,366
Blue Bird Body Company (8)	School Bus Manufacturer	LIBOR Plus 5.50% (Floor 1.00%), Current Coupon 6.50%, Secured Debt (Maturity - June 26, 2020)		5,925		5,846		5,932
	F-6							

Portfolio Company (1) (3)	<b>Business Description</b>	Type of Investment (2) (3)	Principal (7)	Cost (7)	Fair Value
Bluestem Brands, Inc. (8)	Multi-Channel Retailer of General Merchandise	LIBOR Plus 7.50% (Floor 1.00%), Current Coupon 8.50%, Secured Debt (Maturity - November 6, 2020)	7,500	7,216	7,523
Brasa Holdings, Inc. (8)	Upscale Full Service Restaurants	LIBOR Plus 9.50% (Floor 1.5%), Current Coupon 11.00%, Secured Debt (Maturity - January 20, 2020) (14)	10,000	10,099	10,025
Brightwood Capital Fund III, LP (9) (15)	Investment Partnership	LP Interests (Brightwood Capital Fund III, LP) (Fully diluted .57%) (16)	1,500	1,575	1,575
Brundage-Bone Concrete Pumping, Inc.	Construction Services Provider	10.38% Secured Bond (Maturity - September 1, 2021) (14)	4,000	4,046	4,140
CAI Software, LLC (10) (13)	Provider of Specialized Enterprise Resource Planning Software	12.00% Secured Debt (Maturity Date - October10, 2019)	1,350	1,313	1,313
		Member Units (16,339 shares)	_	163	163
				1,476	1,476
CJ Holding Company (8) (12)	Oil and Gas Equipment and Services	LIBOR Plus 5.50% (Floor 1.00%), Current Coupon 6.50%, Secured Debt (Maturity - March 24, 2020)	6,000	5,160	5,383
California Healthcare Medical Billing, Inc. (10) (13)	Outsourced Billing & Revenue Cycle Management	9.00% Secured Debt, (Maturity - October 17, 2016)	742	737	742
Cedar Bay Generation Company LP (8)	Coal-Fired Cogeneration Plant	LIBOR Plus 5.00% (Floor 1.25%), Current Coupon 6.25%, Secured Debt (Maturity - April 23, 2020)	1,374	1,374	1,380
Cengage Learning Acquisitions, Inc. (8)	Provider of Educational Print and Digital Services	LIBOR Plus 6.00% (Floor 1.00%), Current Coupon 7.00%, Secured Debt (Maturity - March 31, 2020)	9,950	9,925	10,004
Charlotte Russe, Inc. (8) (12)	Fast-Fashion Retailer to Young Women	LIBOR Plus 5.50% (Floor 1.25%), Current Coupon 6.75%, Secured Debt (Maturity - May 22, 2019)	10,700	10,611	10,471
Clarius BIGS, LLC (11)	Prints & Advertising Film Financing	15.00% PIK Secured Debt (Maturity - January 5, 2015) (18)	3,297	3,039	1,385
		20.00% PIK Secured Debt (Maturity - January 5, 2015) (18)	1,093	1,001	459
				4,040	1,844
Compuware Corporation (8) (12)	Provider of Software and Supporting Services	LIBOR Plus 5.25% (Floor 1.00%), Current Coupon 6.25%, Secured Debt (Maturity - December 15, 2019)	14,813	14,393	14,498
Covenant Surgical Partners, Inc.	Ambulatory Surgical Centers	8.75% Secured Debt (Maturity - August 1, 2019)	9,500	9,500	9,548
CRGT, Inc. (8)	Provider of Custom Software Development	LIBOR Plus 6.50% (Floor 1.00%), Current Coupon 7.50%, Secured Debt (Maturity - December 18, 2020)	11,925	11,677	11,716
CST Industries, Inc. (8)	Storage Tank Manufacturer	LIBOR Plus 6.25% (Floor 1.50%), Current Coupon 7.75%, Secured Debt (Maturity - May 22, 2017)	2,280	2,270	2,258
Datacom, LLC (10) (13)	Technology and Telecommunications Provider	10.50% Secured Debt (Maturity - May 30, 2019)	1,245	1,223	1,223
		Member Units (717 units)	_	670	670
Digital River, Inc. (8)	Provider of Outsourced e-Commerce	LIBOR Plus 6.50% (Floor 1.00%), Current Coupon 7.50%, Secured Debt (Maturity - February 12, 2021)	13,000	1,893 12,810	1,893 12,903
ECP-PF Holdings Group, Inc. (8) (11)	Fitness Club Operator	LIBOR Plus 9.00% (Floor 1.00%), Current Coupon 10.00%, Secured Debt (Maturity - November 26, 2019)	1,875	1,858	1,858
East West Copolymer & Rubber, LLC (10) (13)	Manufacuterer of Synthetic Rubbers	12.00% Secured Debt (Maturity Date - October 17, 2019)	2,400	2,339	2,339
		Warrants (455,820 equivalent shares)		10	10
			_	2,349	2,349
Energy & Exploration Partners, LLC (8) (12)	Oil & Gas Exploration and Production	LIBOR plus 6.75% (Floor 1.00%), Current Coupon 7.75%, Secured Debt (Maturity - January 22, 2019)	9,950	8,458	8,273
Evergreen Skills Lux S.á r.l. (d/b/a Skillsoft) (8) (9) (12)	Technology-Based Performance Support Solutions	t LIBOR Plus 8.25% (Floor 1.00%), Current Coupon 9.25%, Secured Debt (Maturity - April 28, 2022) (14)	10,902	10,342	10,308
Flavors Holdings, Inc. (8)	Global Provider of Flavoring and Sweetening Products and Solutions	LIBOR Plus 5.75% (Floor 1.00%), Current Coupon 6.75%, Secured Debt (Maturity - April 3, 2020)	8,775	8,420	8,523
Fram Group Holdings, Inc. (8)	Manufacturer of Automotive Maintenance Products	LIBOR Plus 5.00% (Floor 1.50%), Current Coupon 6.50%, Secured Debt (Maturity - July 29, 2017)	3,370	3,360	3,368
GST Autoleather, Inc. (8)	Automotive Leather Manufacturer	LIBOR Plus 5.50% (Floor 1.00%), Current Coupon 6.50%, Secured Debt (Maturity Date - July 10, 2020)	9,950	9,860	9,851

Portfolio Company (1) (3)	<b>Business Description</b>	Type of Investment (2) (3)	Principal (7)	Cost (7)	Fair Value
Guerdon Modular Holdings, Inc. (10) (13)	Mutli-Family and Commercial Modular Construction Company	11.00% Secured Debt (Maturity - August 13, 2019)	2,800	2,748	2,754
		Common Stock (42,644 shares)		600	600
			_	3,348	3,354
Guitar Center, Inc.	Musical Instruments Retailer	6.50% Secured Bond (Maturity - April 15, 2019)	12,000	11,013	10,470
Halcon Resources Corporation (9)	Oil & Gas Exploration & Production	9.75% Unsecured Bond (Maturity - July 15, 2020) (17)	3,000	2,588	2,115
Hunter Defense Technologies, Inc. (8)	Provider of Military and Commercial Shelters and Systems	LIBOR Plus 5.50% (Floor 1.00%), Current Coupon 6.50%, Secured Debt (Maturity Date - August 5, 2019)	5,850	5,744	5,865
ICON Health and Fitness, Inc.	Producer of Fitness Products	11.88% Secured Bond (Maturity - October 15, 2016)	12,337	12,190	12,183
iEnergizer Limited (8) (9)	Provider of Business Outsourcing Solutions	LIBOR Plus 6.00% (Floor 1.25%), Current Coupon 7.25%, Secured Debt (Maturity - May 1, 2019)	5,179	5,160	4,791
Indivior Finance, LLC (8)	Specialty Pharmaceutical Company Treating Opioid Dependence	LIBOR Plus 6.00% (Floor 1.00%), Current Coupon 7.00%, Secured Debt (Maturity - December 19, 2019)	9,875	9,279	9,381
Inn of the Mountain Gods Resort and Casino	Hotel & Casino Owner & Operator	9.25% Secured Bond (Maturity - November 30, 2020)	10,749	10,528	10,024
iPayment, Inc. (8) (12)	Provider of Merchant Acquisition	LIBOR Plus 5.25% (Floor 1.50%), Current Coupon 6.75%, Secured Debt (Maturity - May 8, 2017)	9,115	8,945	8,922
iQor US Inc. (8)	Business Process Outsourcing Services Provider	LIBOR Plus 5.00% (Floor 1.00%), Current Coupon 6.00%, Secured Debt (Maturity - April 1, 2021)	5,891	5,748	5,611
IronGate Energy Services, LLC	Oil and Gas Services	11.00% Secured Bond (Maturity - July 1, 2018)	5,825	5,829	3,845
Jackson Hewitt Tax Service Inc. (8)	Tax Preparation Service Provider	LIBOR Plus 8.50% (Floor 1.50%), Current Coupon 10.00%, Secured Debt (Maturity - October 16, 2017)	7,287	7,294	7,287
Joerns Healthcare, LLC (8)	Manufacturer and Distributor of Health Care Equipment & Supplies	LIBOR Plus 5.00% (Floor 1.00%), Current Coupon 6.00%, Secured Debt (Maturity - May 9, 2020)	4,445	4,423	4,410
John Deere Landscapes, LLC (8) (11)	Distributor of Landscaping Supplies	LIBOR Plus 4.00% (Floor 1.00%), Current Coupon 5.00%, Secured Debt (Maturity - December 23, 2019)	7,940	7,602	7,602
Kadmon Pharmaceuticals, LLC (11)	Biopharmaceutical Company with a Hepatology Focus	9.75% Secured Debt (Maturity - December 17, 2016)	5,000	5,000	5,000
Kellermeyer Bergensons Services, LLC (8) (12)	Outsourced Janitorial Services to Retail/Grocery Customers	LIBOR Plus 8.50% (Floor 1.00%), Current Coupon 9.50%, Secured Debt (Maturity - April 29, 2022) (14)	11,700	11,566	11,700
Keypoint Government Solutions, Inc. (8)	Pre-Employment Screening Services	LIBOR Plus 6.50% (Floor 1.25%), Current Coupon 7.75%, Secured Debt (Maturity - November 13, 2017)	2,237	2,226	2,226
Larchmont Resources, LLC (8)	Oil & Gas Exploration & Production	LIBOR Plus 7.25% (Floor 1.00%), Current Coupon 8.25%, Secured Debt (Maturity - August 7, 2019)	11,709	10,559	10,694
LJ Host Merger Sub, Inc. (8)	Managed Services and Hosting Provider	LIBOR Plus 4.75% (Floor 1.25%), Current Coupon 6.00%, Secured Debt (Maturity - December 13, 2019)	5,349	5,332	5,296
		LIBOR Plus 8.75% (Floor 1.25%), Current Coupon 10.00%, Secured Debt (Maturity - December 11, 2020)			
		(14)	500	498	495
MAII Manage Company (9)	Sports Thomas Council Divine Chain	LIDOD Blog 4 500/ (Elean 1 250/) Compart Council		5,830	5,791
MAH Merger Corporation (8)	Sports-Themed Casual Dining Chain	LIBOR Plus 4.50% (Floor 1.25%), Current Coupon 5.75%, Secured Debt (Maturity - July 19, 2019)	1,384	1,384	1,388
MediMedia USA, Inc. (8) (12)	Provider of Healthcare Media and Marketing	LIBOR Plus 6.75% (Floor 1.25%), Current Coupon 8.00%, Secured Debt (Maturity - November 20, 2018)	9,404	9,322	9,334
Milk Specialties Company (8)	Processor of Nutrition Products	LIBOR Plus 6.25% (Floor 1.25%), Current Coupon 7.50%, Secured Debt (Maturity - November 9, 2018)	6,996	6,943	7,048
Minute Key, Inc. (10) (13)	Operator of Automated Key Duplication Kiosk	10.00% Current / 2.00% PIK Secured Debt (Maturity Date - September 19, 2019) (14)	1,206	1,194	1,194
Mood Media Corporation (8) (9) (12)	Provider of Electronic Equipment	LIBOR Plus 6.00% (Floor 1.00%), Current Coupon 7.00%, Secured Debt (Maturity - May 1, 2019)	12,409	12,385	12,331
New Media Holdings II LLC (8) (9) (12)	Local Newspaper Operator	LIBOR Plus 6.25% (Floor 1.00%), Current Coupon 7.25%, Secured Debt (Maturity - June 4, 2020)	12,469	12,309	12,391
Nice-Pak Products, Inc. (8)	Pre-Moistened Wipes Manufacturer	LIBOR Plus 6.00% (Floor 1.50%), Current Coupon 7.50%, Secured Debt (Maturity - June 18, 2015)	7,307	7,292	7,197

Portfolio Company (1) (3)	<b>Business Description</b>	Type of Investment (2) (3)	Principal (7)	Cost (7)	Fair Value
North American Lifting Holdings, Inc. (8)	Crane Service Provider	LIBOR Plus 4.50% (Floor 1.00%), Current Coupon 5.50%, Secured Debt (Maturity - November 27, 2020)	997	916	968
North Atlantic Trading Company, Inc. (8) (12)	Marketer/Distributor of Tobacco	LIBOR Plus 6.50% (Floor 1.25%), Current Coupon 7.75%, Secured Debt (Maturity -January 13, 2020)	12,423	12,411	12,291
Novitex Acquisition, LLC (8)	Provider of Document Management Services	LIBOR Plus 6.25% (Floor 1.25%), Current Coupon 7.5%, Secured Debt (Maturity - July 7, 2020)	8,955	8,807	8,530
Panolam Industries International, Inc. (8)	Decorative Laminate Manufacturer	LIBOR Plus 6.50% (Floor 1.25%), Current Coupon 7.75%, Secured Debt (Maturity - August 23, 2017)	7,733	7,693	7,695
Paris Presents, Inc. (8)	Branded Cosmetic and Bath Accessories	s Prime Plus 7.25% (Floor 3.25%), Current Coupon 10.50%, Secured Debt (Maturity - December 31, 2021) (14)	7,500	7,352	7,500
Parq Holdings, LP (8) (9)	Hotel and Casino Operator	LIBOR Plus 7.50% (Floor 1.00%), Current Coupon 8.50%, Secured Debt (Maturity - December 17, 2020)	6,226	6,084	6,289
Permian Holdings, Inc.	Storage Tank Manufacturer	10.50% Secured Bond (Maturity - January 15, 2018)	6,885	5,573	3,787
Pernix Therapeutical Holdings, Inc. (9) (11)	Pharmaceutical Royalty - Anti-Migraine	e 12.00% Secured Bond (Maturity - August 1, 2020)	3,500	3,500	3,500
Peroxychem, LLC. (8)	Chemical Manufacturer	LIBOR Plus 6.50% (Floor 1.00%), Current Coupon 7.5%, Secured Debt (Maturity - February 28, 2020)	9,916	9,888	9,953
Pike Corporation (8)	Construction and Maintenance Services for Electric Transmission and Distribution Infrastructure	LIBOR Plus 8.50% (Floor 1.00%), Current Coupon 9.50%, Secured Debt (Maturity - June 22, 2022) (14)	10,000	9,754	9,950
Polyconcept Financial B.V. (8)	Promotional Products to Corporations and Consumers	LIBOR Plus 4.75% (Floor 1.25%), Current Coupon 6.00%, Secured Debt (Maturity - June 28, 2019)	5,890	5,880	5,875
Premier Dental Services, Inc. (8)	Dental Care Services	LIBOR Plus 5.00% (Floor 1.00%), Current Coupon 6.00%, Secured Debt (Maturity - November 1, 2018)	4,950	4,973	4,554
Prowler Acquisition Corporation (8)	Specialty Distributor to the Energy Sector	LIBOR Plus 4.50% (Floor 1.00%), Current Coupon 5.50%, Secured Debt (Maturity - January 28, 2020)	2,316	2,329	1,876
Ravago Holdings America, Inc. (8)	Polymers Distributor	LIBOR Plus 4.50% (Floor 1.00%), Current Coupon 5.50%, Secured Debt (Maturity - December 20, 2020)	5,940	5,978	5,970
RCHP, Inc. (8)	Region Non-Urban Hospital Owner/Operator	LIBOR Plus 9.50% (Floor 1.00%), Current Coupon 10.50%, Secured Debt (Maturity - October 23, 2019) (14)	6,500	6,455	6,589
Recorded Books, Inc. (8)	Audiobook and Digital Content Publisher	LIBOR Plus 4.25% (Floor 1.00%), Current Coupon 5.25%, Secured Debt (Maturity - January 31, 2020)	4,275	4,259	4,232
Relativity Media, LLC (11)	Full-scale Film and Television Production and Distribution	10.00% Secured Debt (Maturity - May 30, 2015)	3,693	3,693	3,703
		15.00% PIK Secured Debt (Maturity - May 30, 2015) (14)	5,083	5,083	5,109
				8,776	8,812
Renaissance Learning, Inc. (8) (12)	Technology-based K-12 Learning Solutions	LIBOR Plus 7.00% (Floor 1.00%), Current Coupon 8.00%, Secured Debt (Maturity - April 11, 2022) (14)	12,950	12,455	12,626
RGL Reservoir Operations, Inc. (8) (9)	Oil & Gas Equipment & Services	LIBOR Plus 5.00% (Floor 1.00%), Current Coupon 6.00%, Secured Debt (Maturity - August 13, 2021)	3,980	3,869	3,017
RLJ Entertainment, Inc. (8) (11)	Movie and TV Programming Licensee and Distributor	LIBOR Plus 8.75% (Floor .25%), Current Coupon 9.00%, Secured Debt (Maturity - September 11, 2019)	9,825	9,563	9,563
Sage Automotive Interiors, Inc (8)	Automotive Textiles Manufacturer	LIBOR Plus 8.00% (Floor 1.00%), Current Coupon 9.00%, Secured Debt (Maturity - October 8, 2021) (14)	5,000	4,952	5,000
SCE Partners, LLC (8) (11)	Hotel & Casino Operator	LIBOR Plus 7.25% (Floor 1.00%), Current Coupon 8.25%, Secured Debt (Maturity - August 14, 2019)	995	987	1,000
Sorenson Communications, Inc.	Manufacturer of Communication Products for Hearing Impaired	9.00% Secured Bond (Maturity - October 31, 2020) (14)	9,710	9,244	9,030
Sotera Defense Solutions, Inc. (8)	Defense Industry Intelligence Services	LIBOR Plus 7.50% (Floor 1.50%), Current Coupon 9.00%, Secured Debt (Maturity - April 21, 2017)	3,735	3,560	3,324
Stardust Finance Holdings, Inc. (8)	Manufacturer of Diversified Building Products	LIBOR Plus 5.50% (Floor 1.00%), Current Coupon 6.50%, Secured Debt (Maturity - March 13, 2022)	2,500	2,438	2,500
		LIBOR Plus 9.50% (Floor 1.00%), Current Coupon 10.50%, Secured Debt (Maturity - March 13, 2023) (14)	5,000	4,751	4,769
			_		

Portfolio Company (1) (3)	<b>Business Description</b>	Type of Investment (2) (3)	Principal (7)	Cost (7)	Fair Value
				7,189	7,269
Symphony Teleca Services, Inc. (8)	Outsourced Product Development	LIBOR Plus 4.75% (Floor 1.00%), Current Coupon 5.75%, Secured Debt (Maturity - August 7, 2019)	5,925	5,873	5,895
Synagro Infrastructure Company, Inc. (8)	Waste Management Services	LIBOR Plus 5.25% (Floor 1.00%), Current Coupon 6.25%, Secured Debt (Maturity - August 22, 2020)	2,704	2,693	2,623
Teleguam Holdings, LLC (8)	Cable and Telecom Services Provider	LIBOR Plus 7.50% (Floor 1.25%), Current Coupon 8.75%, Secured Debt (Maturity - June 10, 2019) (14)	3,000	3,020	3,000
Templar Energy, LLC (8)	Oil & Gas Exploration & Production	LIBOR Plus 7.50% (Floor 1.00%), Current Coupon 8.50%, Secured Debt (Maturity - November 25, 2020) (14)	3,000	2,980	2,054
Tervita Corporation (8) (9)	Oil and Gas Environmental Services	LIBOR Plus 5.00% (Floor 1.25%), Current Coupon 6.25%, Secured Debt (Maturity - May 15, 2018)	1,028	1,034	947
The Topps Company, Inc. (8)	Trading Cards & Confectionary	LIBOR Plus 6.00% (Floor 1.25%), Current Coupon 7.25%, Secured Debt (Maturity - October 2, 2018)	988	980	976
Therakos, Inc. (8)	Immune System Disease Treatment	LIBOR Plus 5.75% (Floor 1.25%), Current Coupon 7.00%, Secured Debt (Maturity - December 27, 2017)	1,450	1,431	1,443
TOMS Shoes, LLC (8)	Global Designer, Distributor, and Retailer of Casual Footwear	LIBOR Plus 5.50% (Floor 1.00%), Current Coupon 6.50%, Secured Debt (Maturity - October 30, 2020)	5,000	4,532	4,644
Travel Leaders Group, LLC (8)	Travel Agency Network Provider	LIBOR Plus 6.00% (Floor 1.00%), Current Coupon 7.00%, Secured Debt (Maturity - December 5, 2018)	8,320	8,291	8,340
USJ-IMECO Holding Company, LLC (8)	Marine Interior Design and Installation	LIBOR Plus 6.00% (Floor 1.00%), Current Coupon 7.00%, Secured Debt (Maturity - April 16, 2020)	7,927	7,906	7,907
Vantage Oncology, LLC	Outpatient Radiation Oncology Treatment Centers	9.50% Secured Bond (Maturity - June 15, 2017)	12,507	12,092	12,069
Vision Solutions, Inc. (8)	Provider of Information Availability Software	LIBOR Plus 4.50% (Floor 1.50%), Current Coupon 6.00%, Secured Debt (Maturity - July 23, 2016)	1,358	1,361	1,355
		LIBOR Plus 8.00% (Floor 1.50%), Current Coupon 9.50%, Secured Debt (Maturity - July 23, 2017) (14)	875	870	871
			-	2,231	2,226
Volusion, LLC (10) (13)	Provider of Online Software-as-a- Service eCommerce Solutions	10.50% Secured Debt (Maturity Date - January 24, 2020)	7,500	6,784	6,784
		Member Units (2,090,001 shares)		6,000	6,000
		Warrants (407,408 equivalent shares)	<u>-</u>	600	600
				13,384	13,384
Worley Claims Services, LLC (8) (11)	Insurance Adjustment Management and Services Provider	LIBOR Plus 8.00% (Floor 1.00%), Current Coupon 9.00%, Secured Debt (Maturity - October 31, 2020)	6,484	6,423	6,516
YP Holdings LLC (8)	Online and Offline Advertising Operator	LIBOR Plus 6.75% (Floor 1.25%), Current Coupon 8.00%, Secured Debt (Maturity - June 4, 2018)	2,735	2,746	2,778
Subtotal Non-Control/Non-Affiliate Investments (5) (96% of total	portfolio investments at fair value)		<u>:</u>	\$ 646,600	\$ 635,767
Total Investments			<u>:</u>	\$ 669,766	\$ 659,866

- (1) All investments are Middle Market portfolio investments, unless otherwise noted. All of the Company's assets are encumbered as security for the Company's credit agreements. See Note & orrowings.
- (2) Debt investments are income producing, unless otherwise noted. Equity and warrants are non-income producing, unless otherwise noted.
- (3) See Note 3 Fair Value Hierarchy for Investments for summary geographic location of portfolio companies.
- (4) Affiliate investments are defined by the 1940 Act as investments in which between 5% and 25% of the voting securities are owned, or an investment in an investment company's investment adviser, and the investments are not classified as Control investments.
- (5) Non-Control/Non-Affiliate investments are defined by the Investment Company Act of 1940, as amended (the "1940 Act") as investments that are neither Control investments nor Affiliate investments.
- (6) Control investments are defined by the 1940 Act as investments in which more than 25% of the voting securities are owned or where the ability to nominate greater than 50% of the board representation is maintained.
- (7) Principal is net of repayments. Cost represents amortized cost which is net of repayments and adjusted for the amortization of premiums and/or accretion of discounts, as applicable.
- (8) Index based floating interest rate is subject to contractual minimum interest rates.
- (9) The investment is not a qualifying asset under the 1940 Act. A business development company ("BDC") may not acquire any asset other than qualifying assets unless, at the time the acquisition is made, qualifying assets represent at least 70% of the BDC's total assets. As of March 31, 2015, approximately 8.7% of the Company's investments were considered non-qualifying.
- (10) Investment is classified as a lower middle market investment.
- (11) Investment is classified as a Private Loan portfolio investment.

- (12) Investment or portion of investment is under contract to purchase and met trade date accounting criteria as of March 31, 2015. Settlement occurred or is scheduled to occur after March 31, 2015. See Note 2 for summary of Security Transactions.
- (13) Investment serviced by Main Street Partners pursuant to the Servicing Agreement. See Note 2 for summary of Investment Classification.
- (14) Second lien secured debt investment.
- (15) Investment is classified as an Other Portfolio investment.
- (16) Income producing through dividends or distributions.
- (17) Unsecured debt investment.
- (18) Investment is on non-accrual status as of March 31, 2015.

See notes to the condensed consolidated financial statements.

### HMS Income Fund, Inc. Condensed Consolidated Schedule of Investments As of December 31, 2014 (dollars in thousands)

Portfolio Company (1) (3)	<b>Business Description</b>	Type of Investment (2) (3)	Principal (7)	С	ost (7)	Fair V	Value
Control Investments (6)							
GRT Rubber Technologies, LLC (8) (10) (13)	Engineered Rubber Product Manufacturer	LIBOR Plus 9.00% (Floor 1.00%), Current Coupon 10.00%, Secured Debt (Maturity - December 19, 2019)  Member Units (2,896 shares)	\$ 8,250	\$	8,086 6,435		8,086 6,435
					14,521	14	4,521
Subtotal Control Investments (6) (3% of total investments at fair value)				s	14,521	\$ 14	4,521
Affiliate Investments (4)							
AFG Capital Group, LLC (10) (13)	Provider of Rent-to-Own Financing Solutions and Services	11.00% Secured Debt (Maturity Date -November 7, 2019)	\$ 1,700	\$	1,596	\$	1,596
		Member Units (46 shares)			300		300
		Warrants (10 equivalent shares)			65		65
					1,961	1	1,961
Mystic Logistics, Inc. (10) (13)	Logistics and Distribution Services Provider for Large Volume Mailers	12.00% Secured Debt (Maturity Date -August 15, 2019)	2,500	)	2,423	:	2,427
		Common Stock (1,468 shares)			680		680
					3,103	3	3,107
SoftTouch Medical Holdings LLC (8) (10) (13)	Home Provider of Pediatric Durable Medical Equipment	LIBOR Plus 9.00% (Floor 1.00%), Current Coupon 10.00%, Secured Debt (Maturity Date - October 30, 2019)	1,500	)	1,471	:	1,471
		Member Units (798 shares)			885		885
					2,356		2,356
Subtotal Affiliate Investments (4) (2% of total investments at fair value)				s	7,420	s :	7,424
Non-Control/Non-Affiliate Investments (5)							
Ability Network Inc. (8)	Health Care Information Technology	LIBOR Plus 5.00% (Floor 1.00%), Current Coupon 6.00%, Secured Debt (Maturity - May 14, 2021)	\$ 4,975	\$	4,923	\$ 4	4,888
Accuvant Finance LLC (8)	Cyber Security Value Added Reseller	Prime Plus 3.75% (Floor 3.25%), Current Coupon 7%, Secured Debt (Maturity - October 22, 2020)	2,861		2,834	:	2,853
Allflex Holdings III Inc. (8)	Manufacturer of Livestock Identification Products	LIBOR Plus 7.00% (Floor 1.00%), Current Coupon 8.00%, Secured Debt (Maturity - July 19, 2021) (14)	8,422		8,529	ş	8,264
AmeriTech College Operations, LLC (10) (13)	For-Profit Nursing and Healthcare College	10.00% Secured Debt, (Maturity - January 31, 2020)	871		870		870
AMF Bowling Centers, Inc. (8)	Bowling Alley Operator	LIBOR Plus 6.25% (Floor 1.00%), Current Coupon 7.25%, Secured Debt (Maturity - September 18, 2021)	7,980		7,915	,	7,860
Aptean, Inc. (8)	Enterprise Application Software Provider	LIBOR Plus 4.25% (Floor 1.00%), Current Coupon 5.25%, Secured Debt (Maturity - February 26, 2020)	4,460	)	4,460	4	4,334
Artel, LLC (8)	Land-Based and Commercial Satellite Provider	LIBOR Plus 6.00% (Floor 1.25%), Current Coupon 7.25%, Secured Debt (Maturity - November 27, 2017)	919		899		910
Bioventus, LLC (8) (11)	Production of Orthopedic Healing Products	LIBOR Plus 10.00% (Floor 1.00%), Current Coupon 11.00%, Secured Debt (Maturity - April, 10, 2020) (14)	7,000	)	6,866	(	6,983
Blackbrush Oil and Gas LP (8) (12)	Oil & Gas Exploration	LIBOR Plus 6.50% (Floor 1.00%), Current Coupon 7.50%, Secured Debt (Maturity - July 30, 2021) (14)	10,085		9,966	1	8,370
Blackhawk Specialty Tools LLC (8)	Oilfield Equipment & Services	LIBOR Plus 5.25% (Floor 1.25%), Current Coupon 6.50%, Secured Debt (Maturity - August 1, 2019)	1,424		1,424		1,403
Blue Bird Body Company (8)	School Bus Manufacturer	LIBOR Plus 5.50% (Floor 1.00%), Current Coupon 6.50%, Secured Debt (Maturity - June 26, 2020)	6,000	)	5,917		5,970
Bluestem Brands, Inc. (8)	Multi-Channel Retailer of General Merchandise	LIBOR Plus 7.50% (Floor 1.00%), Current Coupon 8.50%, Secured Debt (Maturity - November 6, 2020)	7,500	)	7,206		7,237
Brasa Holdings, Inc. (8) (12)	Upscale Full Service Restaurants	LIBOR Plus 9.50% (Floor 1.5%), Current Coupon 11.00%, Secured Debt (Maturity - January 20, 2020) (14)	10,000		10,100	Ģ	9,900

Portfolio Company (1) (3)	Business Description	Type of Investment (2) (3)	Principal (7)	Cost (7)	Fair Value
Brightwood Capital Fund III, LP (9) (15) (16)	Investment Partnership	LP Interests (Brightwood Capital Fund III, LP) (Fully diluted .57%) (16)		1,575	1,575
Brundage-Bone Concrete Pumping, Inc.	Construction Services Provider	10.38% Secured Bond (Maturity - September 1, 2021) (14)	4,000	4,047	4,090
CAI Software, LLC (10) (13)	Provider of Specialized Enterprise Resource Planning Software	12.00% Secured Debt (Maturity Date - October10, 2019)	1,350	1,311	1,311
		Member Units (16,339 shares)		163	163
			-	1,474	1,474
California Healthcare Medical Billing, Inc. (10) (13)	Outsourced Billing & Revenue Cycle Management	9.00% Secured Debt, (Maturity - October 17, 2016)	750	745	750
Cedar Bay Generation Company LP (8)	Coal-Fired Cogeneration Plant	LIBOR Plus 5.00% (Floor 1.25%), Current Coupon 6.25%, Secured Debt (Maturity - April 23, 2020)	1,446	1,446	1,435
Cengage Learning Acquisitions, Inc. (8) (12)	Provider of Educational Print and Digital Services	LIBOR Plus 6.00% (Floor 1.00%), Current Coupon 7.00%, Secured Debt (Maturity - March 31, 2020)	9,975	9,975	9,896
Charlotte Russe, Inc. (8)	Fast-Fashion Retailer to Young Women		5,472	5,472	5,345
Clarius BIGS, LLC (11)	Prints & Advertising Film Financing	15.00% PIK Secured Debt (Maturity - January 5, 2015) (18)	3,297	3,039	1,385
		20.00% PIK Secured Debt (Maturity - January 5, 2015) (18)	1,093	1,001	459
			•	4,040	1,844
Covenant Surgical Partners, Inc.	Ambulatory Surgical Centers	8.75% Secured Debt (Maturity - August 1, 2019)	5,000	5,000	5,050
CRGT, Inc. (8) (12)	Provider of Custom Software Development	LIBOR Plus 6.50% (Floor 1.00%), Current Coupon 7.50%, Secured Debt (Maturity - December 18, 2020)	10,000	9,800	9,850
CST Industries, Inc. (8)	Storage Tank Manufacturer	LIBOR Plus 6.25% (Floor 1.50%), Current Coupon 7.75%, Secured Debt (Maturity - May 22, 2017)	2,331	2,318	2,308
Datacom, LLC (10) (13)	Technology and Telecommunications Provider	10.50% Secured Debt (Maturity - May 30, 2019)	1,245	1,222	1,222
		Member Units (717 units)		670	670
			•	1,892	1,892
ECP-PF: CT Operations, Inc. (11)	Fitness Club Operator	LIBOR Plus 9.00% (Floor 1.00%), Current Coupon 10.00%, Secured Debt (Maturity - November 26, 2019)	1,875	1,857	1,857
East West Copolymer & Rubber, LLC (10) (13)	Manufacuterer of Synthetic Rubbers	12.00% Secured Debt (Maturity Date - October 17, 2019)	2,400	2,336	2,336
		Warrants (455,820 equivalent shares)		10	10
				2,346	2,346
Energy & Exploration Partners, LLC (8) (12)	Oil & Gas Exploration and Production	LIBOR plus 6.75% (Floor 1.00%), Current Coupon 7.75%, Secured Debt (Maturity - January 22, 2019)	7,975	7,033	5,722
e-Rewards, Inc. (8)	Provider of Digital Data Collection	LIBOR Plus 5.00% (Floor 1.00%), Current Coupon 6.00%, Secured Debt (Maturity - October 29, 2018)	5,869	5,855	5,810
FishNet Security, Inc. (8)	Information Technology Value-Added Reseller	LIBOR Plus 5.00% (Floor 1.25%), Current Coupon 6.25%, Secured Debt (Maturity - November 30, 2017)	2,769	2,762	2,769
Flavors Holdings, Inc. (8) (12)	Global Provider of Flavoring and Sweetening Products and Solutions	LIBOR Plus 5.75% (Floor 1.00%), Current Coupon 6.75%, Secured Debt (Maturity - April 3, 2020)	8,888	8,520	8,510
Fram Group Holdings, Inc. (8)	Manufacturer of Automotive Maintenance Products	LIBOR Plus 5.00% (Floor 1.50%), Current Coupon 6.50%, Secured Debt (Maturity - July 29, 2017)	3,481	3,470	3,465
GST Autoleather, Inc. (8)	Automotive Leather Manufacturer	LIBOR Plus 5.50% (Floor 1.00%), Current Coupon 6.50%, Secured Debt (Maturity Date - July 10, 2020)	9,975	9,882	9,825
Guerdon Modular Holdings, Inc. (10) (13)	Mutli-Family and Commercial Modular Construction Company	11.00% Secured Debt (Maturity - August 13, 2019)	2,800	2,745	2,752
		Common Stock (42,644 shares)		600	600
			•	3,345	3,352
Guitar Center, Inc.	Musical Instruments Retailer	6.50% Secured Bond (Maturity - April 15, 2019)	7,000	6,723	6,020
Halcon Resources Corporation (9)	Oil & Gas Exploration & Production	9.75% Unsecured Bond (Maturity - July 15, 2020) (17)	3,000	2,574	2,250
Hunter Defense Technologies, Inc. (8)	Provider of Military and Commercial Shelters and Systems	LIBOR Plus 5.50% (Floor 1.00%), Current Coupon 6.50%, Secured Debt (Maturity Date - August 5, 2019)	5,925	5,813	5,851
	•	, , , , , , , , , , , , , , , , , , , ,			

		Business Description Type of Investment (2) (3)		Cost (7)	Fair Value
ICON Health and Fitness, Inc.	Producer of Fitness Products	11.88% Secured Bond (Maturity - October 15, 2016)	6,885	6,866	6,472
iEnergizer Limited (8) (9)	Provider of Business Outsourcing Solutions	LIBOR Plus 6.00% (Floor 1.25%), Current Coupon 7.25%, Secured Debt (Maturity - May 1, 2019)	5,336	5,314	4,936
Inn of the Mountain Gods Resort and Casino	Hotel & Casino Owner & Operator	9.25% Secured Bond (Maturity - November 30, 2020)	7,980	7,926	7,661
iQor US Inc. (8)	Business Process Outsourcing Services Provider	LIBOR Plus 5.00% (Floor 1.00%), Current Coupon 6.00%, Secured Debt (Maturity - April 1, 2021)	5,906	5,760	5,492
IronGate Energy Services, LLC	Oil and Gas Services	11.00% Secured Bond (Maturity - July 1, 2018)	5,825	5,829	3,903
Jackson Hewitt Tax Service Inc. (8)	Tax Preparation Service Provider	LIBOR Plus 8.50% (Floor 1.50%), Current Coupon 10.00%, Secured Debt (Maturity - October 16, 2017)	8,000	8,007	8,000
John Deere Landscapes, LLC (8) (11)	Distributor of Landscaping Supplies	LIBOR Plus 4.00% (Floor 1.00%), Current Coupon 5.00%, Secured Debt (Maturity - December 23, 2019)	7,960	7,607	7,607
Kellermeyer Bergensons Services, LLC (8)	Outsourced Janitorial Services to Retail/Grocery Customers	LIBOR Plus 8.50% (Floor 1.00%), Current Coupon 9.50%, Secured Debt (Maturity - April 29, 2022) (14)	7,200	7,059	7,164
Keypoint Government Solutions, Inc. (8)	Pre-Employment Screening Services	LIBOR Plus 6.50% (Floor 1.25%), Current Coupon 7.75%, Secured Debt (Maturity - November 13, 2017)	2,305	2,293	2,294
Larchmont Resources, LLC (8)	Oil & Gas Exploration & Production	LIBOR Plus 7.25% (Floor 1.00%), Current Coupon 8.25%, Secured Debt (Maturity - August 7, 2019)	739	742	718
LJ Host Merger Sub, Inc. (8)	Managed Services and Hosting Provider	LIBOR Plus 4.75% (Floor 1.25%), Current Coupon 6.00%, Secured Debt (Maturity - December 13, 2019)	5,384	5,366	5,330
		LIBOR Plus 8.75% (Floor 1.25%), Current Coupon 10.00%, Secured Debt (Maturity - December 11, 2020) (14)	500	498	495
			-	5,864	5,825
MAH Merger Corporation (8)	Sports-Themed Casual Dining Chain	LIBOR Plus 4.50% (Floor 1.25%), Current Coupon 5.75%, Secured Debt (Maturity - July 19, 2019)	1,481	1,481	1,485
MediMedia USA, Inc. (8)	Provider of Healthcare Media and Marketing	LIBOR Plus 6.75% (Floor 1.25%), Current Coupon 8.00%, Secured Debt (Maturity - November 20, 2018)	7,152	7,062	6,991
Milk Specialties Company (8)	Processor of Nutrition Products	LIBOR Plus 6.25% (Floor 1.25%), Current Coupon 7.50%, Secured Debt (Maturity - November 9, 2018)	7,645	7,628	7,473
Minute Key, Inc. (10) (13)	Operator of Automated Key Duplication Kiosk	10.00% Current / 2.00% PIK Secured Debt (Maturity Date - September 19, 2019) (14)	1,000	987	987
Mood Media Corporation (8) (9) (12)	Provider of Electronic Equipment	LIBOR Plus 6.00% (Floor 1.00%), Current Coupon 7.00%, Secured Debt (Maturity - May 1, 2019)	9,940	9,928	9,753
New Media Holdings II LLC (8) (9)	Local Newspaper Operator	LIBOR Plus 6.25% (Floor 1.00%), Current Coupon 7.25%, Secured Debt (Maturity - June 3, 2020)	6,468	6,345	6,403
Nice-Pak Products, Inc. (8)	Pre-Moistened Wipes Manufacturer	LIBOR Plus 6.00% (Floor 1.50%), Current Coupon 7.50%, Secured Debt (Maturity - June 18, 2015)	7,401	7,379	7,364
North Atlantic Trading Company, Inc. (8) (12)	Marketer/Distributor of Tobacco	LIBOR Plus 6.50% (Floor 1.25%), Current Coupon 7.75%, Secured Debt (Maturity -January 13, 2020)	8,454	8,483	8,316
Novitex Acquisition, LLC (8) (12)	Provider of Document Management Services	LIBOR Plus 6.25% (Floor 1.25%), Current Coupon 7.5%, Secured Debt (Maturity - July 7, 2020)	8,978	8,824	8,618
Panolam Industries International, Inc. (8)	Decorative Laminate Manufacturer	LIBOR Plus 6.25% (Floor 1.25%), Current Coupon 7.50%, Secured Debt (Maturity - August 23, 2017)	7,844	7,800	7,726
Parq Holdings, LP (8) (9)	Hotel and Casino Operator	LIBOR Plus 7.50% (Floor 1.00%), Current Coupon 8.50%, Secured Debt (Maturity - December 17, 2020)	6,226	6,077	6,133
Permian Holdings, Inc.	Storage Tank Manufacturer	10.50% Secured Bond (Maturity - January 15, 2018)	3,885	3,872	2,914
Pernix Therapeutical Holdings, Inc. (9) (11)	Pharmaceutical Royalty - Anti-Migraine	12.00% Secured Bond (Maturity - August 1, 2020)	3,500	3,500	3,500
Peroxychem, LLC. (8) (12)	Chemical Manufacturer	LIBOR Plus 6.50% (Floor 1.00%), Current Coupon 7.5%, Secured Debt (Maturity - February 28, 2020)	6,461	6,433	6,397
Pike Corporation (8)	Construction and Maintenance Services for Electric Transmission and Distribution Infrastructure	LIBOR Plus 8.50% (Floor 1.00%), Current Coupon 9.50%, Secured Debt (Maturity - June 22, 2022) (14)	10,000	9,751	9,883

Portfolio Company (1) (3)	<b>Business Description</b>	Type of Investment (2) (3)	Principal (7)	Cost (7)	Fair Value
Polyconcept Financial B.V. (8)	Promotional Products to Corporations and Consumers	LIBOR Plus 4.75% (Floor 1.25%), Current Coupon 6.00%, Secured Debt (Maturity - June 28, 2019)	5,905	5,894	5,883
Premier Dental Services, Inc. (8)	Dental Care Services	LIBOR Plus 5.00% (Floor 1.00%), Current Coupon 6.00%, Secured Debt (Maturity - November 1, 2018)	4,963	4,987	4,739
Prowler Acquisition Corporation (8)	Specialty Distributor to the Energy Sector	LIBOR Plus 4.50% (Floor 1.00%), Current Coupon 5.50%, Secured Debt (Maturity - January 28, 2020)	2,322	2,335	2,148
Quad-C JH Holdings (8)	Manufacturer and Distributor of Health Care Equipment & Supplies	LIBOR Plus 5.00% (Floor 1.00%), Current Coupon 6.00%, Secured Debt (Maturity - May 9, 2020)	4,457	4,433	4,406
Ravago Holdings America, Inc. (8)	Polymers Distributor	LIBOR Plus 4.50% (Floor 1.00%), Current Coupon 5.50%, Secured Debt (Maturity - December 20, 2020)	5,955	5,995	5,985
RCHP, Inc. (8)	Region Non-Urban Hospital Owner/Operator	LIBOR Plus 9.50% (Floor 1.00%), Current Coupon 10.50%, Secured Debt (Maturity - October 23, 2019) (14)	6,500	6,455	6,484
Recorded Books, Inc. (8)	Audiobook and Digital Content Publisher	LIBOR Plus 4.25% (Floor 1.00%), Current Coupon 5.25%, Secured Debt (Maturity - January 31, 2020)	4,331	4,314	4,266
Relativity Media, LLC (11)	Full-scale Film and Television Production and Distribution	10.00% Secured Debt (Maturity - May 30, 2015)	3,693	3,693	3,703
		15.00% PIK Secured Debt (Maturity - May 30, 2015) (14)	4,895	4,895	4,993
				8,588	8,696
Renaissance Learning, Inc. (8)	Technology-based K-12 Learning Solutions	LIBOR Plus 7.00% (Floor 1.00%), Current Coupon 8.00%, Secured Debt (Maturity - April 11, 2022) (14)	2,000	1,981	1,920
RGL Reservoir Operations, Inc. (8) (9)	Oil & Gas Equipment & Services	LIBOR Plus 5.00% (Floor 1.00%), Current Coupon 6.00%, Secured Debt (Maturity - August 13, 2021)	3,990	3,875	3,219
RLJ Entertainment, Inc. (8) (11)	Movie and TV Programming Licensee and Distributor	LIBOR Plus 8.75% (Floor .25%), Current Coupon 9.00%, Secured Debt (Maturity - September 11, 2019)	9,913	9,633	9,633
Sage Automotive Interiors, Inc (8)	Automotive Textiles Manufacturer	LIBOR Plus 8.00% (Floor 1.00%), Current Coupon 9.00%, Secured Debt (Maturity - October 8, 2021) (14)	5,000	4,951	4,975
SCE Partners, LLC (8) (11)	Hotel & Casino Operator	LIBOR Plus 7.25% (Floor 1.00%), Current Coupon 8.25%, Secured Debt (Maturity - August 14, 2019)	998	989	1,002
Sorenson Communications, Inc.	Manufacturer of Communication Products for Hearing Impaired	9.00% Secured Bond (Maturity - October 31, 2020) (14)	5,000	4,756	4,650
Sotera Defense Solutions, Inc. (8)	Defense Industry Intelligence Services	LIBOR Plus 7.50% (Floor 1.50%), Current Coupon 9.00%, Secured Debt (Maturity - April 21, 2017)	3,748	3,555	3,467
Symphony Teleca Services, Inc. (8)	Outsourced Product Development	LIBOR Plus 4.75% (Floor 1.00%), Current Coupon 5.75%, Secured Debt (Maturity - August 7, 2019)	6,000	5,945	5,970
Synagro Infrastructure Company, Inc. (8)	Waste Management Services	LIBOR Plus 5.25% (Floor 1.00%), Current Coupon 6.25%, Secured Debt (Maturity - August 22, 2020)	3,965	3,948	3,913
Teleguam Holdings, LLC (8)	Cable and Telecom Services Provider	LIBOR Plus 7.50% (Floor 1.25%), Current Coupon 8.75%, Secured Debt (Maturity - June 10, 2019) (14)	3,000	3,021	3,015
Templar Energy, LLC (8)	Oil & Gas Exploration & Production	LIBOR Plus 7.50% (Floor 1.00%), Current Coupon 8.50%, Secured Debt (Maturity - November 25, 2020) (14)	3,000	2,979	2,169
Tervita Corporation (8) (9)	Oil and Gas Environmental Services	LIBOR Plus 5.00% (Floor 1.25%), Current Coupon 6.25%, Secured Debt (Maturity - May 15, 2018)	2,475	2,486	2,302
The Topps Company, Inc. (8)	Trading Cards & Confectionary	LIBOR Plus 6.00% (Floor 1.25%), Current Coupon 7.25%, Secured Debt (Maturity - October 2, 2018)	990	982	965
Therakos, Inc. (8)	Immune System Disease Treatment	LIBOR Plus 5.75% (Floor 1.25%), Current Coupon 7.00%, Secured Debt (Maturity - December 27, 2017)	1,450	1,430	1,445
TOMS Shoes, LLC (8)	Global Designer, Distributor, and Retailer of Casual Footwear	LIBOR Plus 5.50% (Floor 1.00%), Current Coupon 6.50%, Secured Debt (Maturity - October 30, 2020)	5,000	4,511	4,625
Travel Leaders Group, LLC (8) (12)	Travel Agency Network Provider	LIBOR Plus 6.00% (Floor 1.00%), Current Coupon 7.00%, Secured Debt (Maturity - December 5, 2018)	8,431	8,401	8,431
USJ-IMECO Holding Company, LLC (8)	Marine Interior Design and Installation	LIBOR Plus 6.00% (Floor 1.00%), Current Coupon 7.00%, Secured Debt (Maturity - April 16, 2020)	7,947	7,925	7,828

Portfolio Company (1) (3)	<b>Business Description</b>	Type of Investment (2) (3)	Principal (7)	Cost (7)	Fair Value
Vantage Oncology, LLC	Outpatient Radiation Oncology Treatment Centers	9.50% Secured Bond (Maturity - June 15, 2017)	1,000	1,000	970
Vision Solutions, Inc. (8)	Provider of Information Availability Software	LIBOR Plus 4.50% (Floor 1.50%), Current Coupon 6.00%, Secured Debt (Maturity - July 23, 2016)	1,461	1,465	1,454
		LIBOR Plus 8.00% (Floor 1.50%), Current Coupon 9.50%, Secured Debt (Maturity - July 23, 2017) (14)	875	869	849
				2,334	2,303
Worley Claims Services, LLC (8) (11)	Insurance Adjustment Management and Services Provider	LIBOR Plus 8.00% (Floor 1.00%), Current Coupon 9.00%, Secured Debt (Maturity - October 31, 2020)	6,500	6,437	6,533
YP Holdings LLC (8)	Online and Offline Advertising Operator	LIBOR Plus 6.75% (Floor 1.25%), Current Coupon 8.00%, Secured Debt (Maturity - June 4, 2018)	2,822	2,833	2,832
Subtotal Non-Control/Non-Affiliate Investments (5) (95% of total portfol	io investments at fair value)			\$ 465,663	\$ 451,917
Total Investments				\$ 487,604	\$ 473,862

- (1) All investments are Private Placement portfolio investments, unless otherwise noted. All of the Company's assets are encumbered as security for the Company's credit agreements. See Note 4 Borrowines.
- Borrowings.

  (2) Debt investments are income producing, unless otherwise noted. Equity and warrants are non-income producing, unless otherwise
- (3) See Note 3 Fair Value Hierarchy for Investments for summary geographic location of portfolio
- (4) Affiliate investments are defined by the 1940 Act as investments in which between 5% and 25% of the voting securities are owned, or an investment in an investment company's investment adviser, and the investments are not classified as Control investments.
- Control investments.

  (5) Non-Control/Non-Affiliate investments are defined by the Investment Company Act of 1940, as amended (the "1940 Act") as investments that are neither Control investments nor Affiliate investments.
- (6) Control investments are defined by the 1940 Act as investments in which more than 25% of the voting securities are owned or where the ability to nominate greater than 50% of the board representation is
- maintained.

  (7) Principal is net of repayments. Cost represents amortized cost which is net of repayments and adjusted for the amortization of premiums and/or accretion of discounts, as
- applicable.
  (8) Index based floating interest rate is subject to contractual minimum interest
- rates.

  (9) The investment is not a qualifying asset under the 1940 Act. A business development company ("BDC") may not acquire any asset other than qualifying assets unless, at the time the acquisition is made, qualifying assets represent at least 70% of the BDC's total assets.
- (10) Investment is classified as a lower middle market investment.
- (11) Investment is classified as a Private Loan portfolio
- (12) Investment or portion of investment is under contract to purchase and met trade date accounting criteria as of December 31, 2014. Settlement occurred or is scheduled to occur after December 31, 2014. See Note 2 for summary of Security Transactions
- (13) Investment serviced by Main Street Partners pursuant to the Servicing Agreement. See Note 2 for summary of Investment
- (14) Second lien secured debt

investment.

- investment
- (15) Investment is classified as an Other portfolio investment.
- (16) Income producing through dividends or
- (17) Unsecured debt
- investment.
- (18) Investment is on non-accrual status as of December 31,

See notes to the condensed consolidated financial statements.

## HMS Income Fund, Inc. Notes to the Condensed Consolidated Financial Statements (Unaudited)

#### Note 1. Principal Business and Organization

HMS Income Fund, Inc. (the "Company") was formed as a Maryland corporation on November 28, 2011 under the General Corporation Law of the State of Maryland. The Company is an externally managed, non-diversified closed-end investment company that has elected to be treated as a business development company ("BDC") under the Investment Company Act of 1940, as amended (the "1940 Act"). The Company has elected to be treated for U.S. federal income tax purposes as a regulated investment company ("RIC") under Subchapter M of the Internal Revenue Code of 1986, as amended (the "Code").

The Company's primary investment objective is to generate current income through debt and equity investments. A secondary objective of the Company is to generate long-term capital appreciation through such investments. The Company's portfolio strategy calls for it to invest primarily in illiquid debt and equity securities issued by lower middle market ("LMM") companies, which generally have annual revenues between \$10 million and \$150 million, and debt securities issued by middle market ("Middle Market") companies that are generally larger in size than the LMM companies. The Company categorizes some of its investments in LMM companies and Middle Market companies as private loan ("Private Loan") portfolio investments, which are primarily debt securities issued by companies that are consistent in size with either the LMM companies or Middle Market companies, but are investments which have been originated through strategic relationships with other investment funds on a collaborative basis. The structure, terms and conditions for these Private Loan investments are typically consistent with the structure, terms and conditions for the investments made in its LMM portfolio or Middle Market portfolio. The Company's portfolio also includes other portfolio ("Other Portfolio") investments which primarily consist of investments that are not consistent with the typical profiles for its LMM portfolio investments, Middle Market portfolio investments or Private Loan portfolio investments, including investments which may be managed by third parties. The Company's portfolio investments may be subject to restrictions on resale.

As of March 31, 2015, the Company had raised approximately \$394.1 million in the Offering, including proceeds from the distribution reinvestment plan of approximately \$7.9 million.

The business of the Company is managed by HMS Adviser LP (the "Adviser"), a Texas limited partnership and affiliate of Hines Interests Limited Partnership ("Hines"), pursuant to an Investment Advisory and Administrative Services Agreement dated May 31, 2012, as amended (the "Advisory Agreement"). The Company and the Adviser have retained MSC Adviser I, LLC, a wholly owned subsidiary of Main Street, a New York Stock Exchange listed BDC, as the Company's investment sub-adviser (the "Sub-Adviser") pursuant to an Investment Sub-Advisory Agreement (the "Sub-Advisory Agreement"), to identify, evaluate, negotiate and structure prospective investments, make investment and portfolio management recommendations for approval by the Adviser, monitor the Company's investment portfolio and provide certain ongoing administrative services to the Adviser. The Adviser and Sub-Adviser are collectively referred to herein as the "Advisers," and each is registered under the Investment Advisers Act of 1940, as amended (the "Advisers Act"). Upon the execution of the Sub-Advisory Agreement, Main Street became an affiliate of the Company. The Company has engaged Hines Securities, Inc. (the "Dealer Manager"), an affiliate of the Adviser, to serve as the dealer manager for the Offering. The Dealer Manager is responsible for marketing the Company's shares of common stock being offered pursuant to the Offering.

### Note 2. Basis of Presentation and Summary of Significant Accounting Policies

### Basis of Presentation

The accompanying financial statements of the Company are prepared in accordance with the instructions to Form 10-Q and accounting principles generally accepted in the United States of America ("GAAP"). The unaudited condensed consolidated financial statements reflect all normal recurring adjustments, which are, in the opinion of management, necessary for the fair presentation of the Company's results for the interim periods presented. The results of operations for interim periods are not indicative of results to be expected for the full year.

Amounts as of December 31, 2014 included in the unaudited condensed consolidated financial statements have been derived from the Company's audited consolidated financial statements as of that date. Certain financial information that is normally included in annual financial statements, including certain financial statement footnotes, prepared in accordance with GAAP, is not required for interim reporting purposes and has been condensed or omitted herein. These financial statements should be read in conjunction with the Company's financial statements and notes related thereto included in the Company's Annual Report on Form 10-K for the year ended December 31, 2014, which was filed with the SEC on March 4, 2015. The condensed consolidated financial statements include the accounts of the Company and its wholly owned subsidiaries.

Interest, Fee and Dividend Income

Interest and dividend income is recorded on the accrual basis to the extent amounts are expected to be collected. Prepayment penalties received by the Company are recorded as income upon receipt. Dividend income is recorded when dividends are declared by the portfolio company or at the point an obligation exists for the portfolio company to make a distribution. Accrued interest and dividend income is evaluated quarterly for collectability. When a debt security becomes 90 days or more past due and the Company does not expect the debtor to be able to service all of its debt or other obligations, the debt security will generally be placed on non-accrual status and the Company will cease recognizing interest income on that debt security until the borrower has demonstrated the ability and intent to pay contractual amounts due. Additionally, if a debt security has deferred interest payment terms and the Company becomes aware of a deterioration in credit quality, the Company will evaluate the collectability of the deferred interest payment. If it is determined that the deferred interest is unlikely to be collected, the Company will place the security on non-accrual status and cease recognizing interest income on that debt security until the borrower has demonstrated the ability and intent to pay the contractual amounts due. If a debt security's status significantly improves with respect to the debtor's ability to service the debt or other obligations, or if a debt security is fully impaired, sold or written off, it will be removed from non-accrual status. As of March 31, 2015 and December 31, 2014, the Company'did not have any investments that were more than 90 days past due. The Company's two investments in one portfolio company, Clarius BIGS, LLC, were on non-accrual status as of March 31, 2015 and December 31, 2014. Given the credit deterioration, no interest income has been recognized on these investments during the three months ended March 31, 2015. Aside from the two investments on non-accrual status as of March

From time to time, the Company may hold debt instruments in its investment portfolio that contain a payment-in-kind ("PIK") interest provision. If these borrowers elect to pay or are obligated to pay interest under the optional PIK provision, and if deemed collectible in management's judgment, then the interest would be computed at the contractual rate specified in the investment's credit agreement, recorded as interest income and periodically added to the principal balance of the investment. Thus, the actual collection of this interest may be deferred until the time of debt principal repayment. As of March 31, 2015 and December 31, 2014, the Company held five and four investments, respectively, which contained a PIK provision. As discussed above, two of the five investments with PIK provisions, as of March 31, 2015, were on non-accrual status and no PIK income was recorded on these investments during the three months ended March 31, 2015. For the three months ended March 31, 2015 and 2014, the Company capitalized \$194,000 and \$0, respectively, of PIK interest income.

The Company may periodically provide services, including structuring and advisory services, to its portfolio companies or other third parties. The income from such services is non-recurring. For services that are separately identifiable and evidence exists to substantiate fair value, income is recognized as earned, which is generally when the investment or other applicable transaction closes. Fees received in connection with debt financing transactions for services that do not meet these criteria are treated as debt origination fees and are deferred and accreted into interest income over the life of the financing.

A presentation of the investment income the Company received from its Investment Portfolio in each of the periods presented (in thousands) is as follows:

		Three Months Ended							
	Ma	March 31, 2015							
		(Unaudited)							
Interest, Fee and Dividend Income									
Interest Income	\$	11,608 \$	1,661						
Fee Income		46	_						
Dividend Income		139	_						
Total Interest, Fee and Dividend Income	\$	11,793 \$	1,661						

### Recent Accounting Pronouncements

In May 2014, the FASB issued Accounting Standards Update ("ASU") 2014-09, Revenue from Contracts with Customers (Topic 606). ASU 2014-9 supersedes the revenue recognition requirements under ASC Topic 605, Revenue Recognition, and most industry-specific guidance throughout the Industry Topics of the ASC. The core principle of the guidance is that an entity should recognize revenue to depict the transfer of promised goods or services to customers in an amount that reflects the consideration to which an entity expects to be entitled in exchange for those goods or services. Under the new guidance, an entity is required to perform the following five steps: (1) identify the contract(s) with a customer; (2) identify the performance obligations in the contract, and (5) recognize revenue when (or as) the entity satisfies a performance obligation. The new guidance will significantly enhance comparability of revenue recognition practices across entities, industries, jurisdictions and capital markets. Additionally, the guidance requires improved disclosures as to the nature, amount, timing and uncertainty of revenue that is recognized. The FASB tentatively decided to defer the effective date of the new revenue standard for

public entities under US GAAP for one year. If finalized, the new guidance will be effective for the annual reporting period beginning after December 15, 2017, including interim periods within that reporting period. Early adoption would be permitted for annual reporting periods beginning after December 15, 2016. The Company is currently evaluating the impact the adoption of this new accounting standard will have on the Company's consolidated financial statements.

In February 2015, the FASB issued ASU No. 2015-02, Consolidation: Amendments to the Consolidation Analysis which amends the consolidation requirements under ASC 810. This guidance amends the criteria for determining which entities are considered variable interest entities ("VIEs") and amends the criteria for determining if a service provider possesses a variable interest in a VIE. ASU No. 2015-02 also eliminates the deferral under ASU 2010-10 for application of the VIE consolidation model that was granted for investments in certain investment companies. This guidance is effective for annual periods, and interim periods within those annual periods, beginning after December 15, 2015, and early adoption is permitted. The Company is currently evaluating the impact that ASU 2015-02 will have on its consolidated financial statements and disclosures.

In April 2015, the FASB issued ASU No. 2015-03, Interest—Imputation of Interest: Simplifying the Presentation of Debt Issuance Costs which amends the required presentation of debt issuance costs on the balance sheet. The guidance now requires that debt issuance costs related to a recognized debt liability be presented on the balance sheet as a direct deduction from the carrying amount of that debt liability, consistent with debt discounts. The recognition and measurement guidance for debt issuance costs are not affected by the ASU No. 2015-03. For public business entities, the guidance is effective for financial statements issued for fiscal years beginning after December 15, 2015, and interim periods within those fiscal years. The Company will make the required changes to the debt presentation on the balance sheet as of the effective date of this new guidance.

### Note 3 — Fair Value Hierarchy for Investments

Fair Value Hierarchy

ASC 820 establishes a hierarchal disclosure framework which prioritizes and ranks the level of market price observability of inputs used in measuring investments at fair value. Market price observability is affected by a number of factors, including the type of investment and the characteristics specific to the investment. Investments with readily available active quoted prices or for which fair value can be measured from actively quoted prices generally will have a higher degree of market price observability and a lesser degree of judgment used in measuring fair value.

Based on the observability of the inputs used in the valuation techniques, the Company is required to provide disclosures on fair value measurements according to the fair value hierarchy. The fair value hierarchy ranks the observability of the inputs used to determine fair values. Investments carried at fair value are classified and disclosed in one of the following three categories:

- Level 1—Valuations based on quoted prices in active markets for identical assets or liabilities that the Company has the ability to access
- Level 2—Valuations based on inputs other than quoted prices in active markets, which are either directly or indirectly observable for essentially the full term of the investment. Level 2 inputs include quoted prices for similar assets in active markets, quoted prices for identical or similar assets in non-active markets (for example, thinly traded public companies), pricing models whose inputs are observable for substantially the full term of the investment, and pricing models whose inputs are derived principally from or corroborated by, observable market data through correlation or other means for substantially the full term of the investment.
- Level 3—Valuations based on inputs that are unobservable and significant to the overall fair value measurement. Such information may be the result of consensus pricing information or broker quotes for which sufficient observable inputs were not available.

As required by ASC 820, when the inputs used to measure fair value fall within different levels of the hierarchy, the level within which the fair value measurement is categorized is based on the lowest level input that is significant to the fair value measurement in its entirety. For example, a Level 3 fair value measurement may include inputs that are observable (Levels 1 and 2) and unobservable (Level 3). Therefore, gains and losses for such investments categorized within the Level 3 table below may include changes in fair value that are attributable to both observable inputs (Levels 1 and 2) and unobservable inputs (Level 3). The Company conducts reviews of fair value hierarchy classifications on a quarterly basis. Changes in the observability of valuation inputs may result in a reclassification for certain investments.

As of March 31, 2015 and December 31, 2014, the Company's investment portfolio was comprised of debt securities, equity investments, and other portfolio investments. The fair value determination for these investments primarily consisted of unobservable (Level 3) inputs.

As of March 31, 2015 and December 31, 2014, all of the Company's lower middle market ("LMM") portfolio investments consisted of illiquid securities issued by private companies. The fair value determination for the LMM portfolio investments primarily consisted of unobservable inputs. As a result, all of the Company's LMM portfolio investments were categorized as Level 3 as of March 31, 2015 and December 31, 2014.

As of March 31, 2015 and December 31, 2014, the Company's Middle Market portfolio investments consisted primarily of private placement investments in secured and unsecured debt investments and independently rated debt investments. The fair value determination for these investments consisted of a combination of (1) observable inputs in non-active markets for which sufficient observable inputs were available to determine the fair value of these investments, (2) observable inputs in the non-active markets for which sufficient observable inputs were not available to determine the fair value of these investments and (3) unobservable inputs. As a result, all of the Company's Middle Market portfolio investments were categorized as Level 3 as of March 31, 2015 and December 31, 2014.

As of March 31, 2015 and December 31, 2014, the Company's Private Loan portfolio investments primarily consisted of investments in interest-bearing debt securities in companies that are consistent with the size of companies in our LMM portfolio or our Middle Market portfolio, but are investments which have been originated through strategic relationships with other investment funds on a collaborative basis. The fair value determination for these investments consisted of a combination of observable inputs in non-active markets for which sufficient observable inputs were not available to determine the fair value of these investments and unobservable inputs. As a result, all of the Company's Private Loan portfolio investments were categorized as Level 3 as of March 31, 2015 and December 31, 2014.

As of March 31, 2015 and December 31, 2014, the Company's Other Portfolio investment consisted of an illiquid security issued by a private company. The fair value determination for this investment primarily consisted of unobservable inputs. As a result, the Company's Other Portfolio equity investment was categorized as Level 3 as of March 31, 2015 and December 31, 2014.

The fair value determination of the Level 3 securities required one or more of the following unobservable inputs:

- Financial information obtained from each portfolio company, including unaudited statements of operations and balance sheets for the most recent period available as compared to budgeted numbers;
- Current and projected financial condition of the portfolio company;
- Current and projected ability of the portfolio company to service its debt obligations:
- Type and amount of collateral, if any, underlying the investment;
- Current financial ratios (e.g., fixed charge coverage ratio, interest coverage ratio, and net debt/EBITDA ratio) applicable to the investment:
- Current liquidity of the investment and related financial ratios (e.g., current ratio and quick ratio):
- Pending debt or capital restructuring of the portfolio company;
- Projected operating results of the portfolio company;
- Current information regarding any offers to purchase the investment;
- Current ability of the portfolio company to raise any additional financing as needed;
- Changes in the economic environment which may have a material impact on the operating results of the portfolio company;
- Internal occurrences that may have an impact (both positive and negative) on the operating performance of the portfolio company;
- · Qualitative assessment of key
  - management;
- Contractual rights, obligations or restrictions associated with the investment;
- Third party pricing for securities with limited observability of inputs determining the pricing;
   and
- Other factors deemed relevant.

The following table presents fair value measurements of the Company's investments, by major class, as of March 31, 2015 according to the fair value hierarchy (in thousands):

		Fair Value Measurements								
	I	evel 1		Level 2		Level 3		Total		
First lien secured debt investments	\$		\$	_	\$	503,686	\$	503,686		
Second lien secured debt investments		_		_		135,122		135,122		
Equity investments		_		_		18,943		18,943		
Unsecured debt investments		_		_		2,115		2,115		
Total	\$	_	\$	_	\$	659,866	\$	659,866		

The following table presents fair value measurements of the Company's investments, by major class, as of December 31, 2014 according to the fair value hierarchy (in thousands):

	Fair Value Measurements							
	Level 1			Level 2		Level 3		Total
First lien secured debt investments	\$	_	\$		\$	375,038	\$	375,038
Second lien secured debt investments		_		_		85,191		85,191
Equity investments		_		_		11,383		11,383
Unsecured debt investments		_		_		2,250		2,250
Total	\$	_	\$	_	\$	473,862	\$	473,862

The following table presents fair value measurements of the Company's investments, by investment classification, segregated by the level within the fair value hierarchy as of March 31, 2015 (in thousands):

	Fair Value Measurements							
	Level 1	Level 2	Level 3	Total				
LMM portfolio investments	<u> </u>	<u> </u>	\$ 49,100	\$ 49,100				
Private Loan investments	_	_	58,695	58,695				
Middle Market investments	_	_	550,496	550,496				
Other Portfolio investments	_	_	1,575	1,575				
Total	<u> </u>	\$ —	\$ 659,866	\$ 659,866				

The following table presents fair value measurements of the Company's investments, by investment classification, segregated by the level within the fair value hierarchy as of December 31, 2014 (in thousands):

	Fair Value Measurements								
	Level 1			Level 2		Level 3		Total	
LMM portfolio investments	\$		\$		\$	33,616	\$	33,616	
Private Loan investments		_		_		47,655		47,655	
Middle Market investments		_		_		391,016		391,016	
Other Portfolio investments		_		_		1,575		1,575	
Total	\$		\$	_	\$	473,862	\$	473,862	

The significant unobservable inputs used in the fair value measurement of the Company's LMM equity securities, which are generally valued through an average of the discounted cash flow technique and the market comparable/enterprise value technique (unless one of these approaches is not applicable), are (i) EBITDA multiples and (ii) the weighted average cost of capital ("WACC"). Significant increases (decreases) in EBITDA multiple inputs in isolation would result in a significantly higher (lower) fair value measurement. Conversely, significant increases (decreases) in WACC inputs in isolation would result in a significantly lower (higher) fair value measurement. The significant unobservable inputs used in the fair value measurement of the Company's LMM, Middle Market and Private Loan debt investments are (i) risk adjusted discount rates used in the yield-to-maturity valuation technique (described in Note 2-Basis of Presentation and Summary of Significant Accounting Policies Valuation of Portfolio Investments in the Company's Annual Report on Form 10-K for the year ended December 31, 2014, which was filed with the SEC on March 4, 2015) and (ii) the percentage of expected principal recovery. Significant increases (decreases) in any of these expected principal recovery percentages in isolation would result in a significantly lower (higher) fair value measurement. Significant increases (decreases) in any of these expected principal recovery percentages in isolation would result in a significantly higher (lower) fair value measurement. However, due to the nature of certain investments, fair value measurements may be based on other criteria, such as third-party appraisals of collateral and fair values as determined by independent third parties, which are not presented in the table below.

The following table, which is not intended to be all inclusive, presents the significant unobservable input of the Company's Level 3 investments as of March 31, 2015 (in thousands):

			Valuation			Weighted
	F	air Value	Technique	Significant Unobservable Input	Range	Average (2)
LMM equity portfolio investments	\$	17,268	Discounted Cash Flows Market Approach/Enterprise	Weighted Average Cost of Capital	12% - 14%	13.4%
			Value Value	EBITDA Multiples (1)	4.6x - 16.1x	10.1x
				Net Book Value Multiple	N/A	1.75x
LMM debt portfolio investments	\$	31,832	Discounted Cash Flows	Expected Principal Recovery	N/A	100.0%
				Risk Adjusted Discount Factor	10% - 12%	10.8%
Private Loan debt investments	\$	31,828	Market Approach	Third Party Quotes	100% - 100.5%	100.2%
Private Loan debt investments	\$	26,767	Discounted Cash Flows	Expected Principal Recovery	42% - 100%	96.0%
				Risk Adjusted Discount Factor	5% - 14%	8.0%
Private Loan equity investments	\$	100	Market Approach/Enterprise Value	EBITDA Multiples (1)	N/A	1.7x
Middle Market debt investments	\$	550,496	Market Approach	Third Party Quotes	55% - 103.5%	96.6%
Other Portfolio investments	\$	1,575	Market Approach	Net Asset Value	N/A	N/A
	\$	659,866				

<sup>(1)</sup> EBITDA may include pro forma adjustments and/or other add-backs based on specific circumstances related to each investment.

The following table, which is not intended to be all inclusive, presents the significant unobservable input of the Company's Level 3 investments as of December 31, 2014 (in thousands):

	F	air Value	Valuation Technique	Significant Unobservable Input	Range	Weighted Average (2)
LMM equity portfolio investments	\$	9,808	Discounted Cash Flows	Weighted Average Cost of Capital	N/A	21.2%
			Market Approach/Enterprise Value	EBITDA Multiples (1)	4.2x - 8.5x	6.2x
LMM debt portfolio investments	\$	23,808	Discounted Cash Flows	Expected Principal Recovery	N/A	100.0%
				Risk Adjusted Discount Rate	10% - 12%	11.0%
Private Loan debt investments	\$	26,713	Market Approach	Third Party Quotes	100% - 102%	100.5%
Private Loan debt investments	\$	20,942	Discounted Cash Flows	Expected Principal Recovery	42% - 100%	95.0%
				Risk Adjusted Discount Factor	5% - 10%	7.5%
Middle Market debt investments	\$	391,016	Market Approach	Third Party Quotes	67% - 102%	96.3%
Other Portfolio investments	\$	1,575	Market Approach	Net Asset Value	N/A	N/A
	\$	473,862				

<sup>(1)</sup> EBITDA may include pro forma adjustments and/or other add-backs based on specific circumstances related to each investment.

The following table provides a summary of changes in fair value of the Company's Level 3 portfolio investments for the three months ended March 31, 2015 (in thousands):

<sup>(2)</sup> Weighted average excludes investments for which the significant unobservable input was not utilized in the fair value determination.

<sup>(2)</sup> Weighted average excludes investments for which the significant unobservable input was not utilized in the fair value determination.

Type of Investment		anuary 1, 2015 Fair Value	T	ransfers Into Level 3 Hierarchy	Payment-in- Kind Interest Accrual	In	New vestments (1)	R	Sales/ depayments	Net Unrealized Appreciation (Depreciation)		Realized Gain (Loss)	rch 31, 2015 air Value
LMM					 _					_			
Equity	\$	9,808	\$	_	\$ _	\$	6,600	\$	_	\$ 860	\$	_	\$ 17,268
LMM Debt		23,808		_	6		8,221		(240)	67		(30)	31,832
Private Loan Equity	ı	_		_	_		100		_	_		_	100
Private Loan Debt	1	47,655		_	188		10,943		(126)	(65)		_	58,595
Middle Market		391,016		_	_		180,203		(23,751)	2,978		50	550,496
Other Portfolio		1,575		_	_		_						1,575
Total	\$	473,862	\$	_	\$ 194	\$	206,067	\$	(24,117)	\$ 3,840	\$	20	\$ 659,866

(1) Column includes changes to investments due to the net accretion of discounts/premiums and amortization of fees.

The following table provides a summary of changes in fair value of the Company's Level 3 portfolio investments for the three months ended March 31, 2014 (in thousands):

Type of Investment	20	nuary 1, 014 Fair Value	nsfers Into Level 3 Hierarchy	Payment-in- Kind Interest Accrual	Inve	New estments (1)	F	Sales/ Repayments	Net Unrealized Appreciation (Depreciation)	Net	Realized Gain (Loss)	rch 31, 2014 Fair Value
LMM Equity	\$	_	\$ _	\$ _	\$	_	\$	_	\$ 	\$	_	\$ _
LMM Debt		1,500	_	_		_		_	_		_	1,500
Private Loan Debt		2,906	_	_		2,717		_	15		_	5,638
Middle Market		57,748	4,728	_		87,274		(15,952)	213		69	134,080
Other Portfolio		_	 _			_		_			_	_
Total	\$	62,154	\$ 4,728	\$ 	\$	89,991	\$	(15,952)	\$ 228	\$	69	\$ 141,218

(1) Column includes changes to investments due to the net accretion of discounts/premiums and amortization of fees.

For the three months ended March 31, 2015 and 2014, there were transfers of zero and \$4.7 million, respectively, between Level 2 and Level 3 portfolio investments. The transfers represent Middle Market investments which are valued based upon third party quotes with limited activity and observability of inputs. In prior periods, these were classified as Level 2 fair value measurements. As of March 31, 2014, the Company obtained information regarding the quotes, including the number of quotes used to value these investments. Given the lack of observable inputs of the third party quotes, these investments were determined to be Level 3 fair value measurements as of March 31, 2014.

The composition of the Company's investments as of March 31, 2015, at cost and fair value, was as follows (in thousands):

	Ir	rvestments at Cost	Cost Percentage of Total Portfolio	]	nvestments at Fair Value	Fair Value Percentage of Total Portfolio
First lien secured debt investments	\$	511,959	76.4 %	\$	503,686	76.3 %
Second lien secured debt investments		137,136	20.5 %		135,122	20.5 %
Equity investments		17,408	2.6%		18,268	2.8%
Unsecured debt investments		2,588	0.4 %		2,115	0.3 %
Equity warrants		675	0.1 %		675	0.1 %
Total	\$	669,766	100.0 %	\$	659,866	100.0%

The composition of the Company's investments as of December 31, 2014, at cost and fair value, was as follows (in thousands):

	Inv	estments at Cost	Cost Percentage of Total Portfolio	vestments at Fair Value	Fair Value Percentage of Total Portfolio
First lien secured debt investments	\$	385,937	79.1 %	\$ 375,038	79.1 %
Second lien secured debt investments		87,710	18.1 %	85,191	18.0 %
Equity investments		11,308	2.3 %	11,308	2.4 %
Unsecured debt investments		2,574	0.5 %	2,250	0.5 %
Equity warrants		75	—%	75	—%
Total	\$	487,604	100.0 %	\$ 473,862	100.0%

The composition of the Company's investments by geographic region of the United States as of March 31, 2015, at cost and fair value, was as follows (in thousands) (since the Other Portfolio investment does not represent a single geographic region, this information excludes Other Portfolio investments):

	In	evestments at Cost	Cost Percentage of Total Portfolio	]	Investments at Fair Value	Fair Value Percentage of Total Portfolio
Northeast	\$	164,872	24.7 %	\$	165,580	25.2 %
Southeast		134,516	20.1 %		134,833	20.5 %
West		109,301	16.4 %		106,161	16.1 %
Southwest		132,499	19.8 %		124,672	18.9 %
Midwest		98,557	14.7 %		99,619	15.1 %
Non-United States		28,446	4.3 %		27,426	4.2 %
Total	\$	668,191	100.0%	\$	658,291	100.0%

The composition of the Company's investments by geographic region of the United States as of December 31, 2014, at cost and fair value, was as follows (in thousands) (since the Other Portfolio investment does not represent a single geographic region, this information excludes Other Portfolio investments):

	Inv	estments at Cost	Cost Percentage of Total Portfolio	vestments at Fair Value	Fair Value Percentage of Total Portfolio
Northeast	\$	128,556	26.5 %	\$ 127,734	27.0 %
Southeast		116,737	24.0 %	116,803	24.7 %
West		77,402	15.9 %	73,993	15.7 %
Southwest		85,291	17.5 %	77,183	16.3 %
Midwest		57,270	11.8 %	56,970	12.1 %
Non-United States		20,773	4.3 %	19,604	4.2 %
Total	\$	486,029	100.0%	\$ 472,287	100.0%

The composition of the Company's total investments by industry as of March 31, 2015 and December 31, 2014, at cost and fair value was as follows (since the Other Portfolio investment does not represent a single industry, this information excludes Other Portfolio investments):

	C	Cost	Fair	ir Value		
	March 31, 2015	December 31, 2014	March 31, 2015	December 31, 2014		
Media	8.1%	9.4 %	7.9%	9.2%		
IT Services	6.8%	7.1 %	6.8%	7.1%		
Diversified Consumer Services	6.3 %	4.5 %	6.4%	4.6%		
Hotels, Restaurants, and Leisure	6.3 %	7.5 %	6.3 %	7.6%		
Oil, Gas, and Consumable Fuels	6.3 %	5.6%	5.6%	4.7%		
Internet Software and Services	5.1 %	2.9 %	5.2%	3.0%		
Health Care Providers and Services	5.1 %	3.7 %	5.1%	3.8%		
Food Products	4.1 %	5.1 %	4.2 %	5.1%		
Pharmaceuticals	3.7%	2.1 %	3.8%	2.2%		
Specialty Retail	3.2 %	2.5 %	3.2%	2.4%		
Software	3.0%	3.7 %	3.0%	3.8%		
Construction and Engineering	2.6%	3.5 %	2.6%	3.7%		
Chemicals	2.7%	3.0%	2.8%	3.1%		
Auto Components	2.7%	3.8%	2.8%	3.9%		
Leisure Equipment and Products	2.6%	1.6%	2.7%	1.6%		
Energy Equipment and Services	2.9 %	3.3 %	2.5%	2.7%		
Machinery	2.3 %	3.0%	2.4%	3.1%		
Commercial Services and Supplies	2.1 %	2.3 %	2.2%	2.3 %		
Tobacco	1.9%	1.7%	1.9%	1.8%		
Electronic Equipment, Instruments & Components	1.8%	2.6%	1.9%	2.7%		
Diversified Telecommunication Services	1.7%	1.4%	1.7%	1.4%		
Textiles, Apparel, & Luxury Goods	1.6%	2.1 %	1.6%	2.2%		
Aerospace and Defense	1.5%	1.4%	1.5%	1.4%		
Diversified Financial Services	1.3 %	—%	1.4%	—%		
Metals and Mining	1.2 %	1.6%	1.2%	1.6%		
Marine	1.2%	1.6%	1.2%	1.7%		
Distributors	1.1%	1.6%	1.2%	1.6%		
Building Products	1.1%	—%	1.1%	—%		
Household Products	1.1%	1.6%	1.1%	1.6%		
Internet and Catalog Retail	1.1%	1.5%	1.1%	1.5%		
Personal Products	1.1%	—%	1.1%	—%		
Health Care Equipment and Supplies	1.0%	1.4%	1.0%	1.4%		
Insurance	1.0%	1.3 %	1.0%	1.4%		
Automobiles	0.9%	1.2%	0.9%	1.3%		
Professional Services	0.9 %	1.2 %	0.8%	1.2%		
Healthcare Technology	0.7%	1.0%	0.8%	1.0%		
Air Freight & Logistics	0.5 %	0.6%	0.6%	0.7%		
Containers and Packaging	0.3 %	0.5 %	0.3%	0.5%		
Consumer Finance	0.5 %	0.5 %	0.5%	0.5%		
Life Sciences Tools and Services	0.2 %	0.3 %	0.2 %	0.3 %		
Electric Utilities	0.2 %	0.3 %	0.2 %	0.3 %		
Airlines	0.2 %	—%	0.2 %	—%		
Total	100.0%	100.0%	100.0%	100.0%		

### Note 4 — Borrowings

As of March 31, 2015, the Company had fully drawn the borrowing capacity of a \$105.0 million senior secured revolving credit facility (the "Syndicated Credit Facility") with Capital One, National Association ("Capital One"), as the administrative agent, and with Capital One and other financial institutions as lenders. Additionally, as of March 31, 2015 the Company's wholly-owned Structured Subsidiary, HMS Funding I LLC, a Delaware limited liability company ("HMS Funding") had borrowings of \$159.0 million outstanding on a \$200.0 million credit agreement (the "HMS Funding Facility") among HMS Funding, as borrower, the Company, as equityholder and servicer, Deutsche Bank AG, New York Branch ("Deutsche Bank"), as administrative agent and, with other financial institutions, as lenders, and U.S. Bank National Association, as collateral agent and collateral custodian. The Company estimated that the outstanding borrowings approximated fair value.

### Note 5 - Financial Highlights

The following is a schedule of financial highlights of the Company for the three months ended March 31, 2015 and the three months ended March 31, 2014.

Per Share Data:	Months Ended arch 31, 2015	e Months Ended (arch 31, 2014
Net asset value at beginning of period	\$ 8.40	\$ 8.91
Net realized income (1) (2)	0.18	0.12
Net unrealized appreciation (depreciation) (1) (2)	 0.10	 0.03
Net increase (decrease) in net assets resulting from operations	0.28	0.15
Stockholder distributions (1) (3)	(0.17)	(0.17)
Issuance of common stock above (below) net asset value(4), net of offering costs (1)	0.06	(0.03)
Other (5)	 _	_
Net asset value at end of the period	\$ 8.57	\$ 8.86
Shares outstanding at end of period	41,153,325	9,373,983
Weighted average shares outstanding	36,265,941	7,388,639

- (1)Based on weighted average number of shares of common stock outstanding for the
- (2)Change in net realized income and net unrealized appreciation (depreciation) from investments can change significantly from period to period.
- (3)The stockholder distributions represent the stockholder distributions declared for the period.
- (4)The continuous issuance of shares of common stock may cause an incremental increase in net asset value per share due to the sale of shares at the then prevailing public offering price in excess of net asset value per share on each subscription closing date. The per share data was derived by computing (i) the sum of (A) the number of shares issued in connection with subscriptions and/or distribution reinvestment on each share transaction date times (B) the differences between the net proceeds per share and the net asset value per share on each share transaction date, divided by (ii) the weighted average shares of common stock outstanding for the period.
- (5)Includes the impact of the different share amounts as a result of calculating certain per share data based on the weighted average basic shares outstanding during the period and certain per share data based on the shares outstanding as of a period end or transaction date.

		Months Ended arch 31, 2015		ree Months Ended March 31, 2014
		cept perce	entages)	
Net asset value at end of period	\$	352,480	\$	83,080
Average net assets	\$	306,272	\$	65,579
Average Credit Facility borrowings	\$	223,432	\$	20,750
Ratios to average net assets:				
Ratio of total expenses to average net assets(1)		1.78 %		1.28 %
Ratio of total expenses, excluding interest expense, to average net assets(1)		1.14%		0.97 %
Ratio of net investment income to average net assets		2.07 %		1.26 %
Portfolio turnover ratio		4.25 %		15.33 %
Total return (2)		4.05 %		1.35 %

<sup>(1)</sup>For the three months ended March 31, 2015 and the three months ended March 31, 2014, the Advisers waived base management fees of \$0 and \$303,000, respectively, subordinated incentive fees of \$358,000 and \$0, respectively, capital gains incentive fees of \$0 and \$0, respectively, administrative services expenses of \$437,000 and \$329,000, respectively, and made an expense support payment to the Company of \$0 and \$0, respectively. The ratio is calculated by reducing the expenses to reflect the waiver of expenses and reimbursement of administrative services and to reflect the reduction of expenses for expense support provided by the Adviser in both periods presented. See Note 9-Related Party Transactions and Arrangements for further discussion of fee waivers and expense support provided by the Advisers.

### Note 6 - Stockholder Distributions

The following table reflects the cash distributions per share that the Company has declared on its common stock during the three months ended March 31, 2015 (in thousands except per share amounts).

		ons		
For the Period Ended		Per Share		Amount
Three months ended March 31, 2015	\$	0.17	\$	6,260

The following table reflects the cash distributions per share that the Company has declared on its common stock during the three months ended March 31, 2014 (in thousands except per share amounts).

		Distributions				
For the Period Ended	_	Per Share		Amount		
Three months ended March 31, 2014	<u> </u>	0.17	\$	1,276		

On March 24, 2015, with the authorization of the Company's board of directors, the Company declared distributions to its stockholders for the period of April 2015 through June 2015. These distributions have been, or will be, calculated based on stockholders of record each day from April 1, 2015 through June 30, 2015 in an amount equal to \$0.00191781 per share, per day. Distributions are paid on the first business day following the completion of each month to which they relate.

The Company has adopted an "opt in" distribution reinvestment plan for its stockholders. As a result, if the Company makes a distribution, its stockholders will receive distributions in cash unless they specifically "opt in" to the distribution reinvestment plan so as to have their cash distributions reinvested in additional shares of the Company's common stock.

<sup>(2)</sup>Total return is calculated on the change in net asset value per share and stockholder distributions declared per share over the reporting period.

The following table reflects the sources of the cash distributions that the Company declared and, in some instances, paid on its common stock during the three months ended March 31, 2015 and March 31, 2014.

	Thre	e Months End	ed March 31, 2015	Three Months Ended March 31, 2014						
	(in thousands, except percentages)									
Source of Distribution	Distribution Amount		Percentage	Distribution Amount		Percentage				
Net realized income from operations (net of waiver of base management and incentive fees and expense support payment from Adviser)	\$	5,989	96%	\$	590	46%				
Waiver of base management and incentive fees		271	4%		303	24%				
Other sources		_	-%		383	30%				
Total	\$	6,260	100%	\$	1,276	100%				

The Company may fund its cash distributions from all sources of funds legally available, including Offering proceeds, borrowings, net investment income from operations, capital gains proceeds from the sale of assets, non-capital gains proceeds from the sale of assets, dividends or other distributions paid to it on account of preferred and common equity investments in portfolio companies, fee and expense waivers from its Advisers, and expense support payments from the Adviser. The Company has not established limits on the amount of funds that the Company may use from legally available sources to make distributions. The Company expects that for the foreseeable future, a portion of the distributions will be paid from sources other than net realized income from operations, which may include Offering proceeds, borrowings, fee and expense waivers from its Advisers and support payments from the Adviser. See Note 9 - Related Party Transactions and Arrangements - Advisory Agreements and Conditional Fee Waiver.

The Company's distributions may exceed its earnings, especially during the period before it has substantially invested the proceeds from the Offering. As a result, a portion of the distributions it makes may represent a return of capital for U.S. federal income tax purposes. The timing and amount of any future distributions to stockholders are subject to applicable legal restrictions and the sole discretion of the Company's board of directors.

### Note 7 - Taxable Income

The Company has elected to be treated for U.S. federal income tax purposes as a RIC. As a RIC, the Company generally will not pay corporate-level U.S. federal income taxes on net ordinary income or capital gains that the Company distributes to its stockholders from taxable earnings and profits as distributions. The Company must generally distribute at least 90% of its investment company taxable income to maintain its RIC status. As a part of maintaining its RIC status, undistributed taxable income (subject to a 4% excise tax) pertaining to a given taxable year may be distributed up to 12 months subsequent to the end of that taxable year, provided such distributions are declared prior to the filing of the federal income tax return for the applicable year. In order to avoid this excise tax, the Company needs to distribute, during each calendar year an amount at least equal to the sum of (1) 98.0% of its net ordinary income for the calendar year, (2) 98.2% of its capital gain in excess of capital loss for the calendar year and (3) any net ordinary income and net capital gain for the preceding year that was not distributed during such year and on which the Company paid no U.S. federal income tax.

The Company has formed a wholly owned subsidiary, HMS Equity Holding, LLC, which has elected to be a taxable entity (the "Taxable Subsidiary"). The Taxable Subsidiary holds equity investments in portfolio companies which are "pass through" entities for tax purposes. The Taxable Subsidiary is consolidated for U.S. GAAP reporting purposes, and the portfolio investments held by it are included in the consolidated financial statements as portfolio investments recorded at fair value. The Taxable Subsidiary permits the Company to comply with the RIC income requirements contained in the RIC tax provisions of the Code. The Taxable Subsidiary is not consolidated with the Company for income tax purposes and may generate income tax expense, or benefit, and the related tax assets and liabilities, as a result of its ownership of certain portfolio investments. This income tax expense, or benefit, if any, and the related tax assets and liabilities, are reflected in the Company's consolidated financial statements.

Listed below is a reconciliation of "Net increase in net assets resulting from operations" to taxable income and to total distributions declared to common stockholders for the three months ended March 31, 2015 and 2014 (in thousands).

		Three Months Ended March 31, 2015		Three Months Ended March 31, 2014	
Net increase in net assets resulting from operations	\$	10,187	\$	1,122	
Net change in unrealized appreciation		(3,840)		(228)	
Income tax provision		6		(4)	
Pre-tax book (income) loss not consolidated for tax purposes		10		_	
Book income and tax income differences, including debt origination, structuring fees, dividends, realized gains and changes in estimates		(136)		_	
Estimated taxable income (1)		6,227		890	
Taxable income earned in prior year and carried forward for distribution in current year		143		8	
Taxable income earned prior to period end and carried forward for distribution next period		(2,463)		(143)	
Dividend accrued as of period end and paid in the following period		2,353		521	
Total distributions accrued or paid to common stockholders	\$	6,260	\$	1,276	

(1) The Company's taxable income for each period is an estimate and will not be finally determined until the company files its tax return for each year. Therefore, the final taxable income, and the taxable income earned in each period and carried forward for distribution in the following period, may be different than this estimate.

The income tax expense, or benefit, and the related tax assets and liabilities generated by the Taxable Subsidiary, if any, are reflected in the Company's Consolidated Statement of Operations. For the three months ended March 31, 2015 and 2014, the Company recognized a net income tax provision of \$6,000 and \$(4,000), respectively, related to deferred taxes of \$3,000 and \$0 respectively, and other taxes of \$3,000 and \$(4,000), respectively. For the three months ended March 31, 2015 and 2014, the other taxes include \$0 and \$1,000, respectively, related to an accrual for excise tax on the Company's estimated spillover taxable income and \$3,000 and \$(5,000), respectively, related to accruals for state and other taxes.

The net deferred tax asset at March 31, 2014 and December 31, 2013 was \$1,000 and \$0, respectively, primarily related to basis differences of portfolio investments held by the Taxable Subsidiary which are "pass through" entities for tax purposes and \$0 net loss carryforwards from historical realized losses on portfolio investments held by the Taxable Subsidiary,

Ordinary distributions from a RIC do not qualify for the reduced tax rate plus a 3.8% Medicare surtax, if applicable, on dividend income from domestic corporations and qualified foreign corporations, except to the extent that the RIC received the income in the form of qualifying dividends from domestic corporations and qualified foreign corporations. The tax attributes for distributions will generally include both ordinary income and capital gains but may also include qualified dividends or return of capital.

The determination of the tax attributes of the Company's distributions is made annually at the end of the Company's taxable year based upon the Company's taxable income for the full year and distributions paid for the full year. Therefore, a determination made on an interim basis may not be representative of the actual tax attributes of distributions for a full year. The actual tax characteristics of distributions to stockholders will be reported to stockholders annually on a Form 1099-DIV.

#### Note 8 - Supplemental Cash Flow Disclosures

Listed below are the supplemental cash flow disclosures for the three months ended March 31, 2015 and March 31, 2014 (in thousands):

Supplemental Disclosure of Cash Flow Information	]	Three Months Ended March 31, 2015	Three Months Ended March 31, 2014		
Cash paid for interest	\$	1,749	\$	173	
Cash paid for income taxes	\$	9	\$	1	
Supplemental Disclosure of Non-Cash Flow Information					
Stockholder distributions declared and unpaid	\$	2,353	\$	521	
Stockholder distributions reinvested	\$	2,884	\$	419	
Change in unpaid deferred offering costs	\$	921	\$	(114)	
Unpaid deferred financing costs	\$	_	\$	94	

#### Note 9 — Related Party Transactions and Arrangements

Advisory Agreements and Conditional Fee Waiver

On May 31, 2012, the Company and the Advisers entered into a conditional fee waiver agreement and subsequent amendments, pursuant to which, for a period from June 4, 2012 to December 31, 2013, the Advisers could waive all fees upon the occurrence of any event that, in the Advisers' sole discretion, is deemed necessary, including, but neither limited to nor automatically triggered by, our estimate that a distribution declared and payable to the Company's stockholders during the fee waiver period represents, or would represent when paid, a return of capital for U.S. federal income tax purposes. The Company refers to this conditional fee waiver agreement, as amended from time to time, as the "Conditional Fee Waiver Agreement." Further, the agreement contains a clause which states that at the sole and absolute discretion of the board of directors, in future periods, previously waived fees may be paid to the Advisers if and only to the extent that the cumulative net increase in net assets resulting from operations exceeds the amount of cumulative distributions paid to stockholders. The previously waived fees are potentially subject to repayment by us, if at all, within a period not to exceed three years from the date of each respective fee waiver.

On December 30, 2013, the Company and the Advisers agreed to an amendment to the Conditional Fee Waiver Agreement which extended the term of the fee waiver with respect to the Adviser through December 31, 2014. The terms of the fee waiver were not extended with respect to the Sub-Adviser, whose waiver expired on December 31, 2013, (except with respect to a subordinated incentive fee on income payable for the period October 1, 2014 to December 31, 2014 which the Sub-Adviser has agreed to waive).

On April 15, 2015, the Company and the Advisers agreed to a further amendment (the "Fee Waiver Amendment") to the Conditional Fee Waiver Agreement. Under the Fee Waiver Amendment, the Advisers have agreed to extend the term of the fee waiver with respect to our Adviser through December 31, 2015. The terms of the fee waiver were not extended with respect to the Sub-Adviser (except for the subordinated incentive fee on income for the period January 1, 2015 to March 31, 2015, which the Sub-Adviser has agreed to waive). The Adviser has no obligation to waive fees pursuant to the Conditional Fee Waiver Agreement after December 31, 2015, unless the fee waiver period is further extended.

Reimbursement of previously waived fees will only be permitted with the approval of the board of directors and if the operating expense ratio is equal to or less than the operating expense ratio at the time the corresponding fees were waived and if the annualized rate of regular cash distributions to stockholders is equal to or greater than the annualized rate of the regular cash distributions at the time the corresponding fees were waived.

In a separate agreement between the Adviser and the Sub-Adviser dated April 15, 2015 and effective January 1, 2015, the Sub-Adviser agreed to conditionally reimburse the Adviser for fifty percent of the fees waived each quarter in 2015, up to \$200,000 in total waived fees per quarter. If the total amount conditionally reimbursed by the Sub-Adviser in 2015 is less than both (i) fifty percent of the fees waived by the Adviser for 2015 excluding any previously reimbursed amounts and (ii) \$400,000, then the Sub-Adviser shall reimburse the Adviser, in connection with the payment of management fees to the Sub-Adviser for the fourth quarter of 2015, the difference between (A) fifty percent of the fees waived by the Adviser for 2015 excluding any previously reimbursed amounts minus (B) any amounts conditionally reimbursed by the Sub-Adviser in 2015, up to a maximum of \$400,000 of total conditional reimbursements by the Sub-Adviser.

For the three months ended March 31, 2015 and 2014, the Company incurred base management fees of approximately \$3.0 million and \$606,000, respectively, and the Advisers waived base management fees of \$0 and \$303,000, respectively. Accordingly, net of waivers, the Company paid base management fees of approximately \$3.0 million for the three months ended March 31, 2015 and paid base management fees of approximately \$303,000 for the three months ended March 31, 2014. For the three months ended March 31, 2015 and 2014, the Company incurred capital gains incentive fees of \$0 and \$0, respectively, and subordinated incentive fees on income of \$358,000 and \$0, respectively. For the three months ended March 31, 2015 and 2014, the Advisers waived capital gains incentive fees of \$0 and \$0, respectively, and subordinated incentive fees on income of \$358,000 and \$0, respectively. For the three months ended March 31, 2015 and 2014, the Company did not record an accrual for any previously waived fees. Any future reimbursement of previously waived fees to the Advisers will not be accrued until the reimbursement of the waived fees becomes probable and estimable, which will be upon approval of the Company's board of directors.

Pursuant to the Advisory Agreement and Sub-Advisory Agreement, the Company is required to pay or reimburse the Advisers for administrative services expenses, which include all costs and expenses related to the day-to-day administration and management not related to advisory services. For the three months ended March 31, 2015 and 2014, the Company incurred, and the Advisers waived the reimbursement of, administrative services expenses of \$437,000 and \$329,000, respectively. The Advisers have agreed to waive the reimbursement of administrative service expenses is not subject to future reimbursement.

On November 11, 2013, the Company entered into an Expense Support and Conditional Reimbursement Agreement (the "2013 Expense Reimbursement Agreement"). On April 15, 2015, the Company and the Adviser agreed to an amendment to the 2013 Expense Reimbursement Agreement (the "2013 Expense Reimbursement Amendment"). Under the 2013 Expense Reimbursement Amendment, reimbursement of Expense Support Payments made under the 2013 Expense Reimbursement Agreement shall be made in accordance with and subject to the provisions of the Fee Waiver Amendment. All other terms of the 2013 Expense Reimbursement Agreement remain unchanged.

On December 30, 2013, the Company and the Adviser agreed to an Expense Support and Conditional Reimbursement Agreement, which was subsequently amended on March 31, 2014, June 30, 2014 and September 30, 2014 (as amended, the "2014 Expense Reimbursement Agreement"). On April 15, 2015, the Company and the Adviser agreed to a further amendment to the 2014 Expense Reimbursement Agreement, or "Fourth Amendment". Under the Fourth Amendment, which is effective December 31, 2014, reimbursement of Expense Support Payments made under the 2014 Expense Reimbursement Agreement shall be made in accordance with and subject to the Fee Waiver Amendment. All other terms of the 2014 Expense Reimbursement Agreement remain unchanged. There is currently no agreement in place for the Adviser to provide Expense Support to the Company after December 31, 2014.

The table below presents the fees and expenses waived by the Advisers and the timing of potential reimbursement of waived fees. Previously waived fees will only be reimbursed with the approval of the Company's board of directors and if the "operating expense ratio" (as described in footnote 4 to the table below) is equal to or less than the Company's operating expense ratio at the time the corresponding fees were waived and if the annualized rate of the Company's regular cash distributions to stockholders is equal to or greater than the annualized rate of the Company's regular cash distributions at the time the corresponding fees were waived.

Period Ended	Amount of Fee Waivers and Expense Support Payments (in thousands) <sup>(1)</sup>	Expiration of the Advisers' Right to Receive Reimbursement of Previously Waived Fees and Expense Support Payments <sup>(2)</sup>	Amount of Administrative Expense Waivers (in thousands) <sup>(3)</sup>	Operating Expense Ratio as of the Date of the Fee Waivers <sup>(4)</sup>	Annualized Distribution Rate as of the Date of the Fee Waivers <sup>(5)</sup>
June 30, 2012	\$49	June 30, 2015	\$25	1.35%	7.00%
September 30, 2012	\$152	September 30, 2015	\$129	1.97%	7.00%
December 31, 2012	\$157	December 31, 2015	\$284	2.96%	7.00%
March 31, 2013	\$84	March 31, 2016	\$233	1.86%	7.00%
June 30, 2013	\$118	June 30, 2016	\$222	1.36%	7.00%
September 30, 2013	\$268	September 30, 2016	\$234	1.22%	7.00%
December 31, 2013	\$467	December 31, 2016	\$329	0.49%	7.00%
March 31, 2014	\$303	March 31, 2017	\$329	1.28%	7.00%
June 30, 2014	\$551	June 30, 2017	\$385	1.28%	7.00%
September 30, 2014	\$1,149	September 30, 2017	\$371	1.23%	7.00%
December 31, 2014	\$599	December 31, 2017	\$412	1.70%	7.00%
March 31, 2015	\$358	March 31, 2017	\$437	1.78%	7.18%

<sup>(1)</sup>Fees waived pursuant to the Conditional Fee Waiver Agreement and Expense Support Payments pursuant to the 2013 and 2014 Expense Reimbursement Agreements.

- (2)Subject to the approval of the Company's board of directors, in future periods, previously waived fees may be paid to the Advisers, if the Company's cumulative net increase in net assets resulting from operations exceeds the amount of cumulative distributions paid to stockholders. The previously waived fees are potentially subject to repayment by the Company, if at all, within a period not to exceed three years from the date of each respective fee waiver. To date, none of the previously waived fees and Expense Support Payments have been approved for reimbursement by the Company's board of directors.
- (3)The Advisers have agreed to permanently waive reimbursement by the Company of administrative expenses through June 30, 2015. The administrative expenses are waived on a quarterly basis and are not eligible for future reimbursement from the Company to the Advisers.
- (4)The "Operating Expense Ratio" is calculated on a quarterly basis as a percentage of average net assets and includes all expenses borne by the Company, except for base management and incentive fees and administrative expenses waived by the Advisers and organizational and offering expenses. For the quarter ended December 31, 2013, expenses have been reduced by \$153,000, the amount of the Expense Support Payment received in 2013 from the Adviser. For the quarter ended September 30, 2014, expenses have been reduced by \$328,000, which Expense Support Payment was received from the Adviser on October 30, 2014.
- (5)"Annualized Distribution Rate" equals \$0.00191781 per share, per day. "Annualized Distribution Rate" does not include the special stock dividend paid to stockholders on September 14, 2012.

As of March 31, 2015 and March 31, 2014, the Adviser and Sub-Adviser have incurred approximately \$7.4 million and \$6.8 million, respectively, of Offering costs on the Company's behalf. On May 31, 2012, the Company recorded a due to affiliate liability and capitalized the deferred Offering costs as it is expected that the Company will raise sufficient capital that it will be required to reimburse the Advisers for these costs. As of March 31, 2015, the balance of the due to affiliate liability was \$1.5 million. On a regular basis, management reviews capital raise projections to evaluate the likelihood of the capital raise reaching a level that would require the Company to reimburse the Advisers for the Offering costs incurred on the Company's behalf. Based on the \$7.4 million of offering costs incurred by the Advisers through March 31, 2015, the Company would have to raise approximately \$493.3 million to be obligated to reimburse the Advisers for all of these costs. Commencing with the Company's initial closing, which occurred on September 17, 2012, and continuing with every closing thereafter, 1.5% of the proceeds of such closings will be amortized as a charge to additional paid in capital and a reduction of deferred Offering costs, until such asset is fully amortized. As of March 31, 2015, approximately \$5.9 million has been amortized. The Company expects to reimburse the Advisers for such costs incurred on its behalf on a monthly basis up to a maximum aggregate amount of 1.5% of the gross Offering proceeds.

The table below outlines fees incurred and expense reimbursements payable to Hines, Main Street and their affiliates for the three months ended March 31, 2015 and 2014 and amounts unpaid as of March 31, 2015 and December 31, 2014 (in thousands).

	Incurred				Unpaid as of			
		Three Months Ended March 31,						
Type and Recipient		2015		2014	]	March 31, 2015	De	cember 31, 2014
Base Management Fees (1) - the Adviser, Sub-Adviser	\$	3,007	\$	303	\$	3,007	\$	2,080
Incentive Fees on Income (1) - the Adviser, Sub-Adviser		_		_		_		_
Capital Gains Incentive Fee (1) - the Adviser, Sub-Adviser		_		_		_		_
Offering Costs - the Adviser, Sub-Adviser		555		481		1,467		2,388
Expense Support from Adviser		_		_		_		_
Other (2) - the Adviser		65		115		14		62
Selling Commissions - Dealer Manager		6,038		2,396		1		_
Dealer Manager Fee - Dealer Manager		2,619		1,163		(19)		_
Due to Affiliates					\$	4,470	\$	4,530

(1)Net of amounts waived by the Adviser and Sub-

Adviser.

(2)Includes amounts the Adviser paid on behalf of the Company such as general and administrative services expenses.

## $Note \ 10-Share \ Repurchase \ Plan$

Since inception of the share repurchase program, the Company funded the repurchase of \$451,000 in shares. For the three months ended March 31, 2015 and 2014, the Company funded \$289,000 and \$15,000, respectively, for shares tendered for repurchase under the plan approved by the board of directors. Since inception of the share repurchase program, the Company has funded all redemption requests validly tendered and not withdrawn.

#### Note 11 - Commitments and Contingencies

At March 31, 2015, the Company had a total of approximately \$24.4 million in outstanding commitments comprised of (i) seven commitments to fund revolving loans that had not been fully drawn or term loans that had not been funded and (ii) two capital commitment that had not been fully called. At December 31, 2014, the Company had \$6.4 million in outstanding commitments comprised of (i) four commitments to fund revolving loans that had not been fully drawn or term loans that had not been funded and (ii) one capital commitment that had not been fully called.

	Commitments and Contingencies	
	(in thousands)	
	March 31, 2015	
<b>Unfunded Loan Commitments</b>		
Arcus Hunting, LLC	\$	1,453
Datacom, LLC	1	1,300
Guerdon Modular Holdings, Inc.		400
Minute Key, Inc.		800
Mystic Logistics, Inc.		200
Parq Holdings, LP		1,274
Volusion, LLC	3	3,000
<b>Unfunded Capital Commitments</b>		
Brightwood Capital Fund III, LP		3,500
Freeport First Lien Loan Fund III, LP	12	2,500
Total	\$ 24	1,427

#### Note 12 - Subsequent Events

From April 1, 2015 through April 30, 2015, the Company has raised approximately \$32.6 million in the public offering. During this period, the Company has funded approximately \$97.2 million in investments and received proceeds from repayments and dispositions of approximately \$12.3 million.

On May 1, 2015, the Company increased its public offering price from \$9.75 per share to \$9.90 per share. The increase in the public offering price was effective as of the Company's May 7, 2015 weekly closing. In accordance with the Company's share pricing policy, its board of directors determined that an increase in the public offering price per share was warranted following an increase in the Company's estimated net asset value per share in order to ensure that the Company's net asset value per share does not exceed its net offering price per share. As a result of the increase in the Company's public offering price per share, the maximum combined sales commission and dealer manager fee per share and the net proceeds per share were correspondingly increased from \$0.97 to \$0.99 and \$8.78 to \$8.91, respectively.

On May 5, 2015, the Company's wholly-owned Structured Subsidiary, the Company, Deutsche Bank and the Collateral Agent entered into the Fourth Amendment to the HMS Funding Facility increasing the borrowing capacity to \$225 million. No other terms or conditions were modified as a result of this agreement.

On May 11, 2015, the Company filed a tender offer statement on Schedule TO with the SEC, to commence an offer by the Company to purchase, as approved by its board of directors, 578,584.51 shares of the Company's issued and outstanding common stock, par value \$0.001 per share. The offer is for cash at a purchase price equal to the net asset value per share to be determined within 48 hours of the repurchase date.

#### Report of Independent Registered Public Accounting Firm

Board of Directors and Stockholders HMS Income Fund, Inc.

We have audited the accompanying consolidated balance sheets of HMS Income Fund, Inc. (a Maryland corporation) and subsidiaries (the "Company"), including the schedule of investments, as of December 31, 2014 and 2013, and the related consolidated statements of operations, changes in net assets, and cash flows for each of the three years in the period ended December 31, 2014 and the financial highlights (see Note 5) for each of the three years in the period ended December 31, 2014 and the period from inception (November 22, 2011) to December 31, 2011. These financial statements and financial highlights are the responsibility of the Company's management. Our responsibility is to express an opinion on these financial statements and financial highlights based on our audits.

We conducted our audits in accordance with the standards of the Public Company Accounting Oversight Board (United States). Those standards require that we plan and perform the audit to obtain reasonable assurance about whether the financial statements are free of material misstatement. We were not engaged to perform an audit of the Company's internal control over financial reporting. Our audits included consideration of internal control over financial reporting as a basis for designing audit procedures that are appropriate in the circumstances, but not for the purpose of expressing an opinion on the effectiveness of the Company's internal control over financial reporting. Accordingly, we express no such opinion. An audit also includes examining, on a test basis, evidence supporting the amounts and disclosures in the financial statements, assessing the accounting principles used and significant estimates made by management, as well as evaluating the overall financial statement presentation. Our procedures included verification by confirmation of securities as of December 31, 2014 and 2013, by correspondence with the portfolio companies and custodians, or by other appropriate auditing procedures where replies were not received. We believe that our audits provide a reasonable basis for our opinion.

In our opinion, the consolidated financial statements and financial highlights referred to above present fairly, in all material respects, the financial position of HMS Income Fund, Inc. and subsidiaries as of December 31, 2014 and 2013, and the results of their operations and their cash flows for each of the three years in the period ended December 31, 2014 and the financial highlights for each of the three years in the period ended December 31, 2014 and the period from inception (November 22, 2011) to December 31, 2011 in conformity with accounting principles generally accepted in the United States of America.

/s/ GRANT THORNTON LLP

Houston, Texas March 3, 2015

# HMS Income Fund, Inc. Consolidated Balance Sheets (in thousands, except share and per share amounts)

	Dece	mber 31, 2014	December 31, 2013		
ASSETS					
Portfolio investments at fair value:					
Non-Control/Non-Affiliate investments (amortized cost: \$465,663 and \$66,410 as of December 31, 2014 and December 31, 2013, respectively)	\$	451,917	\$	66,882	
Affiliate investments (amortized cost: \$7,420 and zero as of December 31, 2014 and December 31, 2013, respectively)		7,424		_	
Control investments (amortized cost: \$14,521 and zero as of December 31, 2014 and December 31, 2013, respectively)		14,521		_	
Total portfolio investments (amortized cost: \$487,604 and \$66,410 as of December 31, 2014 and December 31, 2013, respectively)		473,862		66,882	
Cash and cash equivalents		19,868		6,356	
Interest receivable		4,328		399	
Receivable for securities sold		3,014		_	
Prepaid and other assets		338		109	
Due from Main Street Capital Corporation		_		19	
Deferred offering costs (net of accumulated amortization of \$4,428 and \$631 as of December 31, 2014 and December 31, 2013, respectively)		2,388		3,688	
Deferred financing costs (net of accumulated amortization of \$582 and \$144 as of December 31, 2014 and December 31, 2013, respectively)		2,426		168	
Total assets	\$	506,224	\$	77,621	
LIABILITIES					
Accounts payable and other liabilities	\$	246	\$	71	
Payable for unsettled trades		6,249		2,608	
Stockholder distributions payable		1,760		295	
Due to affiliates		4,530		3,771	
Payable for securities purchased		50,512		8,799	
Notes payable		182,864		14,000	
Total liabilities	-	246,161		29,544	
		., ., .			
Commitments and Contingencies (Note 11)					
NET ASSETS					
Common stock, \$.001 par value; 150,000,000 shares authorized, 30,967,120 and 5,396,967 issued and outstanding as of December 31, 2014 and December 31, 2013, respectively	• •	31		5	
Additional paid in capital		273,774		47,600	
Accumulated net realized gain on investment, net of stockholder distributions				_	
Net unrealized appreciation (depreciation)		(13,742)		472	
Total net assets		260,063		48,077	
				.,	
Total liabilities and net assets	\$	506,224	\$	77,621	
Net asset value per share	\$	8.40	\$	8.91	

See notes to the financial statements.

# HMS Income Fund, Inc. Consolidated Statements of Operations (in thousands, except shares and per share and per unit amounts)

		Year Ended Year Ended December 31, 2014 December 31, 2013				Year Ended December 31, 2012		
INVESTMENT INCOME		_						
Interest income								
Non-Control/Non-Affiliate investments	\$	19,013	\$	2,758	\$	1,238		
Affiliate investments		170		_		635		
Control investments		30		_		_		
Total interest income		19,213		2,758		1,873		
EXPENSES								
Interest expense		3,325		419		316		
Base management and incentive fees		6,029		784		358		
Administrative services expenses		1,497		1,018		438		
Professional fees		478		361		201		
Insurance		191		186		108		
Other general and administrative		595		240		114		
Expenses before fee and expense waivers	-	12,115		3,008		1,535		
Waiver of management and incentive fees		(2,274)		(784)		(358)		
Waiver of administrative services expenses		(1,497)		(1,018)		(438)		
Expense support payment from Adviser		(328)		(153)		_		
Total expenses, net of fee and expense waivers		8,016		1,053		739		
NET INVESTMENT INCOME		11,197		1,705		1,134		
NET REALIZED GAIN FROM INVESTMENTS  Non-Control/Non-Affiliate investments  Affiliate investments		20		27 —		2 12		
Control investments		_		_		_		
Total realized gain from investments		20	_	27	_	14		
NET REALIZED INCOME		11,217		1,732		1,148		
NET UNREALIZED APPRECIATION (DEPRECIATION)								
Non-Control/Non-Affiliate investments		(14,220)		421		62		
Affiliate investments		6		_		25		
Control investments						_		
Total net unrealized appreciation (depreciation)		(14,214)		421		87		
NET INCREASE (DECREASE) IN NET ASSETS RESULTING FROM	Ф.	(2.007.)	e.	2.152	e.	1 225		
OPERATIONS	\$	(2,997)	\$	2,153	\$	1,235		
NET INVESTMENT INCOME PER SHARE/UNIT – BASIC AND DILUTED	\$	0.70	\$	0.64	\$	0.99		
NET REALIZED INCOME PER SHARE/UNIT – BASIC AND DILUTED	\$	0.70	\$	0.65	\$	1.00		
NET INCREASE (DECREASE) IN NET ASSETS RESULTING FROM OPERATIONS PER SHARE/UNIT – BASIC AND DILUTED	\$	(0.19)	\$	0.81	\$	1.08		
DISTRIBUTIONS DECLARED PER SHARE/UNIT	\$	0.70	\$	0.70	\$	0.94		
WEIGHTED AVERAGE SHARES/UNITS OUTSTANDING - BASIC AND	_		_			• • •		
DILUTED		16,022,853	_	2,648,689	_	1,151,554		

 $See\ notes\ to\ the\ financial\ statements.$ 

# HMS Income Fund, Inc. Consolidated Statements of Changes in Net Assets (in thousands, except number of shares)

_	Members Interes		Common	Stock											
	Number of Units	Par Value	Number of Shares	Par Valu		Additional Paid-In Capital	Accumulated Net Investment Income, Net of Stockholder Distributions		Accumulated Net Realized Gain	Oth	er Sources		Jnrealized oreciation		al Net
Balance at December 31, 2011	1,111,111	\$ 1		\$ -	_	\$ 9,999	\$ 56	\$	_	\$	_	\$	(36)	\$ 1	10,020
Merger transaction - May 31, 2012	(1,111,111)	(1)	1,123,157		1	_	_		_		_		_		_
Issuance of common stock due to stock dividend	_	_	25,274	_	_	_	_		_		_		_		_
Issuance of common stock	_	_	141,041	-	_	1,379	_		_		_		_		1,379
Selling commissions and dealer manager fees	_	_	_	-	_	(109)	_		_		_		_		(109)
Offering costs	_	_	_	-	_	(21)	_		_		_		_		(21)
Stockholder distributions declared	_	_	_	-	_	_	(1,081)		_		_		_		(1,081)
Net increase in net assets resulting from operations	_	_	_	_	_	_	1,134		14		_		87		1,235
Balance at December 31, 2012	_	s —	1,289,472	\$	1	\$ 11,248	\$ 109	\$	14	\$		\$	51	\$	11,423
Issuance of common stock	_	_	4,107,495		4	40,692	_		_		_		_	4	10,696
Redemption of common stock	_	_	_	_	_	(4)	_		_		_		_		(4)
Selling commissions and dealer manager fees	_	_	_	_	_	(3,726)	_		_		_		_		(3,726)
Offering costs	_	_	_	-	_	(610)	_		_		_		_		(610)
Stockholder distributions declared	_	_	_	_		_	(1,814)		(41)		_		_		(1,855)
Net increase in net assets resulting from operations	_	_	_	-	_	_	1,705		27		_		421		2,153
Balance at December 31, 2013	_	s —	5,396,967	\$	5	\$ 47,600	s —	\$	_	\$	_	\$	472	\$ 4	18,077
Issuance of common stock	_	_	25,588,411	2	26	253,104	_		_		_		_	25	53,130
Redemption of common stock	_	_	(18,258)	_	_	(158)	_		_		_		_		(158)
Selling commissions and dealer manager fees	_	_	_	_	_	(22,975)	_		_		_		_	(2	22,975)
Offering costs	_	_	_	-	_	(3,797)	_		_		_		_		(3,797)
Stockholder distributions declared	_	_	_	-	_	_	(11,197)		(20)		_		_	(1	1,217)
Net increase (decrease) in net assets resulting from operations							11,197		20				(14,214)		(2,997)
Balance at December 31, 2014		<u> </u>	30,967,120	\$ 3	31	\$ 273,774	\$ —	\$		\$		\$	(13,742)		60,063
21, 2017			,,				<u> </u>	Ť				_	( -,)		.,

See notes to the financial statements.

#### HMS Income Fund, Inc. Consolidated Statements of Cash Flows (in thousands)

	Year l	Ended December 31, 2014	Year Ended ember 31, 2013		Year Ended December 31, 2012
CASH FLOWS FROM OPERATING ACTIVITIES					
Net increase (decrease) in net assets resulting from operations	\$	(2,997)	\$ 2,153	\$	1,235
Adjustments to reconcile net increase in net assets resulting from operations to net cash provided by (used in) operating activities:					
Principal repayments received, proceeds from sales of investments in portfolio companies		96,264	16,627		9,675
Investments in portfolio companies		(477,482)	(57,856)		(9,148)
Net unrealized depreciation (appreciation) of portfolio investments		14,214	(421)		(87)
Net realized (gain) on sale of portfolio investments		(20)	(27)		(14)
Amortization of deferred financing costs		438	94		77
Accretion of unearned income		(1,084)	(194)		(146)
Net payment-in-kind interest accrual		(274)	(80)		(25)
Changes in other assets and liabilities:					
Interest receivable		(3,929)	(341)		(32)
Prepaid and other assets		(128)	(27)		(82)
Due from Main Street Capital Corporation		19	984		(833)
Due to affiliates		5,858	304		268
Accounts payable and other liabilities		165	(43)		96
Payable for unsettled trades		3,641	2,318		290
Net cash provided by (used in) operating activities		(365,315)	(36,509)		1,274
CASH FLOWS FROM FINANCING ACTIVITIES					
Proceeds from issuance of common stock		244,703	39,657		1,379
Redemption of common shares		(158)	(4)		_
Payment of selling commissions and dealer manager fees		(22,975)	(3,732)		(109)
Payment of deferred offering costs		(3,799)	(629)		_
Payment of stockholder distributions		(5,122)	(1,207)		(1,005)
Repayments on notes payable		(152,636)	(14,800)		_
Proceeds from notes payable		321,500	21,800		7,000
Repayments on note payable from Main Street Capital Corporation		_	_		(7,500)
Payment of deferred financing costs		(2,686)	(52)		(149)
Net cash provided by (used in) financing activities		378,827	41,033		(384)
Net increase in cash and cash equivalents		13,512	4,524		890
		,-12	.,. 2 .		3,0
CASH AND CASH EQUIVALENTS AT THE BEGINNING OF THE PERIOD		6,356	1,832		942
The state of the s		-,-20	-,-22	_	,.2
CASH AND CASH EQUIVALENTS AT THE END OF THE PERIOD	\$	19,868	\$ 6,356	\$	1,832
	<u>-</u>		 -3	_	,

See notes to the financial statements.

# HMS Income Fund, Inc. Consolidated Schedule of Investments As of December 31, 2014 (dollars in thousands)

Portfolio Company (1) (3)	<b>Business Description</b>	Type of Investment (2) (3)	Principal (7)	Cost (7)	1	Fair Value
Control Investments (6)						
GRT Rubber Technologies, LLC (8) (10) (13)	Engineered Rubber Product Manufacturer	LIBOR Plus 9.00% (Floor 1.00%), Current Coupon 10.00%, Secured Debt (Maturity - December 19, 2019)	\$ 8,250	\$ 8,08	6 \$	8,086
		Member Units (2,896 shares)		6,43		6,435
				14,52	1	14,521
Subtotal Control Investments (6) (3% of total investments at fair value)				\$ 14,52	1 \$	14,521
Affiliate Investments (4)						
AFG Capital Group, LLC (10) (13)	Provider of Rent-to-Own Financing Solutions and Services	11.00% Secured Debt (Maturity Date -November 7, 2019)	\$ 1,700	\$ 1,59	6 \$	1,596
	golding and get vices	Member Units (46 shares)	1,700	30		300
		Warrants (10 equivalent shares)		6		65
				1,96	1	1,961
Mystic Logistics, Inc. (10) (13)	Logistics and Distribution Services Provider for Large Volume Mailers	12.00% Secured Debt (Maturity Date -August 15, 2019)	2,500	2,42	3	2,427
		Common Stock (1,468 shares)		68	0	680
				3,10	3	3,107
SoftTouch Medical Holdings LLC (8) (10) (13)	Home Provider of Pediatric Durable Medical Equipment	LIBOR Plus 9.00% (Floor 1.00%), Current Coupon 10.00%, Secured Debt (Maturity Date - October 30, 2019)	1,500	1,47		1,471
		Member Units (798 shares)		88		885
				2,35	6	2,356
Subtotal Affiliate Investments (4) (2% of total investments at fair value)				\$ 7,42	0 \$	7,424
Non-Control/Non-Affiliate Investments (5)						
Ability Network Inc. (8)	Health Care Information Technology	LIBOR Plus 5.00% (Floor 1.00%), Current Coupon 6.00%, Secured Debt (Maturity - May 14, 2021)	\$ 4,975	\$ 4.92	3 \$	4,888
Accuvant Finance LLC (8)	Cyber Security Value Added Reseller	Prime Plus 3.75% (Floor 3.25%), Current Coupon 7%, Secured Debt (Maturity - October 22, 2020)	2,861	2,83		2,853
Allflex Holdings III Inc. (8)	Manufacturer of Livestock Identification Products	LIBOR Plus 7.00% (Floor 1.00%), Current Coupon 8.00%, Secured Debt (Maturity - July 19, 2021) (14)	8,422	8,52	9	8,264
AmeriTech College Operations, LLC (10) (13)	For-Profit Nursing and Healthcare College	10.00% Secured Debt, (Maturity - January 31, 2020)	871	87	0	870
AMF Bowling Centers, Inc. (8)	Bowling Alley Operator	LIBOR Plus 6.25% (Floor 1.00%), Current Coupon 7.25%, Secured Debt (Maturity - September 18, 2021)	7,980	7,91	5	7,860
Aptean, Inc. (8)	Enterprise Application Software Provider	LIBOR Plus 4.25% (Floor 1.00%), Current Coupon 5.25%, Secured Debt (Maturity - February 26, 2020)	4,460	4,46	0	4,334
Artel, LLC (8)	Land-Based and Commercial Satellite Provider	LIBOR Plus 6.00% (Floor 1.25%), Current Coupon 7.25%, Secured Debt (Maturity - November 27, 2017)	919	89	9	910
Bioventus, LLC (8) (11)	Production of Orthopedic Healing Products	LIBOR Plus 10.00% (Floor 1.00%), Current Coupon 11.00%, Secured Debt (Maturity - April, 10, 2020) (14)	7,000	6,86	6	6,983
Blackbrush Oil and Gas LP (8) (12)	Oil & Gas Exploration	LIBOR Plus 6.50% (Floor 1.00%), Current Coupon 7.50%, Secured Debt (Maturity - July 30, 2021) (14)	10,085	9,96	6	8,370
Blackhawk Specialty Tools LLC (8)	Oilfield Equipment & Services	LIBOR Plus 5.25% (Floor 1.25%), Current Coupon 6.50%, Secured Debt (Maturity - August 1, 2019)	1,424	1,42		1,403
Blue Bird Body Company (8)	School Bus Manufacturer	LIBOR Plus 5.50% (Floor 1.00%), Current Coupon 6.50%, Secured Debt (Maturity - June 26, 2020)	6,000	5,91	7	5,970
Bluestem Brands, Inc. (8)	Multi-Channel Retailer of General Merchandise	LIBOR Plus 7.50% (Floor 1.00%), Current Coupon 8.50%, Secured Debt (Maturity - November 6, 2020)	7,500	7,20	6	7,237

Portfolio Company (1) (3)	<b>Business Description</b>	Type of Investment (2) (3)	Principal (7)	Cost (7)	Fair Value
Brasa Holdings, Inc. (8) (12)	Upscale Full Service Restaurants	LIBOR Plus 9.50% (Floor 1.5%), Current Coupon 11.00%, Secured Debt (Maturity - January 20, 2020) (14)	10,000	10,100	9,900
Brightwood Capital Fund III, LP (9) (15) (16)	Investment Partnership	LP Interests (Brightwood Capital Fund III, LP) (Fully diluted .57%) (16)		1,575	1,575
Brundage-Bone Concrete Pumping, Inc.	Construction Services Provider	10.38% Secured Bond (Maturity - September 1, 2021) (14)	4,000	4,047	4,090
CAI Software, LLC (10) (13)	Provider of Specialized Enterprise Resource Planning Software	12.00% Secured Debt (Maturity Date - October10, 2019)	1,350	1,311	1,311
		Member Units (16,339 shares)		163	163
			-	1,474	1,474
California Healthcare Medical Billing, Inc. (10) (13)	Outsourced Billing & Revenue Cycle Management	9.00% Secured Debt, (Maturity - October 17, 2016)	750	745	750
Cedar Bay Generation Company LP (8)	Coal-Fired Cogeneration Plant	LIBOR Plus 5.00% (Floor 1.25%), Current Coupon 6.25%, Secured Debt (Maturity - April 23, 2020)	1,446	1,446	1,435
Cengage Learning Acquisitions, Inc. (8) (12)	Provider of Educational Print and Digital Services	LIBOR Plus 6.00% (Floor 1.00%), Current Coupon 7.00%, Secured Debt (Maturity - March 31, 2020)	9,975	9,975	9,896
Charlotte Russe, Inc. (8)	Fast-Fashion Retailer to Young Women	LIBOR Plus 5.50% (Floor 1.25%), Current Coupon 6.75%, Secured Debt (Maturity - May 22, 2019)	5,472	5,472	5,345
Clarius BIGS, LLC (11)	Prints & Advertising Film Financing	15.00% PIK Secured Debt (Maturity - January 5, 2015)	3,297	3,039	1,385
		20.00% PIK Secured Debt (Maturity - January 5, 2015)	1,093	1,001	459
				4,040	1,844
Covenant Surgical Partners, Inc.	Ambulatory Surgical Centers	8.75% Secured Debt (Maturity - August 1, 2019)	5,000	5,000	5,050
CRGT, Inc. (8) (12)	Provider of Custom Software Development	LIBOR Plus 6.50% (Floor 1.00%), Current Coupon 7.50%, Secured Debt (Maturity - December 18, 2020)	10,000	9,800	9,850
CST Industries, Inc. (8)	Storage Tank Manufacturer	LIBOR Plus 6.25% (Floor 1.50%), Current Coupon 7.75%, Secured Debt (Maturity - May 22, 2017)	2,331	2,318	2,308
Datacom, LLC (10) (13)	Technology and Telecommunications Provider	10.50% Secured Debt (Maturity - May 30, 2019)	1,245	1,222	1,222
		Member Units (717 units)		670	670
			_	1,892	1,892
ECP-PF: CT Operations, Inc. (11)	Fitness Club Operator	LIBOR Plus 9.00% (Floor 1.00%), Current Coupon 10.00%, Secured Debt (Maturity - November 26, 2019)	1,875	1,857	1,857
East West Copolymer & Rubber, LLC (10) (13)	Manufacuterer of Synthetic Rubbers	12.00% Secured Debt (Maturity Date - October 17, 2019)	2,400	2,336	2,336
		Warrants (455,820 equivalent shares)	-	10	10
				2,346	2,346
Energy & Exploration Partners, LLC (8) (12)	Oil & Gas Exploration and Production	LIBOR plus 6.75% (Floor 1.00%), Current Coupon 7.75%, Secured Debt (Maturity - January 22, 2019)	7,975	7,033	5,722
e-Rewards, Inc. (8)	Provider of Digital Data Collection	LIBOR Plus 5.00% (Floor 1.00%), Current Coupon 6.00%, Secured Debt (Maturity - October 29, 2018)	5,869	5,855	5,810
FishNet Security, Inc. (8)	Information Technology Value-Added Reseller	LIBOR Plus 5.00% (Floor 1.25%), Current Coupon 6.25%, Secured Debt (Maturity - November 30, 2017)	2,769	2,762	2,769
Flavors Holdings, Inc. (8) (12)	Global Provider of Flavoring and Sweetening Products and Solutions	LIBOR Plus 5.75% (Floor 1.00%), Current Coupon 6.75%, Secured Debt (Maturity - April 3, 2020)	8,888	8,520	8,510
Fram Group Holdings, Inc. (8)	Manufacturer of Automotive Maintenance Products	LIBOR Plus 5.00% (Floor 1.50%), Current Coupon 6.50%, Secured Debt (Maturity - July 29, 2017)	3,481	3,470	3,465
GST Autoleather, Inc. (8)	Automotive Leather Manufacturer	LIBOR Plus 5.50% (Floor 1.00%), Current Coupon 6.50%, Secured Debt (Maturity Date - July 10, 2020)	9,975	9,882	9,825
Guerdon Modular Holdings, Inc. (10) (13)	Mutli-Family and Commercial Modular Construction Company	11.00% Secured Debt (Maturity - August 13, 2019)	2,800	2,745	2,752
		Common Stock (42,644 shares)		600	600
			-	3,345	3,352
Guitar Center, Inc.	Musical Instruments Retailer	6.50% Secured Bond (Maturity - April 15, 2019)	7,000	6,723	6,020
Halcon Resources Corporation (9)	Oil & Gas Exploration & Production	9.75% Unsecured Bond (Maturity - July 15, 2020) (17)	3,000	2,574	2,250
	F-40				

Portfolio Company (1) (3)	<b>Business Description</b>	Type of Investment (2) (3)	Principal (7)	Cost (7)	Fair Value
Hunter Defense Technologies, Inc. (8)	Provider of Military and Commercial Shelters and Systems	LIBOR Plus 5.50% (Floor 1.00%), Current Coupon 6.50%, Secured Debt (Maturity Date - August 5, 2019)	5,925	5,813	5,851
ICON Health and Fitness, Inc.	Producer of Fitness Products	11.88% Secured Bond (Maturity - October 15, 2016)	6,885	6,866	6,472
iEnergizer Limited (8) (9)	Provider of Business Outsourcing Solutions	LIBOR Plus 6.00% (Floor 1.25%), Current Coupon 7.25%, Secured Debt (Maturity - May 1, 2019)	5,336	5,314	4,936
Inn of the Mountain Gods Resort and Casino	Hotel & Casino Owner & Operator	9.25% Secured Bond (Maturity - November 30, 2020)	7,980	7,926	7,661
iQor US Inc. (8)	Business Process Outsourcing Services Provider	LIBOR Plus 5.00% (Floor 1.00%), Current Coupon 6.00%, Secured Debt (Maturity - April 1, 2021)	5,906	5,760	5,492
IronGate Energy Services, LLC	Oil and Gas Services	11.00% Secured Bond (Maturity - July 1, 2018)	5,825	5,829	3,903
Jackson Hewitt Tax Service Inc. (8)	Tax Preparation Service Provider	LIBOR Plus 8.50% (Floor 1.50%), Current Coupon 10.00%, Secured Debt (Maturity - October 16, 2017)	8,000	8,007	8,000
John Deere Landscapes, LLC (8) (11)	Distributor of Landscaping Supplies	LIBOR Plus 4.00% (Floor 1.00%), Current Coupon 5.00%, Secured Debt (Maturity - December 23, 2019)	7,960	7,607	7,607
Kellermeyer Bergensons Services, LLC (8)	Outsourced Janitorial Services to Retail/Grocery Customers	LIBOR Plus 8.50% (Floor 1.00%), Current Coupon 9.50%, Secured Debt (Maturity - April 29, 2022) (14)	7,200	7,059	7,164
Keypoint Government Solutions, Inc. (8)	Pre-Employment Screening Services	LIBOR Plus 6.50% (Floor 1.25%), Current Coupon 7.75%, Secured Debt (Maturity - November 13, 2017)	2,305	2,293	2,294
Larchmont Resources, LLC (8)	Oil & Gas Exploration & Production	LIBOR Plus 7.25% (Floor 1.00%), Current Coupon 8.25%, Secured Debt (Maturity - August 7, 2019)	739	742	718
LJ Host Merger Sub, Inc. (8)	Managed Services and Hosting Provider	6.00%, Secured Debt (Maturity - December 13, 2019)	5,384	5,366	5,330
		LIBOR Plus 8.75% (Floor 1.25%), Current Coupon 10.00%, Secured Debt (Maturity - December 11, 2020) (14)	500	498	495
			_	5,864	5,825
MAH Merger Corporation (8)	Sports-Themed Casual Dining Chain	LIBOR Plus 4.50% (Floor 1.25%), Current Coupon 5.75%, Secured Debt (Maturity - July 19, 2019)	1,481	1,481	1,485
MediMedia USA, Inc. (8)	Provider of Healthcare Media and Marketing	LIBOR Plus 6.75% (Floor 1.25%), Current Coupon 8.00%, Secured Debt (Maturity - November 20, 2018)	7,152	7,062	6,991
Milk Specialties Company (8)	Processor of Nutrition Products	LIBOR Plus 6.25% (Floor 1.25%), Current Coupon 7.50%, Secured Debt (Maturity - November 9, 2018)	7,645	7,628	7,473
Minute Key, Inc. (10) (13)	Operator of Automated Key Duplication Kiosk	10.00% Current / 2.00% PIK Secured Debt (Maturity Date - September 19, 2019) (14)	1,000	987	987
Mood Media Corporation (8) (9) (12)	Provider of Electronic Equipment	LIBOR Plus 6.00% (Floor 1.00%), Current Coupon 7.00%, Secured Debt (Maturity - May 1, 2019)	9,940	9,928	9,753
New Media Holdings II LLC (8) (9)	Local Newspaper Operator	LIBOR Plus 6.25% (Floor 1.00%), Current Coupon 7.25%, Secured Debt (Maturity - June 3, 2020)	6,468	6,345	6,403
Nice-Pak Products, Inc. (8)	Pre-Moistened Wipes Manufacturer	LIBOR Plus 6.00% (Floor 1.50%), Current Coupon 7.50%, Secured Debt (Maturity - June 18, 2015)	7,401	7,379	7,364
North Atlantic Trading Company, Inc. (8) (12)	Marketer/Distributor of Tobacco	LIBOR Plus 6.50% (Floor 1.25%), Current Coupon 7.75%, Secured Debt (Maturity -January 13, 2020)	8,454	8,483	8,316
Novitex Acquisition, LLC (8) (12)	Provider of Document Management Services	LIBOR Plus 6.25% (Floor 1.25%), Current Coupon 7.5%, Secured Debt (Maturity - July 7, 2020)	8,978	8,824	8,618
Panolam Industries International, Inc. (8)	Decorative Laminate Manufacturer	LIBOR Plus 6.25% (Floor 1.25%), Current Coupon 7.50%, Secured Debt (Maturity - August 23, 2017)	7,844	7,800	7,726
Parq Holdings, LP (8) (9)	Hotel and Casino Operator	LIBOR Plus 7.50% (Floor 1.00%), Current Coupon 8.50%, Secured Debt (Maturity - December 17, 2020)	6,226	6,077	6,133
Permian Holdings, Inc.	Storage Tank Manufacturer	10.50% Secured Bond (Maturity - January 15, 2018)	3,885	3,872	2,914
Pernix Therapeutical Holdings, Inc. (9) (11)	Pharmaceutical Royalty - Anti-Migraine	12.00% Secured Bond (Maturity - August 1, 2020)	3,500	3,500	3,500
Peroxychem, LLC. (8) (12)	Chemical Manufacturer	LIBOR Plus 6.50% (Floor 1.00%), Current Coupon 7.5%, Secured Debt (Maturity - February 28, 2020)	6,461	6,433	6,397
	E //1				

Portfolio Company (1) (3)	<b>Business Description</b>	Type of Investment (2) (3)	Principal (7)	Cost (7)	Fair Value
Pike Corporation (8)	Construction and Maintenance Services for Electric Transmission and Distribution Infrastructure	LIBOR Plus 8.50% (Floor 1.00%), Current Coupon 9.50%, Secured Debt (Maturity - June 22, 2022) (14)	10,000	9,751	9,883
Polyconcept Financial B.V. (8)	Promotional Products to Corporations and Consumers	LIBOR Plus 4.75% (Floor 1.25%), Current Coupon 6.00%, Secured Debt (Maturity - June 28, 2019)	5,905	5,894	5,883
Premier Dental Services, Inc. (8)	Dental Care Services	LIBOR Plus 5.00% (Floor 1.00%), Current Coupon 6.00%, Secured Debt (Maturity - November 1, 2018)	4,963	4,987	4,739
Prowler Acquisition Corporation (8)	Specialty Distributor to the Energy Sector	LIBOR Plus 4.50% (Floor 1.00%), Current Coupon 5.50%, Secured Debt (Maturity - January 28, 2020)	2,322	2,335	2,148
Quad-C JH Holdings (8)	Manufacturer and Distributor of Health Care Equipment & Supplies	LIBOR Plus 5.00% (Floor 1.00%), Current Coupon 6.00%, Secured Debt (Maturity - May 9, 2020)	4,457	4,433	4,406
Ravago Holdings America, Inc. (8)	Polymers Distributor	LIBOR Plus 4.50% (Floor 1.00%), Current Coupon 5.50%, Secured Debt (Maturity - December 20, 2020)	5,955	5,995	5,985
RCHP, Inc. (8)	Region Non-Urban Hospital Owner/Operator	LIBOR Plus 9.50% (Floor 1.00%), Current Coupon 10.50%, Secured Debt (Maturity - October 23, 2019) (14)	6,500	6,455	6,484
Recorded Books, Inc. (8)	Audiobook and Digital Content Publisher	LIBOR Plus 4.25% (Floor 1.00%), Current Coupon 5.25%, Secured Debt (Maturity - January 31, 2020)	4,331	4,314	4,266
Relativity Media, LLC (11)	Full-scale Film and Television Production and Distribution	10.00% Secured Debt (Maturity - May 30, 2015)	3,693	3,693	3,703
		15.00% PIK Secured Debt (Maturity - May 30, 2015) (14)	4,895	4,895	4,993
			_	8,588	8,696
Renaissance Learning, Inc. (8)	Technology-based K-12 Learning Solutions	LIBOR Plus 7.00% (Floor 1.00%), Current Coupon 8.00%, Secured Debt (Maturity - April 11, 2022) (14)	2,000	1,981	1,920
RGL Reservoir Operations, Inc. (8) (9)	Oil & Gas Equipment & Services	LIBOR Plus 5.00% (Floor 1.00%), Current Coupon 6.00%, Secured Debt (Maturity - August 13, 2021)	3,990	3,875	3,219
RLJ Entertainment, Inc. (8) (11)	Movie and TV Programming Licensee and Distributor	LIBOR Plus 8.75% (Floor .25%), Current Coupon 9.00%, Secured Debt (Maturity - September 11, 2019)	9,913	9,633	9,633
Sage Automotive Interiors, Inc (8)	Automotive Textiles Manufacturer	LIBOR Plus 8.00% (Floor 1.00%), Current Coupon 9.00%, Secured Debt (Maturity - October 8, 2021) (14)	5,000	4,951	4,975
SCE Partners, LLC (8) (11)	Hotel & Casino Operator	LIBOR Plus 7.25% (Floor 1.00%), Current Coupon 8.25%, Secured Debt (Maturity - August 14, 2019)	998	989	1,002
Sorenson Communications, Inc.	Manufacturer of Communication Products for Hearing Impaired	9.00% Secured Bond (Maturity - October 31, 2020) (14)	5,000	4,756	4,650
Sotera Defense Solutions, Inc. (8)	Defense Industry Intelligence Services	LIBOR Plus 7.50% (Floor 1.50%), Current Coupon 9.00%, Secured Debt (Maturity - April 21, 2017)	3,748	3,555	3,467
Symphony Teleca Services, Inc. (8)	Outsourced Product Development	LIBOR Plus 4.75% (Floor 1.00%), Current Coupon 5.75%, Secured Debt (Maturity - August 7, 2019)	6,000	5,945	5,970
Synagro Infrastructure Company, Inc. (8)	Waste Management Services	LIBOR Plus 5.25% (Floor 1.00%), Current Coupon 6.25%, Secured Debt (Maturity - August 22, 2020)	3,965	3,948	3,913
Teleguam Holdings, LLC (8)	Cable and Telecom Services Provider	LIBOR Plus 7.50% (Floor 1.25%), Current Coupon 8.75%, Secured Debt (Maturity - June 10, 2019) (14)	3,000	3,021	3,015
Templar Energy, LLC (8)	Oil & Gas Exploration & Production	LIBOR Plus 7.50% (Floor 1.00%), Current Coupon 8.50%, Secured Debt (Maturity - November 25, 2020) (14)	3,000	2,979	2,169
Tervita Corporation (8) (9)	Oil and Gas Environmental Services	LIBOR Plus 5.00% (Floor 1.25%), Current Coupon 6.25%, Secured Debt (Maturity - May 15, 2018)	2,475	2,486	2,302
The Topps Company, Inc. (8)	Trading Cards & Confectionary	LIBOR Plus 6.00% (Floor 1.25%), Current Coupon 7.25%, Secured Debt (Maturity - October 2, 2018)	990	982	965
Therakos, Inc. (8)	Immune System Disease Treatment	LIBOR Plus 5.75% (Floor 1.25%), Current Coupon 7.00%, Secured Debt (Maturity - December 27, 2017)	1,450	1,430	1,445
TOMS Shoes, LLC (8)	Global Designer, Distributor, and Retailer of Casual Footwear	LIBOR Plus 5.50% (Floor 1.00%), Current Coupon 6.50%, Secured Debt (Maturity - October 30, 2020)	5,000	4,511	4,625
Travel Leaders Group, LLC (8) (12)	Travel Agency Network Provider	LIBOR Plus 6.00% (Floor 1.00%), Current Coupon 7.00%, Secured Debt (Maturity - December 5, 2018)	8,431	8,401	8,431

Portfolio Company (1) (3)	<b>Business Description</b>	Principal (7)	Cost (7)	F	air Value	
USJ-IMECO Holding Company, LLC (8)	Marine Interior Design and Installation	LIBOR Plus 6.00% (Floor 1.00%), Current Coupon 7.00%, Secured Debt (Maturity - April 16, 2020)	7,947	7,92	;	7,828
Vantage Oncology, LLC	Outpatient Radiation Oncology Treatment Centers	9.50% Secured Bond (Maturity - June 15, 2017)	1,000	1,00	)	970
Vision Solutions, Inc. (8)	Provider of Information Availability Software	LIBOR Plus 4.50% (Floor 1.50%), Current Coupon 6.00%, Secured Debt (Maturity - July 23, 2016)	1,461	1,46	i	1,454
		LIBOR Plus 8.00% (Floor 1.50%), Current Coupon 9.50%, Secured Debt (Maturity - July 23, 2017) (14)	875	869		849
				2,33	1	2,303
Worley Claims Services, LLC (8) (11)	Insurance Adjustment Management and Services Provider	LIBOR Plus 8.00% (Floor 1.00%), Current Coupon 9.00%, Secured Debt (Maturity - October 31, 2020)	6,500	6,43	,	6,533
YP Holdings LLC (8)	Online and Offline Advertising Operator	LIBOR Plus 6.75% (Floor 1.25%), Current Coupon 8.00%, Secured Debt (Maturity - June 4, 2018)	2,822	2,83	i	2,832
Subtotal Non-Control/Non-Affiliate Investments (5) (95% of total portfolio investment	\$ 465,66	\$	451,917			
Total Investments				\$ 487,60	\$	473,862

- (1) All investments are Private Placement portfolio investments, unless otherwise noted. All of the Company's assets are encumbered as security for the Company's credit agreements. See Note Borrowings.
- (2) Debt investments are income producing, unless otherwise noted. Equity investments and warrants are non-income producing, unless otherwise noted.
- (3) See Note 3 Fair Value Hierarchy for Investments for summary geographic location of portfolio companies.
- (4) Affiliate investments are defined by the 1940 Act as investments in which between 5% and 25% of the voting securities are owned, or an investment in an investment company's investment adviser, and the investments are not classified as Control investments.
- (5) Non-Control/Non-Affiliate investments are defined by the Investment Company Act of 1940, as amended (the "1940 Act") as investments that are neither Control investments nor Affiliate investments.
- (6) Control investments are defined by the 1940 Act as investments in which more than 25% of the voting securities are owned or where the ability to nominate greater than 50% of the board representation is maintained.
- (7) Principal is net of repayments. Cost represents amortized cost which is net of repayments and adjusted for the amortization of premiums and/or accretion of discounts, as applicable.
- (8) Index based floating interest rate is subject to contractual minimum interest rates.
- (9) The investment is not a qualifying asset under the 1940 Act. A business development company ("BDC") may not acquire any asset other than qualifying assets unless, at the time the acquisition is made, qualifying assets represent at least 70% of the BDC's total assets.
- (10) Investment is classified as a Lower middle market investment.
- (11) Investment is classified as a Private Loan portfolio investment.
- (12) Investment or portion of investment is under contract to purchase and met trade date accounting criteria as December 31, 2014. Settlement occurred or is scheduled to occur after December 31, 2014. See Note 2 for summary of Security Transactions.
- (13) Investment serviced by Main Street Partners pursuant to the Servicing Agreement. See Note 2 for summary of Investment Classification.
- (14) Second lien secured debt investment.
- (15) Investment is classified as an Other portfolio investment.
- (16) Income producing through dividends or distributions.
- (17) Unsecured debt investment.

See notes to the financial statements.

# HMS Income Fund, Inc. Schedule of Investments As of December 31, 2013 (dollars in thousands)

Portfolio Company (1)	<b>Business Description</b>	Type of Investment (1)	Principal (5)	Cost (5)	Fair Value
Non-Control/Non-Affiliate Investments (2)					
ABG Intermediate Holdings 2, LLC (6)	Trademark Licensing of Clothing	LIBOR Plus 5.00%, Current Coupon 6.00%, Secured Debt (Maturity - June 28, 2019)	\$ 1,500	§ 1,492	\$ 1,496
Allflex Holdings III Inc. (6)	Manufacturer of Livestock Identification Products	LIBOR Plus 7.00%, Current Coupon 8.00%, Secured Debt (Maturity - July 19, 2021)	950	969	964
Ameritech College Operations, LLC (8) (10)	For-Profit Nursing and Healthcare College	18% Secured Debt (Maturity - March 9, 2017)	750	750	750
AMF Bowling Centers, Inc. (6)	Bowling Alley Operator	LIBOR Plus 7.50%, Current Coupon 8.75%, Secured Debt (Maturity - June 29, 2018)	988	959	995
Ancile Solutions, Inc. (6)	Provider of eLearning Solutions	LIBOR Plus 5.00%, Current Coupon 6.25%, Secured Debt (Maturity - July 15, 2018)	1,234	1,224	1,234
Answers Corporation (6) (9)	Consumer Internet Search Services Provider	LIBOR Plus 5.50%, Current Coupon 6.50%, Secured Debt (Maturity - December 20, 2018)	1,500	1,485	1,485
Apria Healthcare Group, Inc. (6)	Home Healthcare Equipment	LIBOR Plus 5.50%, Current Coupon 6.75%, Secured Debt (Maturity - April 6, 2020)	995	995	1,000
Artel, LLC (6) (9)	Land-Based and Commercial Satellite Provider	LIBOR Plus 6.00%, Current Coupon 7.25%, Secured Debt (Maturity - November 27, 2017)	1,188	1,152	1,170
Atkins Nutritionals Holdings II, Inc. (6)	Weight Management Food Products	LIBOR Plus 5.00%, Current Coupon 6.25%, Secured Debt (Maturity - January 2, 2019)	993	983	1,005
BBTS Borrower LP (6)	Oil & Gas Exploration and Midstream Services	LIBOR Plus 6.50%, Current Coupon 7.75%, Secured Debt (Maturity - June 4, 2019)	1,489	1,482	1,503
Blackhawk Specialty Tools LLC (6)	Oilfield Equipment & Services	LIBOR Plus 5.25%, Current Coupon 6.50%, Secured Debt (Maturity - August 1, 2019)	1,500	1,500	1,496
Bluestem Brands, Inc. (6)	Multi-Channel Retailer of General Merchandise	LIBOR Plus 6.50%, Current Coupon 7.50%, Secured Debt (Maturity - December 6, 2018)	1,000	980	990
California Healthcare Medical Billing, Inc. (8) (10)	Outsourced Billing & Revenue Cycle Management	12% Secured Debt, (Maturity - October 17, 2015)	750	750	750
CDC Software Corporation (6)	Enterprise Application Software	LIBOR Plus 6.00%, Current Coupon 7.25%, Secured Debt (Maturity - August 6, 2018)	743	737	749
Cedar Bay Generation Company LP (6)	Coal-Fired Cogeneration Plant	LIBOR Plus 5.00%, Current Coupon 6.25%, Secured Debt (Maturity - April 23, 2020)	885	876	892
Collective Brands Finance, Inc. (6)	Specialty Footwear Retailer	LIBOR Plus 6.00%, Current Coupon 7.25%, Secured Debt (Maturity - October 19, 2019)	496	496	499
e-Rewards, Inc. (6)	Provider of Digital Data Collection	LIBOR Plus 5.00%, Current Coupon 6.00%, Secured Debt (Maturity - October 29, 2018)	1,000	980	994
Excelitas Technologies Corp. (6)	Lighting and Sensor Components	LIBOR Plus 5.00%, Current Coupon 6.00%, Secured Debt (Maturity - November 2, 2020)	989	980	997
Fender Musical Instruments Corporation (6)	Manufacturer of Musical Instruments	LIBOR Plus 4.50%, Current Coupon 5.75%, Secured Debt (Maturity - April 3, 2019)	448	443	455
FishNet Security, Inc. (6)	Information Technology Value-Added Reseller	LIBOR Plus 5.00%, Current Coupon 6.25%, Secured Debt (Maturity - November 30, 2017)	1,980	1,963	1,989
Fram Group Holdings, Inc. (6) (9)	Manufacturer of Automotive Maintenance Products	LIBOR Plus 5.00%, Current Coupon 6.50%, Secured Debt (Maturity - July 31, 2017)	1,500	1,489	1,489
Getty Images, Inc. (6)	Digital Photography and Video Content Marketplace	LIBOR Plus 3.50%, Current Coupon 4.75%, Secured Debt (Maturity - October 18, 2019)	997	895	933
Golden Nugget, Inc. (6)	Hotels & Casinos in Las Vegas and Louisiana	LIBOR Plus 4.50%, Current Coupon 5.50%, Secured Debt (Maturity - November 21, 2019)	700	693	712
Energizer Limited (6) (7) (9)	Provider of Business Outsourcing Solutions	LIBOR Plus 6.00%, Current Coupon 7.25%, Secured Debt (Maturity - May 1, 2019)	1,437	1,413	1,417
nn of the Mountain Gods Resort and Casino	Hotel & Casino	9.25% Secured Bond (Maturity - November 30, 2020)	1,000	955	968
preo Holdings LLC (6) (9)	Application Software for Capital Markets	LIBOR Plus 4.00%, Current Coupon 5.00%, Secured Debt (Maturity - August 5, 2017)	732	732	743
ackson Hewitt Tax Service Inc. (6)	Tax Preparation Services	LIBOR Plus 8.50%, Current Coupon 10.00%, Secured Debt (Maturity - October 16, 2017)	1,000	1,000	995
Joernes Healthcare, LLC (6)	Health Care Equipment & Supplies	LIBOR Plus 5.00%, Current Coupon 6.25%, Secured Debt (Maturity - March 28, 2018)	993	984	973
Keypoint Government Solutions, Inc. (6)	Pre-Employment Screening Services	LIBOR Plus 6.00%, Current Coupon 7.25%, Secured Debt (Maturity - November 13, 2017)	920	915	910
Larchmont Resources, LLC (6)	Oil & Gas Exploration & Production	LIBOR Plus 7.25%, Current Coupon 8.50%, Secured Debt (Maturity - August 7, 2019)	746	750	

Portfolio Company (1)	<b>Business Description</b>	Type of Investment (1)	Principal (5)	Cost (5)	Fair Value
Learning Care Group (US) No. 2 Inc. (6)	Provider of Early Childhood Education	LIBOR Plus 4.75%, Current Coupon 6.00%, Secured Debt (Maturity - May 8, 2019)	998	988	1,004
LJ Host Merger Sub, Inc. (6) (9)	Managed Services and Hosting Provider	LIBOR Plus 4.75%, Current Coupon 6.00%, Secured Debt (Maturity - December 13, 2019)	1,000	990	995
		LIBOR Plus 8.75%, Current Coupon 10.00%, Secured Debt (Maturity - December 11, 2020)	500	490	498
			-	1,480	1,493
MAH Merger Corporation (6)	Sports-Themed Casual Dining Chain	LIBOR Plus 4.50%, Current Coupon 5.75%, Secured Debt (Maturity - July 19, 2019)	1,500	1,500	1,493
MediMedia USA, Inc. (6)	Provider of Health Care Media and Marketing	LIBOR Plus 6.75%, Current Coupon 8.00%, Secured Debt (Maturity - November 20, 2018)	995	967	973
MedSolutions Holdings, Inc. (6)	Specialty Benefit Management	LIBOR Plus 5.25%, Current Coupon 6.50%, Secured Debt (Maturity - July 8, 2019)	975	966	974
Mitel US Holdings, Inc. (6)	Manufacturer of Battery Components	LIBOR Plus 4.50%, Current Coupon 7.00%, Secured Debt (Maturity - December 19, 2019)	893	884	896
MP Assets Corporation (6)	Manufacturer of Battery Components	LIBOR Plus 4.50%, Current Coupon 5.50%, Secured Debt (Maturity - December 19, 2019)	1,000	990	998
National Vision, Inc. (6)	Discount Optical Retailer	LIBOR Plus 5.75%, Current Coupon 7.00%, Secured Debt (Maturity - August 2, 2018)	730	721	732
Neenah Foundry Company (6)	Operator of Iron Foundries	LIBOR Plus 5.50%, Current Coupon 6.75%, Secured Debt (Maturity - August 26, 2017)	12	12	12
NRC US Holding Company LLC (6)	Environmental Services Provider	LIBOR Plus 4.50%, Current Coupon 5.50%, Secured Debt (Maturity - July 30, 2019)	975	970	977
Orbitz Worldwide, Inc. (6) (7)	Online Travel Agent	LIBOR Plus 4.75%, Current Coupon 5.75%, Secured Debt (Maturity - March 25, 2019)	498	498	500
Panolam Industries International, Inc. (6)	Decorative Laminate Manufacturer	LIBOR Plus 6.00%, Current Coupon 7.25%, Secured Debt (Maturity - August 23, 2017)	905	897	875
Permian Holdings, Inc.	Storage Tank Manufacturer	10.50% Secured Bond (Maturity - January 15, 2018)	910	888	896
Pitney Bowes Management Services Inc. (6)	Provider of Document Management Services	LIBOR Plus 6.25%, Current Coupon 7.50%, Secured Debt (Maturity - October 1, 2019)	998	988	1,005
Polyconcept Financial B.V. (6)	Promotional Products to Corporations and Consumers	LIBOR Plus 4.75%, Current Coupon 6.00%, Secured Debt (Maturity - June 28, 2019)	975	966	979
Ravago Holdings America, Inc. (6) (9)	Polymers Distributor	LIBOR Plus 4.50%, Current Coupon 5.50%, Secured Debt (Maturity - December 20, 2020)	1,250	1,238	1,253
Relativity Media, LLC	Full-scale Film and Television Production and Distribution	10.00% Secured Debt (Maturity - May 30, 2015)	1,976	1,976	1,976
SCE Partners, LLC (6)	Hotel & Casino Operator	LIBOR Plus 7.25%, Current Coupon 8.25%, Secured Debt (Maturity - August 14, 2019)	1,000	990	930
Sotera Defense Solutions, Inc. (6)	Defense Industry Intelligence Services	LIBOR Plus 6.00%, Current Coupon 7.50%, Secured Debt (Maturity - April 21, 2017)	944	913	849
Sutherland Global Services, Inc. (6)	Business Process Outsourcing Provider	LIBOR Plus 6.00%, Current Coupon 7.25%, Secured Debt (Maturity - March 6, 2019)	963	945	965
Synagro Infrastructure Company, Inc. (6)	Waste Management Services	LIBOR Plus 5.25%, Current Coupon 6.25%, Secured Debt (Maturity - August 22, 2020)	998	978	989
TeleGuam Holdings, LLC (6)	Cable and Telecom Services Provider	LIBOR Plus 4.00%, Current Coupon 5.25%, Secured Debt (Maturity - December 10, 2018)	499	499	498
		LIBOR Plus 7.50%, Current Coupon 8.75%, Secured Debt (Maturity - June 10, 2019)	1,000	1,006	1,005
			-	1,505	1,503
Tervita Corporation (6) (7)	Oil and Gas Environmental Services	LIBOR Plus 5.00%, Current Coupon 6.25%, Secured Debt (Maturity - May 15, 2018)	996	990	1,002
The Topps Company, Inc. (6)	Trading Cards & Confectionary	LIBOR Plus 6.00%, Current Coupon 7.25%, Secured Debt (Maturity - October 2, 2018)	1,000	990	1,003
Therakos, Inc. (6)	Immune System Disease Treatment	LIBOR Plus 6.25%, Current Coupon 7.50%, Secured Debt (Maturity - December 27, 2017)	1,489	1,460	1,494
ThermaSys Corporation (6)	Manufacturer of Industrial Heat Exchanges	LIBOR Plus 4.00%, Current Coupon 5.25%, Secured Debt (Maturity - May 3, 2019)	1,500	1,482	1,489
Totes Isotoner Corporation (6)	Weather Accessory Retail	LIBOR Plus 5.75%, Current Coupon 7.25%, Secured Debt (Maturity - July 7, 2017)	944	952	949
Travel Leaders Group, LLC (6)	Travel Agency Network Provider	LIBOR Plus 6.00%, Current Coupon 7.00%, Secured Debt (Maturity - December 5, 2018)	1,500	1,470	1,481
Universal Fiber Systems, LLC (6)	Manufacturer of Synthetic Fibers	LIBOR Plus 5.75%, Current Coupon 7.50%, Secured Debt (Maturity - June 26, 2015)	1,699	1,678	1,707
Vantage Oncology, LLC	Outpatient Radiation Oncology Treatment Centers	9.50% Secured Bond (Maturity - August 7, 2017)	1,000	1,000	1,030
	F-45				

Portfolio Company (1)	Business Description	Type of Investment (1)	Principal (5)	Cost (5)	Fair Value
Visant Corporation (6) (10)	School Affinity Stores	LIBOR Plus 4.00%, Current Coupon 5.25%, Secured Debt (Maturity - December 22, 2016)	691	691	683
Vision Solutions, Inc. (6)	Provider of Information Availability Software	LIBOR Plus 4.50%, Current Coupon 6.00%, Secured Debt (Maturity - July 23, 2016)	1,000	990	1,004
Walker & Dunlop Inc. (6) (7) (9)	Real Estate Financial Services	LIBOR Plus 4.50%, Current Coupon 5.50%, Secured Debt (Maturity - December 20, 2020)	750	743	746
YP Holdings LLC (6)	Online and Offline Advertising Operator	LIBOR Plus 6.75%, Current Coupon 8.00%, Secured Debt (Maturity - June 4, 2018)	700	682	709
Total Non-Control/Non-Affiliate Investments (2) (3) (4) (100% of total Portfolio		\$ 66,410	\$ 66,882		

(1)

- See Note 3 Fair Value Hierarchy for Investments for summary geographic location of portfolio
- companies
  Non-Control/Non-Affiliate investments are defined by the Investment Company Act of 1940, as amended (the "1940 Act") as investments that are neither Control investments nor Affiliate (2)
- Non-Control/Non-Affiliate investments are defined by the Investment Company Act of 1940, as amended (the "1940 Act") as investments that are neither Control investments nor Affiliate investments.

  Control investments are defined by the 1940 Act as investments in which more than 25% of the voting securities are owned or where the ability to nominate greater than 50% of the board representation is maintained. As of December 31, 2013, the Company did not own any Control investment.

  Affiliate investments are defined by the 1940 Act as investments in which between 5% and 25% of the voting securities are owned, or an investment in an investment company's investment adviser, and the investments are not classified as Control investments. As of December 31, 2013, the Company did not own any Affiliate investments.

  Principal is net of payments. Cost represents amortized cost which is net of repayments and adjusted for the amortization of premiums and/or accretion of discounts, as possible and the properties of the payments and adjusted for the amortization of premiums and/or accretion of discounts, as possible and the properties of the payments and adjusted for the amortization of premiums and/or accretion of discounts, as possible and the properties of the payments and properties of the payments are defined by the payments are properties of the payments are defined by th
- (4)
- (5)
- applicable.

  Index based floating interest rate is subject to contractual minimum interest (6)
- index based notating interest rate is subject to contractual minimum interest rates.

  The investment is not a qualifying asset under the 1940 Act. A business development company ("BDC") may not acquire any asset other than qualifying assets unless, at the time the acquisition is made, qualifying assets represent at least 70% of the BDC's total assets. (7)
- (8)
- of the BDC's total assets.

  Lower middle market investment.

  Investment is under contract to purchase and met trade date accounting criteria as of December 31, 2014. Settlement occurred after December 31, 2014. See Note 2 for summary of Security (9) Transactions
- Investment serviced by Main Street Partners pursuant to the Servicing Agreement. See Note 2 for summary of *Investment Classification*.

See notes to the financial statements.

#### HMS INCOME FUND, INC.

#### NOTES TO THE FINANCIAL STATEMENTS

#### Note 1. Principal Business and Organization

HMS Income Fund, Inc. (the "Company") was formed as a Maryland corporation on November 28, 2011 under the General Corporation Law of the State of Maryland. The Company's predecessor-in-interest, HMS Income LLC, was formed with private placement investments from a Hines affiliate and an unaffiliated investor, which purchased an initial portfolio of investments from Main Street Capital Corporation ("Main Street") and obtained a credit facility from Main Street. The Company is an externally managed, non-diversified closed-end investment company that has elected to be treated as a business development company ("BDC") under the Investment Company Act of 1940, as amended (the "1940 Act"). The Company has elected to be treated for U.S. federal income tax purposes as a regulated investment company ("RIC") under Subchapter M of the Internal Revenue Code of 1986, as amended (the "Code").

The Company's primary investment objective is to generate current income through debt and equity investments. A secondary objective of the Company is to generate long-term capital appreciation through such investments. On December 16, 2011, the Company filed a registration statement on Form N-2, as amended (the "Registration Statement") with the Securities and Exchange Commission (the "SEC"), which was declared effective on June 4, 2012, to register for sale up to 150,000,000 shares of common stock (the "Offering"). Prior to the effectiveness of the offering, the membership units of the predecessor-in-interest were merged into the Company (the "Merger Transaction"), and membership units were exchanged for shares of common stock.

As of December 31, 2014, the Company had raised approximately \$295.2 million in the Offering, including proceeds from the distribution reinvestment plan of approximately \$5.1 million.

The business of the Company is managed by HMS Adviser LP (the "Adviser"), a Texas limited partnership and affiliate of Hines Interests Limited Partnership ("Hines"), pursuant to an Investment Advisory and Administrative Services Agreement dated May 31, 2012, as amended (the "Advisory Agreement"). On May 31, 2012, the Company and the Adviser also retained Main Street, a New York Stock Exchange listed BDC, as the Company's investment sub-adviser under the Investment Advisers Act of 1940, as amended (the "Advisers Act"), pursuant to an Investment Sub-Advisory Agreement (the "Sub-Advisory Agreement") to identify, evaluate, negotiate and structure prospective investments, make investment and portfolio management recommendations for approval by the Adviser, monitor the Company's investment portfolio and provide certain ongoing administrative services to the Adviser. Main Street obtained a no-action letter from the SEC in November 2013 that permitted it to assign investment sub-adviser duties under the Sub-Advisory Agreement to MSC Adviser I, LLC ("MSC Adviser"), a wholly owned subsidiary of Main Street, and Main Street assigned such duties, and the Sub-Advisory Agreement was amended to reflect such change on December 31, 2013. The term "Sub-Adviser," as used herein, refers to Main Street until December 31, 2013 and MSC Adviser thereafter. The Adviser and Sub-Adviser are collectively referred to herein as the "Advisers." Upon the execution of the Sub-Advisory Agreement, Main Street became an affiliate of the Company. The Company has engaged Hines Securities, Inc. (the "Dealer Manager"), an affiliate of the Adviser, to serve as the dealer manager for the Offering. The Dealer Manager is responsible for marketing the Company's shares of common stock being offered pursuant to the Offering.

#### Note 2. Basis of Presentation and Summary of Significant Accounting Policies

#### Basis of Presentation

The accompanying consolidated financial statements have been prepared in accordance with accounting principles generally accepted in the United States of America ("GAAP") and include the accounts of the Company and its wholly-owned consolidated subsidiaries. All intercompany balances and transactions have been eliminated in consolidation. Under the investment company rules and regulations pursuant to Article 6 of Regulation S-X, the Company is precluded from consolidating portfolio company investments, including those in which it has a controlling interest, unless the portfolio company is another investment company. An exception to this general principle occurs if the Company owns a controlled operating company whose purpose is to provide services directly to the Company such as an investment adviser or transfer agent. None of the investments made by the Company qualify for this exception. Therefore, the Company's portfolio investments are carried on the balance sheet at fair value, as discussed below, with changes to fair value recognized as "Net Unrealized Appreciation (Depreciation)" on the Statement of Operations until the investment is realized, usually upon exit, resulting in any gain or loss on exit being recognized as a realized gain or loss.

Transactions Between Entities of Common Control

As discussed above, effective May 31, 2012, HMS Income LLC merged with and into the Company. When evaluating the accounting for this transaction, the Company determined that this was a transaction between entities under common control. Consistent with this determination, the Company recognized the assets and liabilities transferred from HMS Income LLC at their carrying amounts at the time of the Merger Transaction. The Company has reported the results of operations and cash flows for the period prior to which the Merger Transaction occurred as though the exchange of equity interests had occurred at the beginning of the period.

#### Reclassifications

In Note 3 - Fair Value Hierarchy for Investments and throughout, certain loans that were previously presented as "Private placement investments" are now presented as "Private Loans." The prior periods have been reclassified to conform to this presentation as of December 31, 2014.

#### Use of Estimates

The preparation of the financial statements requires the Company to make estimates and judgments that affect the reported amounts and disclosures of assets, liabilities and contingencies as of the date of the financial statements and accompanying notes. The Company evaluates its assumptions and estimates on an ongoing basis. The Company bases its estimates on historical experience and on various other assumptions that the Company believes to be reasonable under the circumstances. Additionally, application of the Company's accounting policies involves exercising judgments regarding assumptions as to future uncertainties. Actual results may differ from these estimates under different assumptions or conditions. Significant estimates are used in the determination of fair value of investments. See Note 3 - Fair Value Hierarchy for Investments for a description of these estimates.

#### Investment Classification

The Company classifies its investments in accordance with the requirements of the 1940 Act. Under the 1940 Act, (a) "Control" investments are defined as investments in companies in which the Company owns more than 25% of the voting securities or has rights to nominate greater than 50% of the directors or managers of the companies, (b) "Affiliate" investments are defined as investments in which between 5% and 25% of the voting securities are owned, or an investment in an investment company's investment adviser, and the investments are not classified as Control investments and (c) "Non-Control/Non-Affiliate" investments are defined as investments that are neither Control investments nor Affiliated investments.

On December 12, 2011, HMS Income LLC acquired interests in 17 investments from Main Street and certain of its affiliates for approximately \$16.5 million, (the "Purchase Transaction"), as evidenced by an Assignment and Assumption Agreement (the "Assignment Agreement"). Concurrently with the Purchase Transaction, HMS Income LLC and Main Street Partners entered into a Servicing Agreement (the "Servicing Agreement"), pursuant to which Main Street Partners agreed to perform certain services for HMS Income LLC with respect to investments acquired in the Purchase Transaction. As of December 31, 2014, the Company owned zero investments with respect to which Main Street Partners continues to provide service pursuant to the Servicing Agreement.

The legal nature of the Purchase Transaction and the intent of both HMS Income LLC and Main Street was to effectuate a sale, thereby providing HMS Income LLC with an ownership of undivided interests in the acquired investments. In evaluating the transaction for sale accounting under the Accounting Standards Codification ("Codification" or "ASC") 860, *Transfers and Servicing ("ASC 860")*, it was determined that, due to certain provisions within the Servicing Agreement, the investments acquired in the Purchase Transaction represented a secured loan to Main Street. The interest income related to these investments is reported as interest income of Affiliate investments for the period from June 1, 2012 to November 1, 2012 on the statement of operations.

On November 2, 2012, we and Main Street and its affiliates amended the Assignment Agreement and amended and restated the Servicing Agreement to conform the Assignment Agreement and the Servicing Agreement with the intent of the parties at the time of the consummation of the Purchase Transaction and to account for certain changed facts and circumstances. As a result of the amended Assignment and the amended and restated Servicing Agreement, as of November 2, 2012, the Purchase Transaction was, and for the subsequent periods thereafter will continue to be, reported as a sale for accounting purposes under ASC 860 in the financial statements and the related investments will be classified as Non-Control/Non-Affiliate investments.

### Valuation of Portfolio Investments

The Company accounts for its portfolio investments at fair value under the provisions of the Financial Accounting Standards Board ("FASB") ASC 820, Fair Value Measurements and Disclosures ("ASC 820"). ASC 820 defines fair value, establishes a framework for measuring fair value, establishes a fair value hierarchy based on the quality of inputs used to measure fair value and enhances disclosure requirements for fair value measurements. ASC 820 requires the Company to assume that the portfolio investment is to be

sold in the principal market to independent market participants, which may be a hypothetical market. Market participants are defined as buyers and sellers in the principal market that are independent, knowledgeable, and willing and able to transact.

The Company's portfolio strategy calls for it to invest primarily in illiquid debt and equity securities issued by lower middle market ("LMM") companies, which generally have annual revenues between \$10 million and \$150 million, and debt securities issued by Middle Market companies that are generally larger in size than the LMM companies. The Company categorizes some of its investments in LMM companies and Middle Market companies as Private Loan portfolio investments, which are primarily debt securities issued by companies that are consistent in size with either the LMM companies or Middle Market companies, but are investments which have been originated through strategic relationships with other investment funds on a collaborative basis. The structure, terms and conditions for these Private Loan investments are typically consistent with the structure, terms and conditions for the investments made in its LMM portfolio or Middle Market portfolio. The Company's portfolio investments of investments that are not consistent with the typical profiles for its LMM portfolio investments, Middle Market portfolio investments or Private Loan portfolio investments, including investments which may be managed by third parties. The Company's portfolio investments may be subject to restrictions on resale.

LMM investments and Other Portfolio investments generally have no established trading market, while Middle Market securities generally have established markets that are not active. Private Loan investments may include investments which have no established trading market or have established markets that are not active. The Company determines in good faith the fair value of its investment portfolio pursuant to a valuation policy in accordance with ASC 820 and a valuation process approved by its Board of Directors and in accordance with the 1940 Act. The Company's valuation policies and processes are intended to provide a consistent basis for determining the fair value of the portfolio.

For LMM portfolio investments, the Company generally reviews external events, including private mergers, sales and acquisitions involving comparable companies, and includes these events in the valuation process by using an enterprise value waterfall ("Waterfall") for its LMM equity investments and an income approach using a yield-to-maturity model ("Yield-to-Maturity") for its LMM debt investments. For Middle Market portfolio investments, the Company uses observable inputs such as quoted prices in the valuation process. The Company determines the appropriateness of the use of third-party broker quotes, if any, in determining fair value based on its understanding of the level of actual transactions used by the broker to develop the quote and whether the quote was an indicative price or binding offer, the depth and consistency of broker quotes and the correlation of changes in broker quotes with underlying performance of the portfolio company and other market indices. The Company often cannot observe the inputs considered by the third party in determining their quotes. For Middle Market and Private Loan portfolio investments in debt securities for which it has determined that third-party quotes or other independent pricing are not available or appropriate, the Company generally estimates the fair value based on the assumptions that it believes hypothetical market participants would use to value the investment in a current hypothetical sale using the Yield-to-Maturity valuation method. For its Other Portfolio equity investments, the Company generally calculates the fair value of the investment primarily based on the net asset value ("NAV") of the fund. All of the valuation approaches for the Company's portfolio investments estimate the value of the investment as if the Company was to sell, or exit, the investment as of the measurement date.

Under the Waterfall valuation method, the Company estimates the enterprise value of a portfolio company using a combination of market and income approaches or other appropriate valuation methods, such as considering recent transactions in the equity securities of the portfolio company or third-party valuations of the portfolio company, and then performs a waterfall calculation by using the enterprise value over the portfolio company's securities in order of their preference relative to one another. The enterprise value is the fair value at which an enterprise could be sold in a transaction between two willing parties, other than through a forced or liquidation sale. Typically, private companies are bought and sold based on multiples of earnings before interest, taxes, depreciation and amortization ("EBITDA"), cash flows, net income, revenues, or in limited cases, book value. There is no single methodology for estimating enterprise value. For any one portfolio company, enterprise value is generally described as a range of values from which a single estimate of enterprise value is derived. In estimating the enterprise value of a portfolio company, the Company analyzes various factors including the portfolio company's historical and projected financial results. The operating results of a portfolio company may include unaudited, projected, budgeted or pro forma financial information and may require adjustments for non-recurring items or to normalize the operating results that may require significant judgment in its determination. In addition, projecting future financial results requires significant judgment regarding future growth assumptions. In evaluating the operating results, the Company also analyzes the impact of exposure to litigation, loss of customers or other contingencies. After determining the appropriate enterprise value, the Company allocates the enterprise value to investments in order of the principal amount in a change in control transaction and are not assumed by the buyer, which the Company belie

Under the Yield-to-Maturity valuation method, the Company also uses the income approach to determine the fair value of debt securities based on projections of the discounted future free cash flows that the debt security will likely generate, including analyzing the

discounted cash flows of interest and principal amounts for the debt security, as set forth in the associated loan agreements, as well as the financial position and credit risk of the portfolio investments. The Company's estimate of the expected repayment date of its debt securities is generally the legal maturity date of the instrument, as the Company generally intends to hold its loans and debt securities to maturity. The Yield-to-Maturity analysis also considers changes in leverage levels, credit quality, portfolio company performance and other factors. The Company will generally use the value determined by the Yield-to-Maturity analysis as the fair value for that security. However, it is the Company's position that assuming a borrower is outperforming underwriting expectations and because these respective investments do not generally contain pre-payment penalties, the borrower would most likely prepay or refinance the borrowing if the market interest rate, given the borrower's credit quality, is lower than the stated loan interest rate. Therefore, the Company does not believe that a market participant would pay a premium for the investment, and because of the Company's general intent to hold its loans to maturity, the Company generally does not believe that the fair value of the investment should be adjusted in excess of the face amount. A change in the assumptions that the Company uses to estimate the fair value of its debt securities using the Yield-to-Maturity valuation method could have a material impact on the determination of fair value. If there is deterioration in credit quality or if a debt security is in workout status, the Company may consider other factors in determining the fair value of the debt security, including the value attributable to the debt security from the enterprise value of the portfolio company or the proceeds that would most likely be received in a liquidation analysis.

Under the NAV valuation method, for an investment in an investment fund that does not have a readily determinable fair value, the Company measures the fair value of the investment predominately based on the NAV of the investment fund as of the measurement date. However, in determining the fair value of the investment, the Company may consider whether adjustments to the NAV are necessary in certain circumstances, based on the analysis of any restrictions on redemption of the Company's investment as of the measurement date, recent actual sales or redemptions of interests in the investment fund, and expected future cash flows available to equity holders, including the rate of return on those cash flows compared to an implied market return on equity required by market participants, or other uncertainties surrounding the Company's ability to realize the full NAV of its interests in the investment fund.

Pursuant to its internal valuation process and the requirements under the 1940 Act, the Company performs valuation procedures on its investments in each LMM portfolio company once a quarter. In addition to its internal valuation process, in arriving at estimates of fair value for its investments in its LMM portfolio companies, the Company, among other things, consults with a nationally recognized independent advisor. The nationally recognized independent advisor is generally consulted relative to the Company's investments in each LMM portfolio companies, at least once in the twelve-month period subsequent to the initial investment. In certain instances, the Company may determine that it is not cost-effective, and as a result is not in its stockholders' best interest, to consult with the nationally recognized independent advisor on its investments in one or more LMM portfolio companies. Such instances include, but are not limited to, situations where the fair value of the Company's investment in a LMM portfolio company is determined to be insignificant relative to the total Investment Portfolio. The Company consulted with its independent advisor in arriving at the Company's determination of fair value on its investments in a total of two LMM portfolio companies for the year ended December 31, 2014, representing approximately 8.2% of the total LMM portfolio at fair value as of December 31, 2014 and on a total ofzero LMM portfolio companies for the year ended December 31, 2013, representing approximately 0.0% of the total LMM portfolio at fair value as of December 31, 2013.

Due to the inherent uncertainty in the valuation process, the Company's estimate of fair value may differ materially from the values that would have been used had an active market for the securities existed. In addition, changes in the market environment, portfolio company performance and other events that may occur over the lives of the investments may cause the amounts ultimately realized upon sale, liquidation or other exit of these investments to be materially different than the valuations currently assigned. The Company estimates the fair value of each individual investment and records changes in fair value as unrealized appreciation (depreciation) in the consolidated Statements of Operations.

#### Cash and Cash Equivalents

Cash and cash equivalents consist of highly liquid investments with an original maturity of three months or less at the date of purchase. Cash and cash equivalents are carried at cost, which approximates fair value.

#### Security Transactions

Security transactions are accounted for on the trade date. As of the trade date, the investment is derecognized for security sales and recognized for security purchases. As of December 31, 2014, and December 31, 2013, the Company had eleven and nine investments at contract prices of \$50.5 million and \$8.8 million, respectively, under contract to purchase which had not yet settled. These investments have been recognized by the Company and are included in the schedule of investments. The settlement obligations are presented in the line item "Payable for securities purchased" at the contract price. As of December 31, 2014 and December 31, 2013, the Company had three and zero investments at contract prices of \$3.0 million and \$0.0 million, respectively, under contract to sell which had not

yet settled. These investments were derecognized by the Company and are not included in the schedule of investments. The sale trades are presented in the line item "Receivable for securities sold" at the contract price.

#### Interest Income

Interest income is recorded on the accrual basis to the extent amounts are expected to be collected. Prepayment penalties received by the Company are recorded as income upon receipt. Accrued interest is evaluated for collectability. When a debt security becomes 90 days or more past due and the Company does not expect the debtor to be able to service all of its debt or other obligations, the debt security will generally be placed on non-accrual status and the Company will cease recognizing interest income on that debt security until the borrower has demonstrated the ability and intent to pay contractual amounts due. Additionally, if a debt security has deferred interest payment terms and the Company becomes aware of a deterioration in credit quality, the Company will evaluate the collectability of the deferred interest payment. If it is determined that the deferred interest is unlikely to be collected, the Company will place the security on non-accrual status and cease recognizing interest income on that debt security until the borrower has demonstrated the ability and intent to pay the contractual amounts due. If a debt security's status significantly improves with respect to the debtor's ability to service the debt or other obligations, or if a debt security is fully impaired, sold or written off, it will be removed from non-accrual status. As of December 31, 2014 and December 31, 2014 are present two loans to one portfolio company, which experienced a significant decline in credit quality raising doubt around the Company's ability to collect the principal and interest contractually due. All interest due under these investments was deferred, with no current interest payments required to be made. Given the credit deterioration, no interest income has been recognized on these investments during the year ended December 31, 2014. Aside from these two investments on non-accrual status

From time to time, the Company may hold debt instruments in its investment portfolio that contain a payment-in-kind ("PIK") interest provision. If these borrowers elect to pay or are obligated to pay interest under the optional PIK provision, and if deemed collectible in management's judgment, then the interest would be computed at the contractual rate specified in the investment's credit agreement, recorded as interest income and periodically added to the principal balance of the investment. Thus, the actual collection of this interest may be deferred until the time of debt principal repayment. As of December 31, 2014 and 2013 the Company held four and zero investments, respectively, which contained a PIK provision. As discussed above, two of the four investments with PIK provisions, as of December 31, 2014, were on non-accrual status and no PIK income was recorded on these investments during the year ended December 31, 2014. For the years ended December 31, 2014, 2013 and 2012, the Company capitalized \$274,000, \$80,000 and \$25,000, respectively, of PIK interest income.

Unearned Income - Original Issue Discount / Premium to Par Value

The Company may purchase debt investments at a value different than par value. For purchases at less than par value, a discount is recorded, which is accreted into interest income based on the effective interest method over the life of the debt investment. For purchases at greater than par value, a premium is recorded, which is amortized as a reduction to interest income based on the effective interest method over the life of the investment. Upon repayment or sale, any unamortized discount or premium is also amortized as an adjustment to interest income. For the years ended December 31, 2014, 2013 and 2012 the Company accreted a net \$1.1 million, \$194,000 and \$146,000 respectively, into interest income.

Net Realized Gains or Losses from Investments and Net Change in Unrealized Appreciation (Depreciation) from Investments

Generally, net realized gains or losses are measured by the difference between the net proceeds from the sale or redemption of an investment and the principal amount, without regard to unrealized appreciation or depreciation previously recognized. Net change in unrealized appreciation or depreciation from investments reflects the net change in the fair value of the investment portfolio and the reclassification of any prior period unrealized appreciation (depreciation) on exited investments to realized gains or losses.

Due from Main Street

Due from Main Street represents principal and interest payments from portfolio investments serviced and received by Main Street on the Company's behalf. The amounts due to the Company as of December 31, 2013 were subsequently collected in January 2014. There were no amounts due from Main Street as of December 31, 2014.

Deferred Financing Costs

Deferred financing costs represent fees and other direct costs incurred in connection with arranging the Company's borrowings. These costs were incurred in connection with the Company's revolving credit facilities (see Note 4-Borrowings for a discussion regarding the Company's Credit Facility, Syndicated Credit Facility and HMS Funding Facility) and have been capitalized. The deferred financing costs are being amortized to interest expense using the straight-line method over the life of the related credit facility, which the Company believes is materially consistent with the effective interest method. For the years ended December 31, 2014, 2013 and 2012, the Company amortized approximately \$438,000, \$94,000, and \$77,000 respectively, into interest expense related to deferred financing costs. Further, in May 2012, upon the retirement of the Main Street facility, all unamortized deferred financing costs incurred in connection with the Main Street Facility were fully amortized and written-off to interest expense.

#### Organizational and Offering Costs

In accordance with the Advisory Agreement and the Sub-Advisory Agreement, the Company will reimburse the Adviser and Sub-Adviser for any organizational expenses and Offering costs that are paid on the Company's behalf, which consist of, among other costs, expenses of the Company's organization, actual legal, accounting, bona fide out-of-pocket itemized and detailed due diligence costs, printing, filing fees, transfer agent costs, postage, escrow fees, data processing fees, advertising and sales literature and other Offering-related costs. Pursuant to the terms of the Advisory Agreement and Sub-Advisory Agreement, the Advisers are responsible for the payment of Offering costs to the extent they exceed 1.5% of the aggregate gross proceeds from the Offering.

As of December 31, 2014 and December 31, 2013, the Adviser and Sub-Advisory Agreement, on May 31, 2012, the Company recorded a due to affiliates liability and capitalized the deferred Offering costs as it is expected that aggregate gross proceeds from the Offering will be at a level that will require the Company to reimburse the Advisers for these costs. As of December 31, 2014, the balance of the due to affiliate liability related to organizational and Offering costs was\$2.4 million. On a regular basis, management reviews capital raise projections to evaluate the likelihood of the capital raise reaching a level that would require the Company to reimburse the Adviser for the offering costs incurred on the Company's behalf. Based on the \$6.8 million of offering costs incurred by the Adviser through December 31, 2014, the Company would have to raise approximately \$453.3 million to be obligated to reimburse the Adviser for all of these costs. Commencing with the Company's initial closing, which occurred on reduction of deferred Offering costs, until such asset is fully amortized. As of December 31, 2014, approximately \$4.4 million has been amortized. The Company expects to reimburse the Advisers for such costs incurred on its behalf on a monthly basis up to a maximum aggregate amount of 1.5% of the gross Offering proceeds. Pursuant to the terms of the Advisory Agreement and Sub-Advisory Agreement, the Adviser will be responsible for the payment of organizational and Offering expenses to the extent they exceed 1.5% of gross proceeds from the Offering.

#### Payable for Unsettled Trades

The Company accepts stockholders' subscriptions on a weekly basis. For subscriptions received, for which shares of common stock were not issued by December 31, 2014, and December 31, 2013, the amounts of such subscriptions are presented as cash and as a payable for unsettled trades. The shares issued in exchange for the subscriptions were issued and outstanding on January 2, 2015, and January 2, 2014, respectively.

#### Per Share Information

Net increase(decrease) in net assets resulting from operations per share, net investment income per share, and net realized income per share are calculated based upon the weighted average number of shares of common stock outstanding during the reporting period. The weighted average share amount was calculated assuming the shares of common stock issued as part of the Merger Transaction were outstanding from the beginning of the period.

#### Concentration of Credit Risk

The Company has cash deposited in a financial institution in excess of federally insured levels. Management regularly monitors the financial stability of these financial institutions in an effort to manage the Company's exposure to any significant credit risk in cash. The Federal Deposit Insurance Corporation generally only insures limited amounts per depositor per insured bank.

#### Fair Value of Financial Instruments

Fair value estimates are made at discrete points in time based on relevant information. These estimates may be subjective in nature and involve uncertainties and matters of significant judgment and, therefore, cannot be determined with precision. The Company

believes that the carrying amounts of its financial instruments, consisting of cash, accounts receivable from affiliates, interest payable to affiliates, other accrued expenses and liabilities, and notes payable approximate the fair values of such items.

#### Recent Accounting Pronouncements

In February 2013, the Financial Accounting Standards Board issued Accounting Standards Update ("ASU") 2013-04, Liabilities (Topic 405): Obligations Resulting from Joint and Several Liability Arrangements for Which the Total Amount of the Obligation Is Fixed at the Reporting Date ("ASU 2013-04"). ASU 2013-04 provides additional guidance for the recognition, measurement, and disclosure of obligations resulting from joint and several liability arrangements for which the total amount of the obligation within the scope of this guidance is fixed at the reporting date. Public companies are required to apply ASU 2013-04 prospectively for interim and annual reporting periods beginning after December 15, 2013. The adoption of this guidance did not have a material impact on the Company's financial statements.

In June 2013, the Financial Accounting Standards Board issued Accounting Standards Update ("ASU") 2013-08, Financial Services—Investment Companies (Topic 946): *Amendments to the Scope, Measurement, and Disclosure Requirements* ("ASU 2013-08"). ASU 2013-08 amends the criteria that define an investment company, clarifies the measurement guidance and requires certain additional disclosures. Public companies are required to apply ASU 2013-08 prospectively for interim and annual reporting periods beginning after December 15, 2013. The adoption of this guidance did not have a material impact on the Company's financial statements.

In May 2014, the FASB issued Accounting Standards Update ("ASU") 2014-09, Revenue from Contracts with Customers (Topic 606). ASU 2014-9 supersedes the revenue recognition requirements under ASC Topic 605, Revenue Recognition, and most industry-specific guidance throughout the Industry Topics of the ASC. The core principle of the guidance is that an entity should recognize revenue to depict the transfer of promised goods or services to customers in an amount that reflects the consideration to which an entity expects to be entitled in exchange for those goods or services. Under the new guidance, an entity is required to perform the following five steps: (1) identify the contract(s) with a customer; (2) identify the performance obligations in the contract, and (5) recognize revenue when (or as) the entity satisfies a performance obligation. The new guidance will significantly enhance comparability of revenue recognition practices across entities, industries, jurisdictions and capital markets. Additionally, the guidance requires improved disclosures as to the nature, amount, timing and uncertainty of revenue that is recognized. The new guidance is effective for the annual reporting period beginning after December 15, 2016, including interim periods within that reporting period. Early adoption is not permitted. The Company is currently evaluating the impact the adoption of this new accounting standard will have on the Company's financial statements.

In August 2014, the FASB issued ASU No. 2014-15, "Disclosure of Uncertainties about an Entity's Ability to Continue as a Going Concern." The core objective of this guidance is that management should evaluate whether there are conditions or events, considered in the aggregate, that raise substantial doubt about the entity's ability to continue as a going concern within one year after the date that the financial statements are issued or are available to be issued. The provisions of ASU No. 2014-15 are effective as of December 31, 2016, and early adoption is permitted. The Company does not expect the adoption of this update to have a material impact on its financial statements.

From time to time, new accounting pronouncements are issued by the FASB or other standards setting bodies that are adopted by the Company as of the specified effective date. The Company believes that the impact of recently issued standards that have been issued and any that are not yet effective will not have a material impact on its financial statements upon adoption.

#### Note 3 — Fair Value Hierarchy for Investments

#### Fair Value Hierarchy

ASC 820 establishes a hierarchal disclosure framework which prioritizes and ranks the level of market price observability of inputs used in measuring investments at fair value. Market price observability is affected by a number of factors, including the type of investment and the characteristics specific to the investment. Investments with readily available active quoted prices or for which fair value can be measured from actively quoted prices generally will have a higher degree of market price observability and a lesser degree of judgment used in measuring fair value.

Based on the observability of the inputs used in the valuation techniques, the Company is required to provide disclosures on fair value measurements according to the fair value hierarchy. The fair value hierarchy ranks the observability of the inputs used to determine fair values. Investments carried at fair value are classified and disclosed in one of the following three categories:

Level 1—Valuations based on quoted prices in active markets for identical assets or liabilities that the Company has the ability to access.

- Level 2—Valuations based on inputs other than quoted prices in active markets, which are either directly or indirectly observable for essentially the full term
  of the investment. Level 2 inputs include quoted prices for similar assets in active markets, quoted prices for identical or similar assets in non-active markets
  (for example, thinly traded public companies), pricing models whose inputs are observable for substantially the full term of the investment, and pricing
  models whose inputs are derived principally from or corroborated by, observable market data through correlation or other means for substantially the full
  term of the investment.
- Level 3—Valuations based on inputs that are unobservable and significant to the overall fair value measurement. Such information may be the result of consensus pricing information or broker quotes for which sufficient observable inputs were not available.

As required by ASC 820, when the inputs used to measure fair value fall within different levels of the hierarchy, the level within which the fair value measurement is categorized is based on the lowest level input that is significant to the fair value measurement in its entirety. For example, a Level 3 fair value measurement may include inputs that are observable (Levels 1 and 2) and unobservable (Level 3). Therefore, gains and losses for such investments categorized within the Level 3 table below may include changes in fair value that are attributable to both observable inputs (Levels 1 and 2) and unobservable inputs (Level 3). The Company conducts reviews of fair value hierarchy classifications on a quarterly basis. Changes in the observability of valuation inputs may result in a reclassification for certain investments.

The Company's investment portfolio as of December 31, 2014 was comprised of debt securities and equity investments. The Company's investment portfolio as of December 31, 2013 was comprised exclusively of debt securities. The fair value determination for these investments primarily consisted of both observable (Level 2) and unobservable (Level 3) inputs.

As of December 31, 2014 and December 31, 2013, all of the Company's LMM portfolio investments consisted of illiquid securities issued by private companies. The fair value determination for the LMM portfolio investments primarily consisted of unobservable inputs. As a result, all of the Company's LMM portfolio investments were categorized as Level 3 as of December 31, 2014 and December 31, 2013.

As of December 31, 2014 and December 31, 2013, the Company's Middle Market portfolio investments consisted primarily of private placement investments in secured and unsecured debt investments and independently rated debt investments. The fair value determination for these investments consisted of a combination of observable inputs in non-active markets for which sufficient observable inputs were available to determine the fair value of these investments, observable inputs in the non-active markets for which sufficient observable inputs were not available to determine the fair value of these investments and unobservable inputs. As a result, a portion of the Company's Middle Market portfolio investments were categorized as Level 2 as of December 31, 2013. For those Middle Market portfolio investments for which sufficient observable inputs were not available to determine fair value of the investments, the Company categorized such investments as Level 3 as of December 31, 2014 and December 31, 2013.

As of December 31, 2014 and December 31, 2013, the Company's Private Loan portfolio investments primarily consisted of investments in interest-bearing debt securities in companies that are consistent with the size of companies in our LMM portfolio or our Middle Market portfolio, but are investments which have been originated through strategic relationships with other investment funds on a collaborative basis. The fair value determination for these investments consisted of a combination of observable inputs in non-active markets for which sufficient observable inputs were not available to determine the fair value of these investments and unobservable inputs. As a result, all of the Company's Private Loan portfolio investments were categorized as Level 3 as of December 31, 2014 and December 31, 2013.

As of December 31, 2014, the Company's Other Portfolio investments consisted of illiquid securities issued by private companies. The fair value determination for these investments primarily consisted of unobservable inputs. As a result, all of the Company's Other Portfolio equity investments were categorized as Level 3 as of December 31, 2014. The Company had zero Other Portfolio investments as of December 31, 2013.

The fair value determination of the Level 3 securities required one or more of the following unobservable inputs:

- Financial information obtained from each portfolio company, including unaudited statements of operations and balance sheets for the most recent period available as compared to budgeted numbers;
- Current and projected financial condition of the portfolio company;
- Current and projected ability of the portfolio company to service its debt obligations;
- Type and amount of collateral, if any, underlying the investment;
- Current financial ratios (e.g., fixed charge coverage ratio, interest coverage ratio, and net debt/EBITDA ratio) applicable to the investment;
- Current liquidity of the investment and related financial ratios (e.g., current ratio and quick ratio);

- Pending debt or capital restructuring of the portfolio company;
- Projected operating results of the portfolio company;
- Current information regarding any offers to purchase the investment;
- Current ability of the portfolio company to raise any additional financing as needed;
- Changes in the economic environment which may have a material impact on the operating results of the portfolio company;
- Internal occurrences that may have an impact (both positive and negative) on the operating performance of the portfolio company;
- · Qualitative assessment of key management;
- Contractual rights, obligations or restrictions associated with the investment;
- · Third party pricing for securities with limited observability of inputs determining the pricing; and
- Other factors deemed relevant.

The following table presents fair value measurements of the Company's investments, by major class, as ofDecember 31, 2014 according to the fair value hierarchy (in thousands):

		Fair Value Measurements											
	Level 1					Level 3		Total					
First lien secured debt investments	\$	_	\$		\$	375,038	\$	375,038					
Second lien secured debt investments		_		_		85,191		85,191					
Equity investments		_		_		11,383		11,383					
Unsecured debt investments		_		_		2,250		2,250					
Total	\$	_	\$	_	\$	473,862	\$	473,862					

The following table presents fair value measurements of the Company's investments, by major class, as ofDecember 31, 2013 according to the fair value hierarchy (in thousands):

	Fair Value Measurements											
	Level 1			Level 2		Level 3	Total					
First lien secured debt investments	\$		\$	4,728	\$	59,686	\$	64,414				
Second lien secured debt investments		_		_		2,468		2,468				
Total	\$	_	\$	4,728	\$	62,154	\$	66,882				

The following table presents fair value measurements of the Company's investments segregated by the level within the fair value hierarchy as ofDecember 31, 2014 (in thousands):

		Fair Value Measurements										
	Level	1	Level 2		Level 3	Total						
LMM portfolio investments	\$	<u> </u>		\$	33,616	\$	33,616					
Private Loan investments		_	_		47,655		47,655					
Private placement investments		_	_		391,016		391,016					
Other portfolio investments		_			1,575		1,575					
Total	\$	<u> </u>	_	\$	473,862	\$	473,862					
	<u> </u>	—————				_						

The following table presents fair value measurements of the Company's investments segregated by the level within the fair value hierarchy as of December 31, 2013 (in thousands):

	Fair Value Measurements											
	Level 1					Level 3	Total					
LMM portfolio investments	\$		\$		\$	1,500	\$	1,500				
Private Loan investments		_		_		2,906		2,906				
Private placement investments		_		4,728		57,748		62,476				
Total	\$		\$	4,728	\$	62,154	\$	66,882				

The significant unobservable inputs used in the fair value measurement of the Company's LMM equity securities, which are generally valued through an average of the discounted cash flow technique and the market comparable/enterprise value technique (unless one of these approaches is not applicable), are (i) EBITDA multiples and (ii) the weighted average cost of capital ("WACC"). Significant increases (decreases) in EBITDA multiple inputs in isolation would result in a significantly higher (lower) fair value measurement. Conversely, significant increases (decreases) in WACC inputs in isolation would result in a significantly lower (higher) fair value measurement. The significant unobservable inputs used in the fair value measurement of the Company's LMM, Middle Market and Private Loan debt investments are (i) risk adjusted discount rates used in the yield-to-maturity valuation technique (described in Note 2 - Valuation of Portfolio Investments) and (ii) the percentage of expected principal recovery. Significant increases (decreases) in any of these discount rates in isolation would result in a significantly lower (higher) fair value measurement. Significant increases (decreases) in any of these expected principal recovery percentages in isolation would result in a significantly higher (lower) fair value measurement. However, due to the nature of certain investments, fair value measurements may be based on other criteria, such as third-party appraisals of collateral and fair values as determined by independent third parties, which are not presented in the table below.

The following table, which is not intended to be all inclusive, presents the significant unobservable input of the Company's Level 3 investments as of December 31, 2014 (in thousands):

	F	air Value	Valuation Technique	Significant Unobservable Input	Range	Weighted Average (2)		
LMM equity investments \$ 9,808 Discounted Cash Flows  Market Approach/Enterprise Value								
LMM debt portfolio investments	\$	23,808	Discounted Cash Flows	Expected Principal Recovery Risk Adjusted Discount Factor	N/A 10% - 12%	100.0% 11.0%		
Private Loan investments	\$	26,713	Market Approach	Third Party Quotes	100% - 102%	100.5%		
Private Loan investments	\$	20,942	Discounted Cash Flows	Expected Principal Recovery Risk Adjusted Discount Factor	42% - 100% 5% - 10%	95.0% 7.5%		
Private placement investments	\$	391,016	Market Approach	Third Party Quotes	67% - 102%	96.3%		
Other portfolio investments	\$ \$	1,575 473,862	Market Approach	Net Asset Value	N/A	N/A		

<sup>(1)</sup> EBITDA may include proforma adjustments and/or other add-backs based on specific circumstances related to each investment.

<sup>(2)</sup> Weighted average excludes investments for which the significant unobservable input was not utilized in the fair value determination.

The following table, which is not intended to be all inclusive, presents the significant unobservable input of the Company's Level 3 investments as of December 31, 2013 (in thousands):

	F	air Value	Valuation Technique	Significant Unobservable Input	Range	Weighted Average
LMM debt portfolio investments	\$	1,500	Discounted Cash Flows Expected Principal Recovery		N/A	100.0%
				Risk Adjusted Discount Factor	12% - 18%	15.0%
Private Loan investments	\$	2,906	Market Approach	Third Party Quotes	99% - 100%	99.8%
Private placement investments	\$	57,748	Market Approach	Third Party Quotes	88% - 103%	99.7%
	\$	62,154				

The following table provides a summary of changes in fair value of the Company's Level 3 portfolio investments for theyear ended December 31, 2014 (in thousands):

Type of Investment	anuary 1, 014 Fair Value	ansfers Into Level 3 Hierarchy	Payment-in- Kind Interest Accrual	Inv	New restments (1)	Sale	s/ Repayments	A	t Unrealized ppreciation epreciation)	Net	Realized Gain (Loss)	cember 31, 4 Fair Value
LMM Equity	\$ _	\$ 	\$ _	\$	9,808	\$	_	\$	_	\$	_	\$ 9,808
LMM Debt	1,500	_	_		22,381		(90)		17		_	23,808
Private Loans	2,906	_	274		46,408		(130)		(1,803)		_	47,655
Private Placement	57,748	4,728	_		440,106		(99,158)		(12,428)		20	391,016
Other	_	_	_		1,575		_		_		_	1,575
Total	\$ 62,154	\$ 4,728	\$ 274	\$	520,278	\$	(99,378)	\$	(14,214)	\$	20	\$ 473,862

The following table provides a summary of changes in fair value of the Company's Level 3 portfolio investments for theyear ended December 31, 2013 (in thousands):

Type of Investment	anuary 1, 013 Fair Value	1	Cransfers Into Level 3 Hierarchy	Payment-in- Kind Interest Accrual	New Investments (1)		Sales/ Repayments		Net Unrealized Appreciation (Depreciation)		Net Realized Gain (Loss)		December 31, 2013 Fair Value	
LMM	\$ 4,332	\$		\$ _	\$	_	\$	(2,832)	\$	_	\$	_	\$	1,500
Private Loans	_		_	_		2,990		(24)		(60)		_		2,906
Private Placement	_		9,696	_		61,144		(13,587)		468		27		57,748
Total	\$ 4,332	\$	9,696	\$ 	\$	64,134	\$	(16,443)	\$	408	\$	27	\$	62,154

(1) Column includes changes to investments due to the net accretion of discounts/premiums and amortization of fees.

For the years ended December 31, 2014 and 2013, there were transfers of \$4.7 million and \$9.7 million, respectively, between Level 2 and Level 3 portfolio investments. The transfers represent private placement investments which are valued based upon third party quotes with limited activity and observability of inputs. In prior periods, these were classified as Level 2 fair value measurements. As of December 31, 2014, the Company obtained information regarding the quotes, including the number of quotes used to value these investments. Given the lack of observable inputs of the third party quotes, these investments were determined to be Level 3 fair value measurements as of December 31, 2014.

The composition of the Company's investments as of December 31, 2014, at cost and fair value, was as follows (in thousands):

	Investments at Cost	Cost Percentage of Total Portfolio		Investments at Fair Value	Fair Value Percentage of Total Portfolio
First lien secured debt investments	\$ 385,937	79.1 %	\$	375,038	79.1 %
Second lien secured debt investments	87,710	18.1 %		85,191	18.0 %
Equity investments	11,308	2.3 %		11,308	2.4%
Unsecured debt investments	2,574	0.5 %		2,250	0.5%
Equity warrants	75	—%		75	—%
Total	\$ 487,604	100.0%	\$	473,862	100.0%

The composition of the Company's investments as of December 31, 2013, at cost and fair value, was as follows (in thousands):

	Investments at Cost	Cost Percentage of Total Portfolio	Investments at Fair Value	Fair Value Percentage of Total Portfolio	
First Lien Secured Debt	\$ 63,945	96.3 %	\$ 64,414	96.3 %	
Second Lien Secured Debt	2,465	3.7%	2,468	3.7%	
Total	\$ 66,410	100.0%	\$ 66,882	100.0%	

The composition of the Company's investments by geographic region of the United States as of December 31, 2014, at cost and fair value, was as follows (in thousands) (since the Other Portfolio investment does not represent a single geographic region, this information excludes Other Portfolio investments):

		December 31, 2014								
	I	Investments at Cost	Cost Percentage of Total Portfolio		Investments at Fair Value	Fair Value Percentage of Total Portfolio				
Northeast	\$	128,556	26.5 %	\$	127,734	27.0 %				
Southeast		116,737	24.0 %		116,803	24.7 %				
West		77,402	15.9 %		73,993	15.7 %				
Southwest		85,291	17.5 %		77,183	16.3 %				
Midwest		57,270	11.8 %		56,970	12.1 %				
Non-United States		20,773	4.3 %	\$	19,604	4.2 %				
Total	\$	486,029	100.0%	\$	472,287	100.0%				

The composition of the Company's investments by geographic region of the United States as ofDecember 31, 2013, at cost and fair value, was as follows (in thousands):

			December	· 31,	2013	
	I	investments at Cost	Cost Percentage of Total Portfolio		Investments at Fair Value	Fair Value Percentage of Total Portfolio
Northeast	\$	20,459	30.8 %	\$	20,611	30.8 %
Southeast		11,674	17.6 %		11,771	17.6 %
West		9,254	13.9 %		9,358	14.0 %
Southwest		9,545	14.4 %		9,645	14.4 %
Midwest		11,569	17.4 %		11,575	17.3 %
Non-United States		3,909	5.9%		3,922	5.9 %
Total	\$	66,410	100.0%	\$	66,882	100.0 %

The composition of the Company's total investments by industry as of December 31, 2014 and December 31, 2013, at cost and fair value was as follows (since the Other Portfolio investment does not represent a single industry, this information excludes Other Portfolio investments):

	Cost		Fair V	due	
	December 31, 2014	December 31, 2013	December 31, 2014	December 31, 2013	
Media	9.4 %	6.7 %	9.2 %	6.7 %	
Hotels, Restaurants, and Leisure	7.5 %	5.4 %	7.6 %	5.4 %	
IT Services	7.1 %	11.2 %	7.1 %	11.3 %	
Food Products	5.1 %	1.5 %	5.1 %	1.4 %	
Oil, Gas, and Consumable Fuels	5.6 %	4.7 %	4.7 %	4.7 %	
Diversified Consumer Services	4.5 %	4.1 %	4.6 %	4.1 %	
Auto Components	3.8 %	2.2 %	3.9 %	2.2 %	
Health Care Providers and Services	3.7 %	5.6 %	3.8 %	5.6 %	
Software	3.7 %	3.7 %	3.8 %	3.7 %	
Construction and Engineering	3.5 %	—%	3.7 %	—%	
Chemicals	3.0 %	1.9 %	3.1 %	1.9 %	
Machinery	3.0 %	—%	3.1 %	—%	
Internet Software and Services	2.9 %	5.9 %	3.0 %	5.9 %	
Electronic Equipment, Instruments & Components	2.6 %	3.0 %	2.7 %	3.0 %	
Energy Equipment and Services	3.3 %	3.7 %	2.7 %	3.8 %	
Specialty Retail	2.5 %	6.6 %	2.4 %	6.6 %	
Commercial Services and Supplies	2.3 %	2.9 %	2.3 %	2.9 %	
Textiles, Apparel, & Luxury Goods	2.1 %	4.0 %	2.2 %	4.0 %	
Pharmaceuticals	2.1 %	—%	2.2 %	-%	
Tobacco	1.7 %	—%	1.8 %	—%	
Marine	1.6 %	—%	1.7 %	-%	
Leisure Equipment and Products	1.6 %	2.2 %	1.6 %	2.2 %	
Metals and Mining	1.6 %	1.4 %	1.6 %	1.3 %	
Distributors	1.6 %	—%	1.6 %	—%	
Household Products	1.6 %	—%	1.6 %	%	
Internet and Catalog Retail	1.5 %	2.2 %	1.5 %	2.2 %	
Aerospace and Defense	1.4 %	1.7 %	1.4 %	1.7 %	
Health Care Equipment and Supplies	1.4 %	1.5 %	1.4 %	1.5 %	
Diversified Telecommunication Services	1.4 %	—%	1.4 %	-%	
Insurance	1.3 %	—%	1.4 %	—%	
Automobiles	1.2 %	—%	1.3 %	-%	
Professional Services	1.2 %	2.8 %	1.2 %	2.7 %	
Healthcare Technology	1.0 %	—%	1.0 %	-%	
Air Freight & Logistics	0.6 %	—%	0.7 %	—%	
Containers and Packaging	0.5 %	—%	0.5 %	%	
Consumer Finance	0.5 %	—%	0.5 %	—%	
Life Sciences Tools and Services	0.3 %	2.2 %	0.3 %	2.2 %	
Electric Utilities	0.3 %	1.3 %	0.3 %	1.3 %	
Advertising	—%	1.0 %	-%	1.1 %	
Communications Equipment	—%	1.3 %	—%	1.3 %	
Electrical Equipment	—%	2.2 %	—%	2.2 %	
Food & Staples Retailing	—%	1.5 %	—%	1.5 %	
Restaurants	—%	2.3 %	—%	2.3 %	
Thrifts & Mortgage Finance	—%	1.1 %	—%	1.1 %	
Data Processing and Outsourced Services	%_	2.2 %	-%	2.2 %	
Total	100.0 %	100.0 %	100.0 %	100.0 %	

#### Note 4 — Borrowings

On May 24, 2012, HMS Income LLC entered into a \$15 million senior secured revolving credit facility (the "Credit Facility") with Capital One, National Association ("Capital One"). The Credit Facility had an accordion provision allowing increases in borrowing of up to \$60 million, for a total facility of up to \$75 million, subject to certain conditions. On August 16, 2013, the Company expanded the available capacity under the Credit Facility from \$15 million to \$25 million. The Credit Facility was further amended on November 25, 2013, increasing the capacity of the Credit Facility from \$25 million to \$30 million.

On March 11, 2014, the Company entered into a \$70 million senior secured revolving credit facility (the "Syndicated Credit Facility") with Capital One, as the administrative agent, and with Capital One and the other banks, (the "Lenders"). This Syndicated Credit Facility amends and restates the Credit Facility in its entirety. Borrowings under the Syndicated Credit Facility bear interest, subject to the Company's election, on a per annum basis equal to (i) the adjusted LIBOR rate plus 2.75% or (ii) the base rate plus 1.75%. The base rate is defined as the higher of (a) the prime rate or (b) the Federal Funds Rate (as defined in the credit agreement) plus 0.5%. The adjusted LIBOR rate is defined in the credit agreement for the Syndicated Credit Facility as the LIBOR rate plus such amount as adjusted for statutory reserve requirements for Eurocurrency liabilities. The Company pays unused commitment fees of 0.25% per annum on the unused lender commitment under the Syndicated Credit Facility in more than 50% of the Syndicated Credit Facility is being used and a commitment fee of 0.375% per annum on the unused lender commitments under the Syndicated Credit Facility and the Lenders entered into the First Amendment (the "First Amendment") to the Syndicated Credit Facility. The First Amendment provides for, among other things, the creation of certain structured subsidiaries of the Company (the "Structured Subsidiaries"), which are not guarantors under the Syndicated Credit Facility and which are permitted to incur debt outside of the Syndicated Credit Facility, subject to certain conditions. The assets of the Structured Subsidiaries are not considered collateral under the Syndicated Credit Facility. The First Amendment contains additional covenants such as the Company maintaining a minimum consolidated tangible net worth, excluding Structured Subsidiaries, limitations regarding industry concentration and an anti-hoarding provision to protect the collateral under the Syndicated Credit Facility. On September 22, 2014, th

Borrowings under the Syndicated Credit Facility are secured by all of the Company's assets, except the assets of Structured Subsidiaries, as well as all of the assets, and a pledge of equity ownership interests, of any future subsidiaries of the Company, which would be joined as guarantors. The credit agreement for the Syndicated Credit Facility contains affirmative and negative covenants usual and customary for credit facilities of this nature, including, but not limited to maintaining a certain interest coverage ratio and an asset coverage ratio, maintaining a minimum consolidated tangible net worth, excluding the Structured Subsidiaries, limitations regarding industry concentration, and an anti-hoarding provision to protect the collateral under the Syndicated Credit Facility. Further, the credit agreement contains usual and customary default provisions including, without limitation: (i) a default in the payment of interest and principal; (ii) insolvency or bankruptcy of the Company; (iii) a material adverse change in the Company's business; or (iv) breach of any covenant, representation or warranty in the loan agreement or other credit documents and failure to cure such breach within defined periods. Additionally, the Syndicated Credit Facility requires the Company to obtain written approval from the administrative agent prior to entering into any material amendment, waiver or other modification of any provision of the Advisory Agreement. As of December 31, 2014, the Company was not aware of any instances of noncompliance with covenants related to the Syndicated Credit Facility. The maturity date of the Syndicated Credit Facility is March 11, 2017, and the Company has two, one-year extension options subject to Lender approval.

On June 2, 2014, the Company's wholly-owned Structured Subsidiary, HMS Funding I LLC, a Delaware limited liability company ("HMS Funding"), entered into a credit agreement (the "HMS Funding Facility") among HMS Funding, as borrower, the Company, as equityholder and as servicer, Deutsche Bank AG, New York Branch ("Deutsche Bank"), as administrative agent, the financial institutions party thereto as lenders (together with Deutsche Bank, the "HMS Funding Lenders"), and U.S. Bank National Association (the "Collateral Agent"), as collateral agent and collateral custodian. The HMS Funding Facility provided for an initial borrowing capacity of \$50 million, subject to certain limitations, including limitations with respect to HMS Funding's investments, as more fully described in the HMS Funding Facility. On July 22, 2014, HMS Funding, the Company, Deutsche Bank and the Collateral Agent entered into Amendment No. 1 to the HMS Funding Facility, pursuant to which the borrowing capacity under the HMS Funding Facility was increased to \$100 million. On December 3, 2014, HMS Funding Facility to \$125 million. On February 5, 2015, HMS Funding, the Company, Deutsche Bank and the Collateral Agent entered into Amendment No. 2 to the HMS Funding Facility, pursuant to which the borrowing capacity under the HMS Funding Facility was increased to \$200 million. At HMS Funding's request and upon approval by HMS Funding Lenders, the maximum borrowings under the HMS Funding Facility can be increased by up to an additional \$50 million, in the aggregate, subject to certain limitations contained in the HMS Funding Facility, for a total maximum capacity of \$250 million. The Company contributes certain assets to HMS Funding from time to time,

as permitted under the Syndicated Credit Facility, as collateral to secure the HMS Funding Facility. The HMS Funding Facility matures on June 3, 2019.

Under the HMS Funding Facility, interest is calculated as the sum of the one-month LIBOR plus the applicable margin of 2.75%. The HMS Funding Facility provides for a revolving period until December 3, 2016, unless otherwise extended with the consent of the HMS Funding Lenders. The amortization period begins the day after the last day of the revolving period and ends on the maturity date. During the amortization period, HMS Funding cannot borrow any remaining unfunded commitment, the applicable margin will increase by 0.25%, and a portion of interest income and all principal collections are applied to the outstanding loan balance. Any outstanding loan balance is due on the maturity date. Additionally, HMS Funding will pay a utilization fee equal to 2.75% of the undrawn amount of the required utilization, which for the first 90 days of the facility was 25% of the loan commitment amount and 75% thereafter until the end of the revolving period. HMS Funding also pays an undrawn fee on the undrawn amount of commitments of 0.65% per annum, depending on the utilization of the loan commitment amount. A loan commitment amount subject to the utilization fee will not be subject to the undrawn fee.

HMS Funding's obligations under the HMS Funding Facility are secured by a first priority security interest in its assets, including all of the present and future property and assets of HMS Funding. The HMS Funding Facility contains affirmative and negative covenants usual and customary for credit facilities of this nature, including, but not limited to maintaining a positive tangible net worth, limitations on industry concentration and complying with all applicable laws. The HMS Funding Facility contains usual and customary default provisions including, without limitation: (i) a default in the payment of interest and principal; (ii) insolvency or bankruptcy of the Company; (iii) the occurrence of a change of control; or (iv) any uncured breach of a covenant, representation or warranty in the HMS Funding Facility. As of December 31, 2014, the Company was not aware of any instances of noncompliance with covenants related to the HMS Funding Facility.

As of December 31, 2014, the Company had borrowings of \$87.9 million outstanding on the Syndicated Credit Facility, and had borrowings of \$95.0 million outstanding on the HMS Funding Facility, both of which the Company estimated approximated fair value.

#### Note 5 - Financial Highlights

The following is a schedule of financial highlights of the Company for theyears ended December 31, 2014, 2013, 2012 and the period from inception (November 22, 2011) through December 31, 2011.

Per Share/Unit Data:	ed December	 nded December 31, 2013	 ded December	Incep	r the Period from tion (November 22, through December 31, 2011
Net asset value at beginning of period	\$ 8.91	\$ 8.86	\$ 9.02	\$	_
Net realized income (1) (2)	0.70	0.65	1.00		0.05
Net unrealized appreciation (depreciation) (1) (2)	(0.89)	0.16	0.08		(0.03)
Net increase (decrease) in net assets resulting from operations	(0.19)	0.81	1.08		0.02
Stockholder distributions (1) (3)	(0.70)	(0.70)	(0.94)		_
Issuance of membership units	_	_	_		9.00
Issuance of common stock above (below) net asset value (4), net of offering costs (1)	0.09	(0.06)	_		_
Impact of stock dividend	_	_	(0.20)		_
Impact of merger transaction	_	_	(0.10)		_
Other (5)	 0.29				_
Net asset value at end of the period	\$ 8.40	\$ 8.91	\$ 8.86	\$	9.02
Shares/units outstanding at end of period	30,967,120	5,396,967	1,289,472		1,111,111
Weighted average shares/units outstanding	16,022,853	2,648,689	1,151,554		1,111,111

(1)Based on weighted average number of shares of common stock outstanding for the

<sup>(2)</sup>Change in net realized income and net unrealized appreciation (depreciation) from investments can change significantly from period to period.

<sup>(3)</sup>The stockholder distributions represent the stockholder distributions declared for the period.

<sup>(4)</sup> The continuous issuance of shares of common stock may cause an incremental increase in net asset value per share due to the sale of shares at the then prevailing public offering price in excess of net asset value per share on each subscription closing date. The per share data was derived by computing (i) the sum of (A) the number of shares issued in connection with subscriptions and/or distribution reinvestment on each share transaction date times (B) the differences between the net proceeds per share and the net asset value per share on each share transaction date, divided by (ii) the weighted average shares of common stock outstanding for the period.

<sup>(5)</sup>Includes the impact of the different share amounts as a result of calculating certain per share data based on the weighted average basic shares outstanding during the period and certain per share data based on the shares outstanding as of a period end or transaction date.

	Year E	inded December 31, 2014	Yea	r Ended December 31, 2013	Yea	r Ended December 31, 2012	Inco	For the Period from eption (November 22, 1) through December 31, 2011
		(in	thousa	nds, except percentag	es)			
Net asset value at end of period	\$	260,063	\$	48,077	\$	11,423	\$	10,020
Average net assets	\$	142,603	\$	24,864	\$	10,488	\$	10,020
Average Credit Facility borrowings	\$	89,846	\$	9,660	\$	7,231	\$	7,500
Ratios to average net assets:								
Ratio of total expenses to average net assets(1)		5.62 %		4.23 %		7.05 %		0.34 %
Ratio of total expenses, excluding interest expense, to average net assets (1)		3.29 %		2.55 %		4.03 %		0.18 %
Ratio of net investment income to average net assets		7.85 %		6.86 %		10.81 %		0.55 %
Portfolio turnover ratio		38.39%		49.37%		72.81 %		—%

<sup>(1)</sup>For the year ended December 31, 2014, the Adviser waived base management fees of approximately \$1.8 million, subordinated incentive fees of approximately \$451,000, capital gains incentive fees of approximately \$0, administrative services expenses of approximately \$1.5 million and made an expense support payment to the Company of \$328,000. For the year ended December 31, 2013, the Advisers waived base management fees of approximately \$779,000, capital gains incentive fees of approximately \$5,000, administrative services expenses of approximately \$1.0 million, and made an expense support payment to the Company of \$153,000. The ratio is calculated by reducing the expenses to reflect the waiver of expenses and reimbursement of administrative services and to reflect the reduction of expenses for expense support provided by the Adviser in both periods presented. See Note 9-Related Party Transactions and Arrangements for further discussion of fee waivers and expense support provided by the Advisers.

 $8.47\,\%$ 

 $10.85\,\%$ 

2.13 %

0.22%

Total return (2)

<sup>(2)</sup>Total return is calculated on the change in net asset value per share and stockholder distributions declared per share over the reporting period.

#### Note 6 - Stockholder Distributions

The following table reflects the cash distributions per share that the Company has declared on its common stock during theyear ended December 31, 2014 (in thousands except per share amounts).

	Distri	ns	
For the Period Ended	Per Share		Amount
Three months ended December 31, 2014	\$ 0.18	\$	4,658
Three months ended September 30, 2014	\$ 0.17	\$	3,234
Three months ended June 30, 2014	\$ 0.18	\$	2,049
Three months ended March 31, 2014	\$ 0.17	\$	1,276

The following table reflects the cash distributions per share that the Company has declared on its common stock during theyear ended December 31, 2013 (in thousands except per share amounts).

	Distr	ons		
For the Period Ended	Per Share		Amount	
Three months ended December 31, 2013	\$ 0.18	\$	743	
Three months ended September 30, 2013	\$ 0.17	\$	513	
Three months ended June 30, 2013	\$ 0.18	\$	356	
Three months ended March 31, 2013	\$ 0.17	\$	243	

The following table reflects the cash distributions per share that the Company has declared on its common stock during theyear ended December 31, 2012 (in thousands except per share amounts).

		Distri	ibutio	ns
For the Period Ended	]	Per Share		Amount
Three months ended December 31, 2012	\$	0.17	\$	217
Three months ended September 30, 2012	\$	0.18	\$	199
One month ended June 30, 2012	\$	0.06	\$	65
Five months ended May 31, 2012	\$	0.53	\$	600

There were no distributions for the period from inception (November 22, 2011) to December 31, 2011.

On December 18, 2014, with the authorization of the Company's board of directors, the Company declared distributions to its stockholders for the period of January 2015 through March 2015. These distributions have been, or will be, calculated based on stockholders of record each day from January 1, 2015 through March 31, 2015 in an amount equal to \$0.00191781 per share, per day (which represents an annualized distribution yield of 7.00% based on the Company's initial public offering price of \$10.00 per share and a yield of 7.18% based on the Company's current offering price of \$9.75 per share, if it were maintained every day for a twelve-month period). Distributions are paid on the first business day following the completion of each month to which they relate.

The following table reflects the stock dividend per share that the Company has declared and issued on its common stock:

			Dividend	Shares
Date Declared	Record Date	<b>Dividend Date</b>	Percentage	Issued
September 13, 2012	September 13, 2012	September 14, 2012	2.25%	25,274

The purpose of this stock dividend was for the Company to maintain a net asset value per share that was below the then-current offering price, after deducting selling commissions and dealer manager fees, as required by the 1940 Act, subject to certain limited exceptions. The Company's board of directors determined that the Company's portfolio performance sufficiently warranted taking these actions.

The stock dividend increased the number of shares outstanding, thereby reducing the Company's net asset value per share. However, because the stock dividend was payable to all stockholders as of the designated record date in proportion to their holdings as of such date, the reduction in net asset value per share as a result of the stock dividend was offset exactly by the increase in the number of shares owned by each stockholder. Also, the stock dividend did not change any stockholder's proportionate interest in the Company,

and, therefore, it did not represent a taxable dividend. Lastly, as the overall value to the stockholder was not reduced as a result of the stock dividend, the Company's board of directors determined that the stock dividend would not be dilutive to stockholders as of the designated record date.

The Company has adopted an "opt in" distribution reinvestment plan for its stockholders. As a result, if the Company makes a distribution, its stockholders will receive distributions in cash unless they specifically "opt in" to the distribution reinvestment plan so as to have their cash distributions reinvested in additional shares of the Company's common stock.

The following table reflects the sources of the cash distributions that the Company declared and, in some instances, paid on its common stock during the early ended December 31, 2014, 2013 and 2012.

	Year Ended December 31, 2014			Year Ended De	cember 31, 2013	7	Year Ended De	ecember 31, 2012	
Source of Distribution	Γ	Distribution Amount	Percentage	 Distribution Amount	Percentage		Distribution Amount	Percentage	
Net realized income from operations (net of waiver of base management and incentive fees and expense support payment from Adviser)	\$	8,615	77%	\$ 795	43%	\$	790	73%	
Waiver of base management and incentive fees		2,274	20%	784	42%		291	27%	
Expense support payment from Adviser		328	3 %	153	8%		_	—%	
Prior period net investment income in excess of prior period distributions declared		_	—%	123	7%		_	%	
Total	\$	11,217	100%	\$ 1,855	100%	\$	1,081	100%	

The Company may fund its cash distributions from all sources of funds legally available, including Offering proceeds, borrowings, net investment income from operations, capital gains proceeds from the sale of assets, non-capital gains proceeds from the sale of assets, dividends or other distributions paid to it on account of preferred and common equity investments in portfolio companies, fee and expense waivers from its Advisers, and expense support payments from the Adviser. The Company has not established limits on the amount of funds that the Company may use from legally available sources to make distributions. The Company expects that for the foreseeable future, a portion of the distributions will be paid from sources other than net realized income from operations, which may include Offering proceeds, borrowings, fee and expense waivers from its Advisers and support payments from the Adviser. As further discussed in Note 9 - *Related Party Transactions and Arrangements*, the Adviser provided Expense Support through December 31, 2014, in order for the Company to achieve a reasonable level of expenses relative to its investment income. On September 30, 2014, the 2014 Expense Reimbursement Agreement with the Adviser was amended removing the mandatory reimbursement payment requirement, and therefore, finalizing the expense support from the Adviser. Upon finalization of the expense support, the Company recognized the expense support of \$328,000 from the Adviser. This Expense Support Payment was received by the Company on October 30, 2014. No additional Expense Support Payments were made by the Adviser in 2014. There is currently no agreement in place for the Adviser to provide Expense Support to the Company after December 31, 2014.

As a result of fee waivers under the conditional fee waiver agreement that the Company entered into with the Advisers on May 31, 2012 (we refer to this agreement, as amended from time to time, and most recently on December 30, 2013, as the "Conditional Fee Waiver Agreement"), fee waivers may be subject to repayment by the Company at the sole and absolute discretion of the Company's board of directors within three years from the date that each respective fee waiver was made. The Conditional Fee Waiver Agreement allows the Advisers to waive fees upon the occurrence of any event, in the Advisers' sole discretion, including, but neither limited to nor automatically triggered by, the Company's estimate that a distribution declared and payable to its stockholders during the fee waiver period represents, or would represent when paid, a return of capital for U.S. federal income tax purposes.

The Company's distributions may exceed its earnings, especially during the period before it has substantially invested the proceeds from the Offering. As a result, a portion of the distributions it makes may represent a return of capital for U.S. federal income tax purposes. The timing and amount of any future distributions to stockholders are subject to applicable legal restrictions and the sole discretion of the Company's board of directors.

#### Note 7 - Taxable Income

The Company has elected to be treated for U.S. federal income tax purposes as a RIC. As a RIC, the Company generally will not pay corporate-level U.S. federal income taxes on net ordinary income or capital gains that the Company distributes to its stockholders from taxable earnings and profits as distributions. The Company must generally distribute at least 90% of its investment company taxable income to maintain its RIC status. As a part of maintaining its RIC status, undistributed taxable income (subject to a 4% excise tax) pertaining to a given taxable year may be distributed up to 12 months subsequent to the end of that taxable year, provided such distributions are declared prior to the filing of the federal income tax return for the prior year. In 2014, the Company paid approximately \$1,000 with its 2013 tax year extension which was an estimate of the 4% nondeductible excise tax due; however, upon finalization of the 2013 federal tax return, none of the cumulative undistributed taxable income was subject to this 4% nondeductible excise tax since the Company distributed enough to eliminate an excise tax liability. In order to avoid this excise tax, the Company needs to distribute, during each calendar year an amount at least equal to the sum of (1) 98.0% of its net ordinary income for the calendar year, (2) 98.2% of its capital gain in excess of capital loss for the calendar year and (3) any net ordinary income and net capital gain for the preceding year that was not distributed during such year and on which the Company paid no U.S. federal income tax. None of the cumulative undistributed taxable income was subject to this 4% nondeductible excise tax, therefore the \$1,000 payment made with the extension will be returned to the Company.

The Company has formed a wholly owned subsidiary, HMS Equity Holding, LLC, which was elected to be a taxable entity (the "Taxable Subsidiary"). The Taxable Subsidiary holds equity investments in portfolio companies which are "pass through" entities for tax purposes. The Taxable Subsidiary is consolidated for U.S. GAAP reporting purposes, and the portfolio investments held by it are included in the consolidated financial statements as portfolio investments recorded at fair value. The Taxable Subsidiary permits the Company to comply with the RIC income requirements contained in the RIC tax provisions of the Code. The Taxable Subsidiary is not consolidated with the Company for income tax purposes and may generate income tax expense, or benefit, and the related tax assets and liabilities, as a result of its ownership of certain portfolio investments. This income tax expense, or benefit, if any, and the related tax assets and liabilities, are reflected in the Company's consolidated financial statements.

Ordinary distributions from a RIC do not qualify for the 20% maximum tax rate plus a 3.8% Medicare surtax, if applicable, on dividend income from domestic corporations and qualified foreign corporations, except to the extent that the RIC received the income in the form of qualifying dividends from domestic corporations and qualified foreign corporations. The tax attributes for distributions will generally include both ordinary income and capital gains but may also include qualified dividends or return of capital.

The determination of the tax attributes of the Company's distributions is made annually at the end of the Company's taxable year based upon the Company's taxable income for the full year and distributions paid for the full year. The actual tax characteristics of distributions to stockholders will be reported to stockholders annually on a Form 1099-DIV.

#### Note 8 - Supplemental Cash Flow Disclosures

Listed below are the supplemental cash flow disclosures for theyears ended December 31, 2014, 2013 and 2012 (in thousands):

Supplemental Disclosure of Cash Flow Information		ded December 1, 2014	Ye	ar Ended December 31, 2013	Ye	ar Ended December 31, 2012
Interest Paid	\$	2,795	\$	302	\$	194
Taxes Paid	\$	1	\$	6	\$	_
Supplemental Disclosure of Non-Cash Flow Information						
Stockholder distributions declared and unpaid	\$	1,760	\$	295	\$	65
Stockholder distributions reinvested	\$	4,630	\$	429	\$	6
Change in unpaid deferred offering costs	\$	1,302	\$	1,161	\$	2,121
Unpaid deferred financing costs	\$	10	\$	_	\$	_
Sale of portfolio investments to Main Street Capital Corporation	\$	_	\$	_	\$	2,250
Portfolio investments acquired from Main Street Capital Corporation	\$	_	\$	_	\$	2,250
	F-66					

#### Note 9 — Related Party Transactions and Arrangements

Advisory Agreements and Conditional Fee Waiver

As described in Note 1 -*Principal Business and Organization*, the business of the Company is managed by the Adviser (an affiliate of Hines), pursuant to the Advisory Agreement that was entered into on May 31, 2012 and renewed in May 2014. This agreement states that the Adviser will oversee the management of the Company's activities and is responsible for making investment decisions with respect to, and providing day-to-day management and administration of, the Company's investment portfolio. Additionally, the Adviser has engaged the Sub-Adviser pursuant to the Sub-Advisory Agreement to identify, evaluate, negotiate and structure the Company's prospective investments, make investment and portfolio management recommendations for approval by the Adviser, monitor the Company's investment portfolio and provide certain ongoing administrative services to the Adviser in exchange for which the Adviser will pay the Sub-Adviser fifty percent (50%) of the base management fee and incentive fees described below as compensation for its services. In addition, as of December 31, 2014 and December 31, 2013, the Company owned zero and three, respectively, investments with respect to which the Sub-Adviser provides servicing.

Pursuant to the Advisory Agreement, the Company pays the Adviser a base management fee and incentive fees as compensation for the services described above. The base management fee is calculated at an annual rate of 2% of the Company's average gross assets. The base management fee is payable quarterly in arrears, and is calculated based on the average value of the Company's gross assets at the end of the two most recently completed calendar quarters. The base management fee is expensed as incurred.

The incentive fees consist of two parts. The first part, referred to as the subordinated incentive fee on income, is calculated and payable quarterly in arrears based on preincentive fee net investment income for the immediately preceding quarter. The subordinated incentive fee on income is equal to 20% of the Company's pre-incentive fee net investment income for the immediately preceding quarter, expressed as a quarterly rate of return on adjusted capital at the beginning of the most recently completed calendar quarter, exceeding 1.875% (7.5% annualized), subject to a "catch up" feature. For purposes of this fee, adjusted capital means cumulative gross proceeds generated from sales of the Company's common stock (including proceeds from the Company's distribution reinvestment plan) reduced for non-liquidating distributions, other than distributions of profits, paid to the Company's stockholders and amounts paid for share repurchases pursuant to the Company's share repurchase program. The subordinated incentive fee on income is expensed in the quarter in which it is incurred.

The second part of the incentive fee, referred to as the incentive fee on capital gains, is an incentive fee on capital gains earned from the portfolio of the Company and is determined and payable in arrears as of the end of each calendar year (or upon termination of the Advisory Agreement). This fee equals 20.0% of the Company's incentive fee capital gains, which equals the Company's realized capital gains on a cumulative basis from inception, calculated as of the end of each calendar year, computed net of all realized capital losses and unrealized capital depreciation on a cumulative basis, less the aggregate amount of any previously paid capital gain incentive fees. At the end of each reporting period, the Company estimates the incentive fee on capital gains and accrues the fee based on a hypothetical liquidation of its portfolio. Therefore the accrual includes both net realized gains and net unrealized gains (the net unrealized difference between the fair value and the par value of its portfolio), if any. The incentive fee accrued pertaining to the unrealized gain is neither earned nor payable to the Advisers until such time it is realized.

As discussed above, the Company and the Advisers entered into the Conditional Fee Waiver Agreement pursuant to which, for the period from June 4, 2012 to December 31, 2013, the Advisers agreed to waive all fees upon the occurrence of any event, which in the Advisers' sole discretion is deemed necessary, including, but neither limited to nor automatically triggered by, the Company's estimate that a distribution declared and payable to its stockholders during the fee waiver period represents, or would represent when paid, a return of capital for U.S. federal income tax purposes. Further, the agreement contains a clause which states that subject to the approval of the Company's board of directors, in future periods previously waived fees may be paid to the Advisers, if and only to the extent that the Company's cumulative net increase in net assets resulting from operations exceeds the amount of cumulative distributions paid to stockholders. The previously waived fees are potentially subject to repayment by the Company, if at all, within a period not to exceed three years from the date of each respective fee waiver. On December 30, 2013, the Adviser entered into an amendment to the Conditional Fee Waiver Agreement extending the waiver of HMS Adviser's fees through December 31, 2014. The waiver of fees due to the Sub-Adviser ended on December 31, 2013, and beginning January 1, 2014, the Sub-Adviser no longer waived its fees under the Sub-Adviser Agreement, except the subordinated incentive fee on income for the period October 1, 2014 through December 31, 2014, totaling approximately \$226,000, which the Sub-Adviser agreed to waive.

For the years ended December 31, 2014, 2013, and 2012, the Company incurred base management fees of approximately \$5.6 million, \$779,000 and \$232,000, respectively, capital gains incentive fees of approximately \$0, \$5,000 and \$3,000, respectively, and subordinated incentive fees on income of \$451,000, \$0 and \$123,000, respectively. For the years ended December 31, 2014, 2013, and 2012, the Advisers waived base management fees of \$1.8 million, \$779,000 and \$232,000, respectively, and capital gains incentive fees of \$0, \$5,000 and \$3,000, respectively, and subordinated incentive fees on income of \$451,000, \$0 and \$123,000, respectively.

For the years ended December 31, 2014, 2013 and 2012, the Company did not record an accrual for any previously waived fees. Any future reimbursement of previously waived fees to the Advisers will not be accrued until the reimbursement of the waived fees become probable and estimable which will be upon approval of the Company's board of directors. Additionally, the reimbursement of the fees waived under the Conditional Fee Waiver Agreement are subordinate to the reimbursement of the expense support payments, which are described below.

Pursuant to the Advisory Agreement and Sub-Advisory Agreement, the Company is required to pay or reimburse the Advisers for administrative services expenses, which include all costs and expenses related to the day-to-day administration and management of the Company not related to advisory services. For the years ended December 31, 2014, 2013, and 2012, the Company incurred, and the Advisers waived the reimbursement of, administrative services expenses of approximately \$1.5 million, \$1.0 million and \$438,000, respectively. The Advisers have agreed to waive the reimbursement of administrative services expenses through December 31, 2014. The waiver of the reimbursement of administrative services expenses is not subject to future reimbursement.

On November 11, 2013, the Company entered into an Expense Support and Conditional Reimbursement Agreement (the "2013 Expense Reimbursement Agreement") with the Adviser. Under the 2013 Expense Reimbursement Agreement, until December 31, 2013 or a prior date mutually agreed to by both parties, the Adviser agreed to pay to the Company up to 100% of the Company's operating expenses (the "Expense Support Payment"). Operating expenses are defined as 2013 third party operating costs and expenses incurred by the Company under generally accepted accounting principles for investment management companies. Any Expense Support Payments paid by the Adviser are subject to conditional reimbursement by the Company upon a determination by the board of directors of the Company that the Company has achieved a reasonable level of expenses relative to its investment income. Any repayment of Expense Support Payments will be made within a period not to exceed three years from the date each respective Expense Support Payment is determined. Pursuant to the terms of the 2013 Expense Reimbursement Agreement, for the year ended December 31, 2013, the Adviser made an Expense Support Payment to the Company of \$153,000.

On December 30, 2013, the Company and the Adviser agreed to an Expense Support and Conditional Reimbursement Agreement, which was subsequently amended on March 31, 2014, June 30, 2014 and September 30, 2014 (as amended, the "2014 Expense Reimbursement Agreement"). Under the 2014 Expense Reimbursement Agreement, until December 31, 2014 or a prior date mutually agreed to by both parties, the Adviser, at its sole discretion, will pay to the Company up to 100% of the Company's operating expenses, (an "Expense Support Payment"), in order for the Company to achieve a reasonable level of expenses relative to its investment income (the "Operating Expense Objective"). Under the 2014 Expense Reimbursement Agreement, operating expenses are defined as third party operating costs and expenses incurred by the Company between January 1, 2014, and December 31, 2014, under generally accepted accounting principles for investment management companies. The Board, in its discretion, may approve the repayment of unreimbursed Expense Support Payments (a "Reimbursement Payment") upon a determination by the Board that the Company has achieved the Operating Expense Objective in any quarter following receipt by the Company of an Expense Support Payment. Under the 2014 Expense Reimbursement Agreement, any unreimbursed Expense Support Payment may be reimbursed by the Company within a period not to exceed three years from the date each respective Expense Support Payment was determined, but only after any Expense Support Payment amounts have been reimbursed under the 2013 Expense Reimbursement Agreement. Any Expense Support Payments that remain unreimbursed three years after such payment will be permanently waived. The 2014 Expense Reimbursement Agreement may be terminated by the Company at any time, and shall automatically terminate upon termination of the Advisory Agreement or upon liquidation or dissolution of the Company. During the year ended December 31, 2014, the Company has recognized an Expense Support Payment of \$328,000, which the Adviser paid to the Company on October 30, 2014. The Expense Support Payment from the Adviser of \$328,000 may be reimbursed by the Company within a period not to exceed three years, subject to approval by the Company's Board. As discussed above, the reimbursement of this Expense Support Payment from the Company to the Adviser is only permitted after the reimbursement of the Expense Support Payment of \$153,000 that was made in 2013.

The table below presents the fees and expenses waived by the Advisers and the timing of potential reimbursement of waived fees. Previously waived fees will only be reimbursed with the approval of the Company's board of directors and if the "operating expense ratio" (as described in footnote 4 to the table below) is equal to or less than the Company's operating expense ratio at the time the corresponding fees were waived and if the annualized rate of the Company's regular cash distributions to stockholders is equal to or greater than the annualized rate of the Company's regular cash distributions at the time the corresponding fees were waived.

Period Ended	Amount of Fee Waivers 1 and Expense Support Payments (in thousands)(1)	Expiration of the Advisers' Right to Receive Reimbursement of Previously Waived Fees and Expense Support Payments(2)	Amount of Administrative Expense Waivers (in thousands)(3)	Operating Expense Ratio as of the Date of the Fee Waivers(4)	Distribution Rate as of the Date of the Fee Waivers(5)
June 30, 2012	\$49	June 30, 2015	\$25	1.35%	7.00%
September 30, 2012	\$152	September 30, 2015	\$129	1.97%	7.00%
December 31, 2012	\$157	December 31, 2015	\$284	2.96%	7.00%
March 31, 2013	\$84	March 31, 2016	\$233	1.86%	7.00%
June 30, 2013	\$118	June 30, 2016	\$222	1.36%	7.00%
September 30, 2013	\$268	September 30, 2016	\$234	1.22%	7.00%
December 31, 2013	\$467	December 31, 2016	\$329	0.49%	7.00%
March 31, 2014	\$303	March 31, 2017	\$329	1.28%	7.00%
June 30, 2014	\$551	June 30, 2017	\$385	1.28%	7.00%
September 30, 2014	\$1,149	September 30, 2017	\$371	1.23%	7.00%
December 31, 2014	\$599	December 31, 2017	\$412	1.70%	7.00%

Annualizad

- (1)Fees waived pursuant to the Conditional Fee Waiver Agreement and Expense Support Payments pursuant to the 2013 and 2014 Expense Reimbursement Agreements.
- (2)Subject to the approval of the Company's board of directors, in future periods, previously waived fees may be paid to the Advisers, if the Company's cumulative net increase in net assets resulting from operations exceeds the amount of cumulative distributions paid to stockholders. The previously waived fees are potentially subject to repayment by the Company, if at all, within a period not to exceed three years from the date of each respective fee waiver. Additionally, the reimbursement of the fees waived under the Conditional Fee Waiver Agreement are subordinate to the reimbursement of the Expense Support Payments made pursuant to the 2013 and 2014 Expense Reimbursement Agreements. To date, none of the previously waived fees and Expense Support Payments have been approved for reimbursement by the Company's board of directors.
- (3)The Advisers have agreed to permanently waive reimbursement by the Company of administrative expenses through December 31, 2014. The administrative expenses are waived on a quarterly basis and are not eligible for future reimbursement from the Company to the Advisers.
- (4)The "Operating Expense Ratio" is calculated on a quarterly basis as a percentage of average net assets and includes all expenses borne by the Company, except for base management and incentive fees and administrative expenses waived by the Advisers and organizational and offering expenses. For the quarter ended December 31, 2013, expenses have been reduced by \$153,000, the amount of the Expense Support Payment received in 2013 from the Adviser. For the quarter ended September 30, 2014, expenses have been reduced by \$328,000, which Expense Support Payment was received from the Adviser on October 30, 2014.
- (5)"Annualized Distribution Rate" equals \$0.00191781 per share, per day (which represents an annualized distribution yield of 7.00% based on the initial public offering price of \$10.00 per share and a yield of 7.18% based on the Company's current offering price, effective January 15, 2015, of \$9.75 per share if it were maintained every day for a twelve-month period). "Annualized Distribution Rate" does not include the special stock dividend paid to stockholders on September 14, 2012.

As discussed in Note 2 -Basis of Presentation and Summary of Significant Accounting Policies - Organizational and Offering Costs, as of December 31, 2014 and December 31, 2013, the Adviser and Sub-Adviser have incurred approximately \$6.8 million and \$4.3 million, respectively, of Offering costs on the Company's behalf. On May 31, 2012, the Company has recorded a due to affiliate liability and capitalized the deferred Offering costs as it is expected that the Company will raise sufficient capital that it will be required to reimburse the Advisers for these costs. As of December 31, 2014, the balance of the due to affiliate liability was\$2.4 million. On a regular basis, management reviews capital raise projections to evaluate the likelihood of the capital raise reaching a level that would require the Company to reimburse the Adviser for the Offering costs incurred on the Company's behalf. Based on the \$6.8 million of offering costs incurred by the Advisers through December 31, 2014, the Company would have to raise approximately \$453.3 million to be obligated to reimburse the Advisers for all of these costs. Commencing with the Company's initial closing, which occurred on September 17, 2012, and continuing with every closing thereafter, 1.5% of the proceeds of such closings will be amortized as a charge to additional paid in capital and a reduction of deferred offering costs, until such asset is fully amortized. As of December 31, 2014, approximately \$4.4 million has been amortized. The Company expects to reimburse the Advisers for such costs incurred on its behalf on a monthly basis up to a maximum aggregate amount of 1.5% of the gross Offering proceeds.

The table below outlines fees incurred and expense reimbursements payable to Hines, Main Street and their affiliates for theyears ended December 31, 2014, 2013 and 2012 and amounts unpaid as of December 31, 2014 and 2013 (in thousands).

			Unpaid as of					
Type and Recipient	Year Ender December 3 2014		Year Ended December 31, 2013	Year Ended December 31, 2012	Dec	cember 31, 2014	Dec	ember 31, 2013
Base Management Fees (1) - the Adviser, Sub-Adviser	\$ 3,	755	\$ 	\$ —	\$	2,080	\$	_
Incentive Fees on Income (1) - the Adviser, Sub-Adviser		_	_	_		_		_
Capital Gains Incentive Fee (1) - the Adviser, Sub-Adviser		_	_	_		_		_
Offering Costs - the Adviser, Sub-Adviser	2,	495	1,792	2,529		2,388		3,690
Expense Support from Adviser (2)	(	328)	(220)	_		_		67
Other (3) - the Adviser		402	349	393		62		20
Interest Expense – Main Street Capital Corporation		_	_	101		_		_
Management Fees - Main Street Capital Corporation		_	_	15		_		_
Selling Commissions - Dealer Manager	15,	538	2,531	76		_		(5)
Dealer Manager Fee - Dealer Manager	7,	437	1,195	33		_		(1)
Due to Affiliates					\$	4,530	\$	3,771

- (1)Net of amounts waived by the Adviser and Sub-Adviser.
- (2)Pursuant to the 2013 Expense Reimbursement Agreement, the Adviser made a payment of \$220,000 to the Company in December 2013, based upon estimates of Company's operating expenses. Upon finalization of Company's financial statements, the Company determined that the 2013 Expense Support Payment was \$67,000 higher than required for the Company to achieve the Operating Expense Objective for 2013, as defined in the 2013 Expense Reimbursement Agreement. As of December 31, 2013, the Company owed the Adviser \$67,000 for this overpayment, which was made in the first quarter of 2014. As discussed above, expense support of \$328,000 has been recognized for the year ended December 31, 2014. This amount was received by the Company on October 30, 2014.
- (3)Includes amounts the Adviser paid on behalf of the Company such as general and administrative services expenses.

#### Note 10 - Share Repurchase Plan

The Company conducts quarterly tender offers pursuant to its share repurchase program. Under the terms of the plan, the Company will offer to purchase shares at the net asset value per share, as determined within 48 hours prior to the repurchase date. The Company currently limits the number of shares to be repurchased (i) during any calendar year to the proceeds it receives from the issuance of shares of its common stock under its distribution reinvestment plan during the trailing four quarters and (ii) in any calendar quarter to 2.5% of the weighted average number of shares of common stock outstanding during the trailing four quarters. At the discretion of the Company's board of directors, the Company may also use cash on hand, cash available from borrowings and cash from the sale of investments as of the end of the applicable period to repurchase shares. The Company's board of directors may amend, suspend or terminate the share repurchase program upon 30 days' notice. The Company's first repurchase date was October 1, 2013. Since inception of our share repurchase program, the Company funded the repurchase of \$162,000 in shares. For the years ended December 31, 2014 and 2013, the Company funded approximately \$158,000 and \$4,000 respectively for shares tendered for repurchase under the plan approved by the board of directors. Since inception of the share repurchase program, the Company has funded all redemption requests validly tendered and not withdrawn.

#### Note 11 - Commitments and Contingencies

At December 31, 2014, the Company had a total of approximately \$6.4 million in outstanding commitments comprised of (i) four commitments to fund revolving loans that had not been fully drawn or term loans that had not been funded and (ii) one capital commitment that had not been fully called.

#### Note 12 – Subsequent Events

From January 1, 2015 through February 28, 2015, the Company has raised approximately \$64.3 million in the public offering. During this period, the Company has funded approximately \$132.8 million in investments and received proceeds from repayments and dispositions of approximately \$12.3 million.

On January 5, 2015, the Company had two investments, with one portfolio company, with a combined principal balance of \$4.4 million that were scheduled to mature. The borrower on these investments failed to repay the principal and accrued interest that was due on that date. The failure to repay constituted an event of default, and the Company is currently working with the borrower to maximize recovery of the amounts borrowed.

On January 9, 2015, the Company decreased its public offering price from \$10.00 per share to \$9.75 per share. This decrease in the public offering price will be effective as of our January 15, 2015 weekly closing. In accordance with the Company's share pricing policy, its board of directors determined that a reduction in the public offering price per share was warranted following a decline in our estimated net asset value per share to an amount more than 5% below our then-current net offering price. The decline in the estimated net asset value per share was primarily driven by the recent impact of broad price declines in the high yield bond and leveraged loan markets and the effect of declining oil prices on the Company's investments in companies in the oil and gas sector. As a result of the decrease in the public offering price per share, the maximum combined sales commission and dealer manager fee per share and the net proceeds per share will correspondingly decrease from \$1.00 to \$0.97 and \$9.00 to \$8.78, respectively.

Effective as of February 3, 2015, the board of directors of the Company elected David M. Covington to the newly created position of Chief Accounting Officer and Treasurer of the Company and the general partner of the Adviser. In these positions, Mr. Covington is responsible for the oversight of the treasury, accounting, financial reporting and SEC reporting functions. He is also responsible for establishing the companies' accounting policies and ensuring compliance with those policies.

On February 4, 2015, the Company's wholly-owned Structured Subsidiary, the Company, Deutsche Bank and the Collateral Agent entered into the Third Amendment to the HMS Funding Facility increasing the borrowing capacity to \$200 million. No other terms or conditions were modified as a result of this agreement.

On February 12, 2015, the Company filed a tender offer statement on Schedule TO with the SEC, to commence an offer by the Company to purchase, as approved by the board of directors, 400,571.32 shares of the Company's issued and outstanding common stock, par value \$0.001 per share. The offer is for cash at a purchase price equal to the net asset value per share to be determined within 48 hours of the repurchase date.

On March 2, 2015, the Advisers entered into an agreement which allowed the Adviser to waive subordinated incentive fees on income that would have otherwise been payable to the Sub-Adviser for the quarter ended December 31, 2014.

### Note 13 – Quarterly Financial Data (UNAUDITED)

The following table presents selected unaudited quarterly financial data for each quarter during theyears ended December 31, 2014, 2013 and 2012 (in thousands except per share and per unit amounts):

	Quarter Ended							
	N	Iarch 31, 2014		June 30, 2014	Se	ptember 30, 2014	De	ecember 31, 2014
Total interest income	\$	1,661	\$	3,210	\$	5,647	\$	8,695
Net investment income	\$	824	\$	1,845	\$	3,673	\$	4,855
Net realized gain (loss) from investments		69		82		65		(196)
Net unrealized appreciation (depreciation)	\$	228	\$	44	\$	(1,900)	\$	(12,586)
Net increase (decrease) in net assets resulting from operations	\$	1,121	\$	1,971	\$	1,838	\$	(7,927)
Net investment income per share/unit - basic and diluted	\$	0.11	\$	0.16	\$	0.20	\$	0.18
Net increase (decrease) in net assets resulting from operations per share/unit – basic and diluted	\$	0.15	\$	0.17	\$	0.10	\$	(0.30)

	Quarter Ended							
	Marc	h 31, 2013		June 30, 2013	Sep	tember 30, 2013	D	ecember 31, 2013
Total interest income	\$	392	\$	559	\$	808	\$	999
Net investment income	\$	101	\$	297	\$	498	\$	809
Net realized gain from investments		_		4		_		23
Net unrealized appreciation (depreciation)	\$	207	\$	(69)	\$	250	\$	33
Net increase in net assets resulting from operations	\$	308	\$	232	\$	748	\$	865
Net investment income per share/unit - basic and diluted	\$	0.07	\$	0.15	\$	0.17	\$	0.19
Net increase in net assets resulting from operations per share/unit – basic and diluted	\$	0.22	\$	0.11	\$	0.26	\$	0.21

			Quart	er En	ided		
	Marc	h 31, 2012	June 30, 2012	Se	ptember 30, 2012	D	ecember 31, 2012
Total interest income	\$	415	\$ 410	\$	464	\$	584
Net investment income	\$	339	\$ 271	\$	262	\$	262
Net realized gain from investments		_	_		12		2
Net unrealized appreciation (depreciation)	\$	155	\$ (2)	\$	33	\$	(99)
Net increase in net assets resulting from operations	\$	494	\$ 269	\$	307	\$	165
Net investment income per share/unit - basic and diluted	\$	0.30	\$ 0.24	\$	0.23	\$	0.22
Net increase in net assets resulting from operations per share/unit – basic and diluted	\$	0.44	\$ 0.24	\$	0.27	\$	0.13

#### Report of Independent Registered Public Accounting Firm

Board of Directors and Stockholders HMS Income Fund, Inc.

We have audited in accordance with the standards of the Public Company Accounting Oversight Board (United States) the consolidated financial statements of HMS Income Fund, Inc. (a Maryland corporation) and subsidiaries (the "Company") referred to in our report dated March 3, 2015, which is included in the annual report on Form 10-K. Our audits of the basic consolidated financial statements included the financial statement schedule listed in the index appearing under Item 15(b), which is the responsibility of the Company's management. In our opinion, this financial statement schedule, when considered in relation to the basic consolidated financial statements taken as a whole, presents fairly, in all material respects, the information set forth therein.

/s/ GRANT THORNTON LLP

Houston, Texas March 3, 2015

# HMS Income Fund, Inc. Consolidated Schedule of Investments in and Advances to Affiliates Year ended December 31, 2014

Company	Investments (1)	Amount of Interest or Dividends Credited to Income (2)	ecember 31, 2013 Value	A	Gross dditions (3)	D	Gross eletions (4)	December 31, 2014 Value
Control Investments								
GRT Rubber Technologies, LLC	LIBOR Plus 9.00% (Floor 1.00%), Current Coupon 10.00%, Secured Debt	\$ 30	\$ _	\$	8,086	\$	_	\$ 8,086
	Common Stock	_	_		6,435		_	6,435
	Total Control	\$ 30	\$ _	\$	14,521	\$	_	\$ 14,521
						-		
Affiliate Investments								
AFG Capital Group, LLC	11.00% Secured Debt	\$ 30	\$ _	\$	1,596	\$	_	\$ 1,596
	Common Stock	_	_		300		_	300
	Warrants	_	_		65		_	65
Mystic Logistics, Inc.	12.00% Secured Debt	114	_		2,427		_	2,427
	Common Stock	_	_		680		_	680
SoftTouch Medical Holdings, LLC	12.00% Secured Debt	 26	_		1,471		_	1,471
	Common Stock	_	_		885		_	885
	Total Affiliate	\$ 170	\$ _	\$	7,424	\$	_	\$ 7,424

This schedule should be read in conjunction with HMS Income Fund's Consolidated Financial Statements, including the Consolidated Schedule of Investments and Notes to the Consolidated Financial Statements.

- (1) The principal amount, the ownership detail for equity investments and if the investment is income producing is shown in the Consolidated Schedule of Investments.
- (2) Represents the total amount of interest, fees or dividends credited to income for the portion of the year an investment was included in Control or Affiliate categories, respectively. For investments transferred between Control and Affiliate categories during the year, any income related to the time period it was in the category other than the one shown at year end is included in "Income from investments transferred from Control during the year" or "Income from investments transferred from Affiliate during the year".
- (3) Gross additions include increases in the cost basis of investments resulting from new portfolio investment, follow on investments and accrued PIK interest, and the exchange of one or more existing securities for one or more new securities. Gross Additions also include net increases in unrealized appreciation or net decreases in unrealized depreciation as well as the movement of an existing portfolio company into this category and out of a different category.
- (4) Gross reductions include decreases in the cost basis of investments resulting from principal repayments or sales and the exchange of one or more existing securities for one or more new securities. Gross reductions also include net increases in unrealized depreciation or net decreases in unrealized appreciation as well as the movement of an existing portfolio company out of this category and into a different category.

### APPENDIX A: FORM OF SUBSCRIPTION AGREEMENT



	Investment Amount \$ (The minimum investment is \$2,500)				<ul><li>☐ Initial Purchase</li><li>☐ Subsequent Pur</li></ul>	chase
	cumulation Please link the tarchases will receive any disc				elow for rights of ac	cumulation privileges, s
Fax ID/SSN or Accou	-			ount Number	Tax ID/SSN	or Account Number
if you qualify. (De	ion Purchase Please check signate purchase type below) BASED (3937) BRO PE (Select only one)	this box if you are		er a Net Commission Purch		us for details to determin
	lon-Custodial Account	Туре			ty Custodial Ac	count Type
BROKERAGE ACCOL	JNT NUMBER		_ (	Custodian Account Nu	MBER	<del></del>
The second second second second	R JOINT TENANT WITH RIG		Maria de Mar	☐ IRA		
	ON DEATH Optional designation or Puerto Rico residents. See .		or	☐ ROTH IRA		
2-2		section 3D.		SEP IRA		
TENANTS IN C				SIMPLE IRA		
COMMUNITY I				OTHER		
UNIFORM GIF State of	T/TRANSFER TO MINORS			Custodian Inform	MATION (To be com	ipleted by Custodian)
PENSION PLA	N Include Certification of Inv	estment Powers For	orm	CUSTODIAN NAME		
TRUST Include	Certification of Investment Po	owers Form	6.2250	Custodian Tax ID #		
CORPORATION Corporate Reson	Certification of Investment Pa N / PARTNERSHIP / OTHE lution or Partnership Agreeme	R				
CORPORATION Corporate Reson	N / PARTNERSHIP / OTHE lution or Partnership Agreeme  PRMATION  (Investor/Trustee/Executor/A address MUST be provided. So	R int Required uthorized Signatory ee Section 4 if mail:	y Information ling address Last Name	CUSTODIAN PHONE #  on)  s is different than residentia	al street address.) Gender	
CORPORATION Corporate Reson  NVESTOR INFO Investor Name (Residential street of	N / PARTNERSHIP / OTHE Iution or Partnership Agreeme PRMATION (Investor/Trustee/Executor/A address MUST be provided. Si	R int Required uthorized Signatory ee Section 4 if mail: (MI)	y Informatii ing addres: Last Nam	CUSTODIAN PHONE #  on)  s is different than residentia	al street address.) Gender	e Phone Number
CORPORATION Corporate Reson NVESTOR INFO Investor Name (Residential street of First Name Social Security N Residential Street	N / PARTNERSHIP / OTHE Intrion or Partnership Agreeme DRMATION (Investor/Trustee/Executor/A address MUST be provided. S. umber	ent Required  uthorized Signatory ee Section 4 if mail.  (MI)  Date of Birth	y Informatiing address Last Name (MM/DDA	CUSTODIAN PHONE #  on)  s is different than residentia  e	al street address.) Gender Daytim	1
CORPORATIOI Corporate Reson NVESTOR INFO Investor Name (Residential street of First Name Social Security N Residential Street If Non-U.S. Citiz	N / PARTNERSHIP / OTHE Intrion or Partnership Agreeme PRMATION (Investor/Trustee/Executor/A address MUST be provided. S. Immber t Address	ent Required  unthorized Signatory ee Section 4 if mail:  (MI)  Date of Birth	y Information address Last Name (MM/DD/City)	CUSTODIAN PHONE #  on) s is different than residentia  e  YYYY)	al street address.) Gender Daytim	e Phone Number
CORPORATION Corporate Reson NVESTOR INFO Investor Name (Residential street of First Name Social Security N Residential Street If Non-U.S. Citiz	N / PARTNERSHIP / OTHE Illution or Partnership Agreeme  DRMATION  (Investor/Trustee/Executor/A address MUST be provided. Si  umber  t Address  zen, Specify Country of Citiz  Non-Resident Alien	ent Required  uthorized Signatory ee Section 4 if mail:  (MI)  Date of Birth  enship and Select (Attach a complete)	y Informatiing address Last Name (MM/DD/) City t One beloved Form Wil	CUSTODIAN PHONE #  on) s is different than residentic  e  YYYY)  w (required) 3-BEN)	al street address.) Gender Daytim	e Phone Number Zip Code
CORPORATION Corporate Reson NVESTOR INFO Investor Name (Residential street of First Name Social Security N Residential Street If Non-U.S. Citiz	N / PARTNERSHIP / OTHE Intrion or Partnership Agreeme PRMATION (Investor/Trustee/Executor/A address MUST be provided. S. Immber t Address	ent Required  uthorized Signatory ee Section 4 if mails  (MI)  Date of Birth  enship and Select (Attach a complete	y Informatiing address Last Name (MM/DD/) City t One beloved Form Wil	CUSTODIAN PHONE #  On) s is different than residentic  (YYYY)  W (required)  3-BEN)  ormation, if applicable)	al street address.)  Gender  Daytime	e Phone Number  Zip Code  Ditizenship
CORPORATION Corporate Reson NVESTOR INFO Investor Name (Residential street of First Name Social Security N Residential Street If Non-U.S. Citiz Resident Alien Co-Investor Name	N / PARTNERSHIP / OTHE Illution or Partnership Agreeme  DRMATION  (Investor/Trustee/Executor/A address MUST be provided. Si  umber  t Address  zen, Specify Country of Citiz  Non-Resident Alien	ent Required  uthorized Signatory ee Section 4 if mails  (MI)  Date of Birth  enship and Select (Attach a complete	y Information address Last Name (MM/DD/) City t One belowed Form Wagnatory Info	CUSTODIAN PHONE #  On) s is different than residentic  (YYYY)  W (required)  3-BEN)  ormation, if applicable)	al street address.)  Gender  Daytime  State  Country of C	e Phone Number  Zip Code  Ditizenship
CORPORATION Corporate Reson NVESTOR INFO Investor Name (Residential street of First Name Social Security N Residential Street If Non-U.S. Citiz Resident Alien Co-Investor Name	N / PARTNERSHIP / OTHE Intrion or Partnership Agreeme Intrion or Partnership Agreeme Intrion or Partnership Agreeme Intrion of Partnership Agreeme Intrinsic of Partnership Agreeme Intri	ent Required  uthorized Signatory ee Section 4 if mails  (MI)  Date of Birth  enship and Select (Attach a complete	y Information address Last Name (MM/DD/) City t One belowed Form Was anatory Info	CUSTODIAN PHONE #  on) s is different than residentia e  YYYY)  W (required) 3-BEN)  ormation, if applicable)	al street address.)  Gender  Daytime  State  Country of Gender	e Phone Number  Zip Code  Ditizenship
CORPORATION Corporate Reson NVESTOR INFO Investor Name (Residential street of First Name Social Security N Residential Street If Non-U.S. Citiz Resident Alien First Name	N / PARTNERSHIP / OTHE Iution or Partnership Agreeme  DRMATION  I (Investor/Trustee/Executor/A address MUST be provided. Si  umber  t Address  Non-Resident Alien  me (Co-Investor/Co-Trustee	ent Required  uthorized Signatory ee Section 4 if mails  (MI)  Date of Birth  enship and Select (Attach a complete (MI)	y Information address Last Name (MM/DD/) City t One belowed Form Was anatory Info	CUSTODIAN PHONE #  on) s is different than residentia e  YYYY)  W (required) 3-BEN)  ormation, if applicable)	al street address.)  Gender  Daytime  State  Country of Gender	e Phone Number  Zip Code  Ditizenship
CORPORATION Corporate Reson NVESTOR INFO Investor Name (Residential street of First Name Social Security N Residential Street If Non-U.S. Citiz Resident Alien First Name Social Security N Resident Alien First Name	N / PARTNERSHIP / OTHE Iution or Partnership Agreeme  DRMATION  I (Investor/Trustee/Executor/A address MUST be provided. Si  umber  t Address  Non-Resident Alien  me (Co-Investor/Co-Trustee	ent Required  unthorized Signatory ee Section 4 if mails  (MI)  Date of Birth  enship and Select (Attach a complete (MI)  Date of Birth	y Information address Last Name (MM/DD/) City t One belowed Form Was gnatory Info Last Name (MM/DD/) City	CUSTODIAN PHONE #  On)  is is different than residentic  (required)  B-BEN)  Ormation, if applicable)  (YYYY)	al street address.)  Gender  Daytime  State  Country of Gender  Daytime	e Phone Number  Zip Code  Citizenship

Entity Name		Tax ID No	umber	Date of Trust	Exemptions	instructions at www.irs
Entity Type (Sel	ect one. Required	I)			Exempt payee	
Retirement F	Plan Trust	S-Corp C-Cor	p LTC	Partnership	3 (4 (3)	m FATCA reporting
First Name	(MI)	eficiary Date of Birth requir Last Name	SSN:	Date of Birth	(MM/DD/YYYY)	Primary Secondary
First Name	(MI)	Last Name	SSN:	Date of Birth	(MM/DD/YYYY)	Primary Secondary
First Name	(MI)	Last Name	SSN:	Date of Birth	(MM/DD/YYYY)	☐ Primary ☐ Secondary
First Name	(MI)	Last Name	SSN:	Date of Birth	(MM/DD/YYYY)	Primary Secondary
	BBESS	fferent than residential s	street address pro	wided in Section 3A)		
	DRESS (If di	yjerera mear restereraters	04.	Chain	Zin O	a ala
MAILING AD Address	DRESS (If di		City	State	Zip G	ode
Address  SELECT HO'  Complete this se	W YOU WAN	NT TO RECEIVE YO	OUR DISTRIBI	UTIONS (Select only o	ne) putions.	ode
Address  SELECT HOTO  Complete this se  I hereby subsc	W YOU WAN ction to enroll in tribe for Shares o	NT TO RECEIVE YO the Distribution Reinvestn of HMS Income Fund, Inc.	OUR DISTRIBING THE PLAN OF T	UTIONS (Select only o	ne) putions.	ode
Address  SELECT HOTO Complete this se I hereby subsc  A.  Distri	W YOU WAN ction to enroll in pribe for Shares of bution Reinves	NT TO RECEIVE YO the Distribution Reinvestn of HMS Income Fund, Inc. stment Plan (See Prospec	DUR DISTRIBI ment Plan or to ele , and elect the dist tus for details)	UTIONS (Select only a ct to receive cash distribution option indicated	ne) outions. d below:	ode
Address  SELECT HOTO Complete this se I hereby subsc  A.  Distri	W YOU WAN ction to enroll in pribe for Shares of bution Reinves	NT TO RECEIVE YO the Distribution Reinvestn of HMS Income Fund, Inc.	DUR DISTRIBI ment Plan or to ele , and elect the dist tus for details)	UTIONS (Select only a ct to receive cash distribution option indicated	ne) outions. d below:	ode
Address  SELECT HOTO Complete this se I hereby subsc  A.	W YOU WAN ction to enroll in bribe for Shares of bution Reinves dial held account	NT TO RECEIVE YO the Distribution Reinvestn of HMS Income Fund, Inc. stment Plan (See Prospec	DUR DISTRIBUTION OF THE PLAN OF THE PLAN OF THE DISTRIBUTION OF THE PLAN OF TH	UTIONS (Select only a ct to receive cash distribution option indicated ust be sent to the Custodia.	ne) putions. d below:	ode
Address  SELECT HOLE  Complete this se I hereby subsc  A. Distri  For Custo  B. Cash	W YOU WAN ction to enroll in rribe for Shares of bution Reinves dial held account	NT TO RECEIVE YO the Distribution Reinvestn of HMS Income Fund, Inc. stment Plan (See Prospec ts, if you elect cash distribu	DUR DISTRIBITION OF THE Plan or to elect the distribution of the funds muthons	UTIONS (Select only a ct to receive cash distribution option indicated ust be sent to the Custodia.	ne) putions. d below:	ode
Address  SELECT HOTO  Complete this se  I hereby subsc.  A. Distri  For Custo  B. Cash  C. Cash	W YOU WAN otion to enroll in bribe for Shares of bution Reinves dial held account /Check Mailed	NT TO RECEIVE YC the Distribution Reinvestn of HMS Income Fund, Inc. strment Plan (See Prospect ts, if you elect cash distribut to the address set forth	DUR DISTRIBITION OF THE Plan or to elect the distribution of the funds muthons	UTIONS (Select only a ct to receive cash distribution option indicated ust be sent to the Custodia.	ne) outions. d below: un. tors only.)	ode
Address  SELECT HOTO  Complete this se  I hereby subsc.  A. Distri  For Custo  B. Cash  C. Cash	W YOU WAN otion to enroll in bribe for Shares of bution Reinves dial held account /Check Mailed	NT TO RECEIVE YC the Distribution Reinvestn of HMS Income Fund, Inc. stment Plan (See Prospect ts, if you elect cash distribu- to the address set forth to Third Party/Custodia	DUR DISTRIBITION OF THE Plan or to elect the distribution of the funds muthons	UTIONS (Select only a ct to receive cash distribution option indicated ust be sent to the Custodial Invested Invested in the Custodial Invested in I	ne) putions. d below:  un.  tors only.)	ode  Account Number (Re.

D. Cash/Direct Deposit Attach a pre-printed voided check. (Non-Custodial Investors Only)

I authorize HMS Income Fund, Inc. or its agent to deposit my distribution into my checking or savings account. This authority will remain in force until I notify HMS Income Fund, Inc. in writing to cancel it. In the event that HMS Income Fund, Inc. deposits funds erroneously into my account, they are authorized to debit my account for an amount not to exceed the amount of the erroneous deposit.

Financial Institution Name Mailing Address City State

Your Bank's ABA Routing Number Your Bank Account Number

PLEASE ATTACH A PRE-PRINTED VOIDED CHECK

6	BROKER-DEALER/FINANCIAL	ADVISOR INFORMATION	(Required Information. All	fields must be com	pleted)	)
---	-------------------------	---------------------	----------------------------	--------------------	---------	---

The Financial Advisor must sign below to complete the order. The Financial Advisor hereby warrants that he/she is duly licensed and may lawfully sell Shares in the state designated as the investor's legal residence.

Broker-Dealer	Financial Advis	or Name	Check if you are a Registered Investment Advisor (RIA)
Advisor Mailing Address			
City		State	Zip Code
Financial Advisor Number	Branch Number	Telephone Number	
E-mail Address		Fax Number	

Please note that unless previously agreed to in writing by HMS Income Fund, Inc., all sales of securities must be made through a Broker-Dealer, including when an FIA has introduced the sale. In all cases, Section 6 must be completed.

The undersigned confirm(s) which confirmation is made on behalf of the Broker-Dealer with respect to sales of securities made through a Broker-Dealer, that they (i) have reasonable grounds to believe that the information and representations concerning the investor identified herein are true, correct and complete in all respects; (ii) have discussed such investor's prospective purchase of Shares with such investor; (iii) have advised such investor of all pertinent facts with regard to the lack of liquidity and marketability of the Shares; (iv) have delivered or made available a current Prospectus and related supplements, if any, to such investor; (v) have reasonable grounds to believe that the investor is purchasing these Shares for his or her own account; and (vi) have reasonable grounds to believe that the purchase of Shares is a suitable investment for such investor, that such investor meets the suitability standards applicable to such investor set forth in the Prospectus and related supplements, if any, and that such investor is in a financial position to enable such investor to realize the benefits of such an investment and to suffer any loss that may occur with respect thereto.

The undersigned Financial Advisor further represents and certifies that, in connection with this subscription for Shares, he or she has complied with and has followed all applicable policies and procedures under his or her firm's existing Anti-Money Laundering Program and Customer Identification Program.

X		x	
Financial Advisor Signature	Date	Branch Manager Signature (If required by Broker-Dealer)	Date

#### SUBSCRIBER SIGNATURES

HMS Income Fund, Inc. is required by law to obtain, verify and record certain personal information from you or persons on your behalf in order to establish the account. Required information includes name, date of birth, permanent residential address and social securify/taxpayer identification number. We may also ask to see other identifying documents. If you do not provide the information, HMS Income Fund, Inc. may not be able to open your account. By signing the Subscription Agreement, you agree to provide this information and confirm that this information is true and correct. If we are unable to verify your identity, or that of another person(s) authorized to act on your behalf, or if we believe we have identified potentially criminal activity, we reserve the right to take action as we deem appropriate which may include closing your account.

Please separately initial each of the representations below. Except in the case of fiduciary accounts, you may not grant any person a power of attorney to make the representations on your behalf. In order to induce HMS Income Fund, Inc. to accept this subscription, I hereby represent and warrant to you as follows:

PLI	EASE NOTE: ALL ITEMS MUST BE READ AND INITIALED		
(a)	A copy of the Prospectus of HMS Income Fund, Inc. has been delivered or made available to me.		
		Initials	Initials
(b)	IWe have (i) a minimum net worth (not including home, home furnishings and personal automobiles) of at least \$250,000, or (ii) a minimum net worth (as previously described) of at least \$70,000 and a minimum annual gross income		
	of at least \$70,000, or that I meet the higher suitability requirements imposed by my state of primary residence as set forth in the Prospectus under "SUITABILITY STANDARDS."	Initials	Initials
(c)	I acknowledge that there is no public market for the Shares and, thus, my investment in Shares is not liquid.		
		Initials	Initials
(d)	I am purchasing the Shares for my own account.		
		Initials	Initials
(e)	If I am a Kansas resident, I acknowledge that it is recommended by the Office of the Kansas Securities Commissioner		Þ
	that my aggregate investment in the Shares and similar investments should not exceed 10% of my "liquid net worth" which is that portion of the net worth (assets minus liabilities) that is comprised of cash, cash equivalents and readily marketable securities.	Initials	Initials

I declare that the information supplied above is true and correct and may be relied upon by the HMS Income Fund, Inc. I acknowledge that the Broker-Dealer/Financial Advisor (Broker-Dealer/Financial Advisor of record) indicated in Section 6 of this Subscription Agreement and its designated clearing agent, if any, will have full access to my account information, including the number of shares I own, tax information (including the Form 1099) and redemption information. Investors may change the Broker-Dealer/Financial Advisor of record at any time by contacting HMS Income Fund, Inc. Investor Relations at the number indicated below.

TAXPAYER IDENTIFICATION/SOCIAL SECURITY NUMBER CONFIRMATION (required): The investor signing below, under penalties of perjury, certifies: (i) that the number shown on this subscription agreement is my correct taxpayer identification number (or I am waiting for a number to be issued to me); (ii) that I am not subject to backup withholding because (a) I am exempt from backup withholding, or (b) I have not been notified by the Internal Revenue Service ("IRS") that I am subject to backup withholding as a result of a failure to report all interest or dividends, or (c) the IRS has notified me that I am no longer subject to backup withholding; (iii) I am a U.S. person (including a resident allen); and (iv) The FATCA code(s) entered on this form (if any) indicating that I am exempt from FATCA reporting is correct. NOTE: You must cross out (ii) above if you have been notified by the IRS that you are currently subject to backup withholding because you have failed to report all interest and dividends on your tax return.

The Internal Revenue Service does not require your consent to any provision of this document other than the certifications required to avoid backup withholding.

×		×	
Signature of Investor	Date	Signature of Co-Investor or Custodian	Date

#### (MUST BE SIGNED BY CUSTODIAN OR TRUSTEE IF PLAN IS ADMINISTERED BY A THIRD PARTY)

#### **MISCELLANEOUS**

HMS Income Fund, Inc. requests that each investor that elects to have his or her distributions reinvested in its Distribution Reinvestment Plan notify it and the broker-dealer or registered investment advisor of record in writing at any time there is a material change in his or her financial condition including failure to meet the minimum income and net worth standards as imposed by the state in which he or she resides

NO SALE OF SHARES MAY BE COMPLETED UNTIL AT LEAST FIVE BUSINESS DAYS AFTER YOU RECEIVE THE FINAL PROSPECTUS. You will receive a written confirmation of your purchase.

All items on the Subscription Agreement must be completed in order for your subscription to be processed. Subscribers are encouraged to read the Prospectus in its entirety for a complete explanation of an investment in the Shares of HMS Income Fund, Inc.

Return to: HMS Income Fund, Inc. ■ P.O. Box 219010 ■ Kansas City, MO 64121-9010 Overnight Delivery: HMS Income Fund, Inc. ■ 430 W. 7th St. ■ Kansas City, MO 64105 Hines Investor Relations: 888-220-6121

## CERTAIN STATES HAVE IMPOSED SPECIAL FINANCIAL SUITABILITY STANDARDS FOR SUBSCRIBERS WHO PURCHASE SHARES

Several states have established suitability requirements that are more stringent than the general standards for all investors described below. Shares will be sold to investors in these states only if they meet the special suitability standards set forth below. In each case, these special suitability standards exclude from the calculation of net worth the value of the investor's home, home furnishings and automobiles.

#### **GENERAL STANDARDS FOR ALL INVESTORS**

Investors must have either (a) a net worth of at least \$250,000 or (b) an annual gross income of \$70,000 and a minimum net worth of \$70,000.

Alabama — In addition to the general suitability standards above, an Alabama investor must have a liquid net worth of at least 10 times such Alabama resident's investment in HMS Income Fund. Inc. and its affiliates.

Arizona — The term of this offering shall be effective for a period of one year with the ability to renew for additional periods of one year.

California, Michigan and New Mexico — In addition to the suitability standards above, an investor will limit his or her investment in HMS Income Fund, Inc. common stock to a maximum of 10% of his or her net worth.

Idaho — Investors who reside in the state of Idaho must have either (i) a liquid net worth of \$85,000 and annual gross income of \$85,000 or (ii) a liquid net worth of \$300,000. Additionally, an Idaho investor's total investment shall not exceed 10% of his or her liquid net worth. The calculation of liquid net worth shall include only cash plus cash equivalents. Cash equivalents include assets which may be convertible to cash within one year.

lowa — Investors who reside in the state of lowa must have either (i) a liquid net worth of \$100,000 and annual gross income of \$100,000 or (ii) a liquid net worth of \$300,000. Additionally, an lowa investor's total investment in HMS income Fund, Inc. shall not exceed 10% of his or her liquid net worth. For this purpose, liquid net worth is determined exclusive of home, home furnishings and automobiles.

Kansas — The Office of the Kansas Securities Commissioner recommends that you should limit your aggregate investment in HMS Income Fund, Inc. shares and other similar investments to not more than 10% of your liquid net worth. Liquid net worth is that portion of your total net worth (assets minus liabilities) that is comprised of cash, cash equivalents and readily marketable securities.

Kentucky — Investors who reside in the state of Kentucky must have either (i) a liquid net worth of \$35,000 and annual gross income of \$85,000 or (ii) a liquid net worth of \$300,000. Additionally, a Kentucky investor's total investment in HMS Income Fund, Inc. shall not exceed 10% of his or her liquid net worth.

Maine — The Maine Office of Securities recommends that an investor's aggregate investment in this offering and other similar offerings not exceed 10% of the investor's liquid net worth. For this purpose, "liquid net worth" is defined as that portion of net worth that consists of cash, cash equivalents and readily marketable securities.

Massachusetts — Investors who reside in the state of Massachusetts must have either (i) a minimum of \$100,000 annual gross income and a liquid net worth of \$100,000; or (ii) a liquid net worth of \$250,000 irrespective of gross annual income. Additionally, a Massachusetts investor's total investment in HMS Income Fund, Inc. and other similar investments shall not exceed 10% of his or her liquid net worth. For this purpose, liquid net worth is determined exclusive of home, home furnishings and automobiles.

Nebraska — Nebraska investors must meet the following suitability standards: (i) either (a) an annual gross income of at least \$100,000 and a net worth of at least \$350,000, or (b) a net worth of at least \$500,000 and (ii) investor will not invest more than 10% of his or her net worth in this offering. For such investors, net worth should not include the value of one's home, home furnishings, or automobiles.

New Jersey — Investors who reside in the state of New Jersey must have either (i) a minimum annual gross income of \$100,000 and a minimum liquid net worth of \$100,000 or (ii) a minimum liquid net worth of \$300,000. Additionally, a New Jersey investor's total investment in this offering and other similar offerings shall not exceed 10% of such investor's liquid net worth. For this purpose, liquid net worth is determined exclusive of home, home furnishings and automobiles.

North Carolina — Investors who reside in the state of North Carolina must have either (i) a minimum liquid net worth of \$85,000 and minimum annual gross income of \$85,000 or (ii) a minimum liquid net worth of \$300,000.

North Dakota — HMS Income Fund, Inc. shares will only be sold to residents of North Dakota representing that their investment will not exceed 10% of his or her net worth and that they meet one of the established suitability standards.

Ohio — It shall be unsuitable for an Ohio investor's aggregate investment in shares of the issuer, affiliates of the issuer, and in other non-traded business development companies to exceed 10% of his or her liquid net worth. Liquid net worth is that portion of an investor's net worth (total assets exclusive of home, home furnishings and automobiles minus total liabilities) that is comprised of cash, cash equivalents and readily marketable securities.

Oklahoma — Purchases by Oklahoma investors should not exceed 10% of their net worth (not including home, home furnishings and automobiles)

Oregon — In addition to the suitability standards above, the state of Oregon requires that each Oregon investor will limit his or her investment in HMS Income Fund, Inc. common stock to a maximum of 10% of his or her net worth (not including home, home furnishings or automobiles).

Tennessee — We must sell a minimum of \$15,000,000 worth of shares before accepting subscriptions from residents of Tennessee. In addition, investors who reside in the state of Tennessee must have either (i) a minimum annual gross income of \$100,000 and a minimum net worth of \$100,000 or (ii) a minimum net worth of \$500,000 exclusive of home, home furnishings and automobile. Additionally, Tennessee residents' investment must not exceed 10% of their liquid net

Texas — Investors who reside in the state of Texas must have either (i) a minimum of \$100,000 annual gross income and a liquid net worth of \$100,000 or (ii) a liquid net worth of \$260,000 irrespective of gross annual income. Additionally, a Texas investor's total investment in HMS income Fund, Inc. shall not exceed 10% of his or her liquid net worth. For this purpose, liquid net worth is determined exclusive of home, home furnishings and automobiles.

Vermont — Investors who reside in the state of Vermont must have either (i) a minimum of \$100,000 annual gross income and a liquid net worth of \$100,000 or (ii) a liquid net worth of \$250,000 irrespective of gross annual income. Additionally, a Vermont investor's total investment in HMS income Fund, inc. shall not exceed 10% of his or her liquid net worth. For this purpose, liquid net worth is determined exclusive of home, home furnishings and automobiles.

WE INTEND TO ASSERT THE FOREGOING REPRESENTATIONS AS A DEFENSE IN ANY SUBSEQUENT LITIGATION WHERE SUCH ASSERTION WOULD BE RELEVANT. WE HAVE THE RIGHT TO ACCEPT OR REJECT THIS SUBSCRIPTION IN WHOLE OR IN PART, SO LONG AS SUCH PARTIAL ACCEPTANCE OR REJECTION DOES NOT RESULT IN AN INVESTMENT OF LESS THAN THE MINIMUM AMOUNT SPECIFIED IN THE PROSPECTUS. AS USED ABOVE, THE SINGULAR INCLUDES THE PLURAL IN ALL RESPECTS IF SHARES ARE BEING ACQUIRED BY MORE THAN ONE PERSON, THIS SUBSCRIPTION AGREEMENT AND ALL RIGHTS HEREUNDER SHALL BE GOVERNED BY, AND INTERPRETED IN ACCORDANCE WITH, THE LAWS OF THE STATE OF NEW YORK WITHOUT GIVING EFFECT TO THE PRINCIPLES OF CONFLICT OF LAWS.

5

By executing this Subscription Agreement, the subscriber is not waiving any rights under federal or state law.

#### NOT FOR USE IN AL, AR, KY, MD, MA, NC, NE, NJ, OR, SC, TN





Prospectus" and, collectively, the "Proper Hines Global REIT II investors, make ines Global REIT II, Inc.		BOTH Hines Funds.  For HMS Income Fund investors, make all HMS Income Fund, Inc.	checks* payable to:
Hines Global REIT II Investment Amount the minimum investment is \$2,500)	☐ Initial Purchase ☐ Subsequent Purchase	HMS Income Fund Investment Amount (The minimum investment is \$2,500)	☐ Initial Purchase ☐ Subsequent Purchase
A. Rights of Accumulation (Not avail	dable across funds) rs or account numbers listed below	money orders, third party checks, or travelers of for rights of accumulation privileges, so that the	
Tax ID/SSN(s) or Account Number(s)  B. Net Commission Purchases Plea if you qualify. (Designate purchase type  FEE BASED	below)	for a Net Commission Purchase. See Prospect	us for details to determine
		both Hines Global REIT II and HMS Income Fur separate subscription agreements will be requir	
Non-Custodial A	ccount Type	Third Party Custodial A	Account Type
Brokerage Account Number		Custodian Account Number	
Louisiana residents investing in to Puerto Rico residents investor Section 3D.  Tenants in Common  Community Property	nal designation. Not available for a either Hines Fund. Not available ng in HMS Income Fund. See	☐ IRA ☐ Roth IRA ☐ SEP IRA ☐ Simple IRA ☐ Other	
TRANSFER ON DEATH Optic Louisiana residents investing in to Puerto Rico residents investing Section 3D. Tenants in Common	nal designation. Not available for a either Hines Fund. Not available ng in HMS Income Fund. See	Roth IRA SEP IRA Simple IRA	eted by Custodian)
☐ TRANSFER ON DEATH Optic  Louisiana residents investing in  to Puerto Rico residents investi  Section 3D.  ☐ Tenants in Common  ☐ Community Property	onal designation. Not available for a either Hines Fund. Not available in a either Hines Fund. Not available in HMS Income Fund. See  State of of Investment Powers Form ment Powers Form	Roth IRA SEP IRA Simple IRA Other	
TRANSFER ON DEATH Optic Louisiana residents investing in to Puerto Rico residents investing Section 3D. Tenants in Common Community Property Uniform Gift/Transfer to Minors.  Pension Plan Include Certification Trust Include Certification of Invest Corporation / Partnership / Ott	mal designation. Not available for a either Hines Fund. Not available ing in HMS Income Fund. See  State of of Investment Powers Form ment Powers Form Agreement Required  cutor/Authorized Signatory Information	Roth IRA SEP IRA Simple IRA Other Custodian Information (To be completed to complete the completed to complete the completed to the complete the completed to the complete the	
TRANSFER ON DEATH Optic Louisiana residents investing in to Puerto Rico residents investing Section 3D. Tenants in Common Community Property Uniform Gift/Transfer to Minors. Pension Plan Include Certification Trust Include Certification of Invest Corporation / Partnership / Ott Corporate Resolution or Partnership  VESTOR INFORMATION Investor Name (Investor/Trustee/Exe	mal designation. Not available for a either Hines Fund. Not available ing in HMS Income Fund. See  State of of Investment Powers Form ment Powers Form Agreement Required  cutor/Authorized Signatory Information	Roth IRA SEP IRA Simple IRA Other Custodian Information (To be completed to complete the completed to the co	
TRANSFER ON DEATH Optic Louisiana residents investing in to Puerto Rico residents investing Section 3D. Tenants in Common Community Property Uniform Gift/Transfer to Minors. Pension Plan Include Certification Trust Include Certification of Invest Corporation / Partnership / Ott Corporate Resolution or Partnership  VESTOR INFORMATION Investor Name (Investor/Trustee/Exe	mal designation. Not available for a either Hines Fund. Not available ing in HMS Income Fund. See  State of of Investment Powers Form ment Powers Form 1001 Agreement Required  cutor/Authorized Signatory Information. d. See Section 4 if mailing address is a	Roth IRA SEP IRA Simple IRA Other Custodian Information (To be completed to the completed t	

HS-HSSUB 5/15

		(MI)	Last Name		Gende	er er
Social Security	Number	Date (	of Birth (MM/DD/Y	YYY)	Daytin	ne Phone Number
Residential Stre	et Address		City	S	tate	Zip Code
If Non-U.S. Ci ☐ Resident Ali		Country of Citizenship and Resident Alien (Attach a ca				CORE CORE
C. Entity Name -	Retirement	Plan/Trust/Corporat	tion/Partnership	o/Other	Country c	of Citizenship
	authorized sign	uatory(s) information MUS		CONTRACTOR OF THE CONTRACTOR O	-	
Entity Name		Tax ID Nun	nber	Date of Trust	Exempl (See Form	tions n W-9 instructions at www.irs.gov
Entity Type (Select	one. Required)				Exempt p	payee code (if any)
		S-Corp C-Corp	□LLC □P	artnership	Exemption code (if a	on from FATCA reporting
Other						22
First Name	(MI)	Last Name	SSN:	Date of Birth (MM)	(DD/YYYY)	Secondary%
First Name	(MI)	Last Name	SSN:	Date of Birth (MM)	(DD/YYYY)	
						Secondary%
First Name	(MI)	Last Name	SSN:	Date of Birth (MM)	DD/YYYY)	Primary Secondary%
First Name	(MI)	Last Name	SSN:	Date of Birth (MM)	DD/YYYY)	Primary Secondary%
MAILING ADD	RESS (If diffe	erent than residential str	reet address provi	ded in Section 3A)		
Address			City	State	Zip Co	ode
					s/she is duly lice	ensed and may lawfully offer an
The financial adviso		ow to complete the order. Fred by this Multi-Offering		ement, in the state designa	ted as the inves	stor a regar residence.
The financial adviso				ement, in the state designa Financial Advisor Name	ted as the inves	stor s legar residence.
The financial adviso sell securities, includ	ling shares offe				ted as the inves	stor s legal residerice.
The financial adviso sell securities, includ Broker-Dealer	ling shares offe				ted as the inves	Zip Code
The financial adviso sell securities, includ Broker-Dealer Advisor Mailing	ding shares offe			Financial Advisor Name	ted as the inves	

## BROKER-DEALER/FINANCIAL ADVISOR INFORMATION (continued)

Please note that unless previously agreed to in writing by Hines Global REIT II and/or HMS Income Fund, as applicable, all sales of securities by the Hines Funds must be made through a broker-dealer, including when an RIA has introduced the sale. In all cases, this Section 5 must be completed.

The undersigned confirm(s), which confirmation is made on behalf of the broker-dealer with respect to sales of securities made through a broker-dealer, that with respect to the investment in shares of one or both of the Hines Funds being made by the investor pursuant to this Multi-Offering Subscription Agreement, they (i) have reasonable grounds to believe that the information and representations concerning the investor identified herein are true, correct and complete in all respects; (iii) have discussed such investor's prospective purchase of such shares with such investor; (iii) have advised such investor of all perfinent facts with regard to the lack of liquidity and marketability of such shares in the Hines Funds; (iv) have delivered or made available to the investor by lawful means the Prospectuses of Hines Global REIT if and HMS income Fund; (v) have reasonable grounds to believe that the investor is purchasing such shares for his or her own account; and (vi) have reasonable grounds to believe that the purchasing such shares for his or her own account; and (vi) have reasonable grounds to believe that the purchasing such shares is a suitable investment for such investor, that such investor meets the suitability standards applicable to such investor set forth in the applicable Prospectus and that such investor is in a financial position to enable such investor to realize the benefits of such an investment and to suffer any loss that may occur with respect thereto.

in the Hines Funds; (iv) have delivered or made availal grounds to believe that the investor is purchasing suc suitable investment for such investor, that such invest in a financial position to enable such investor to realiz	h shares for his or her own or meets the suitability stan	account; and (vi) have reasonable of dards applicable to such investor s	grounds to believe that the et forth in the applicable F	e purchase of such shares is a Prospectus and that such investo
The undersigned financial advisor further represents a policies and procedures under his or her firm's existin				with and has followed all applica
X		X		
Financial Advisor Signature (Required)	Date	Branch Manager Signature (If required by Broker-Deal	er)	Date
SELECT HOW YOU WANT TO REC Complete this section to either enroll in the Dis HMS Income Fund. For custodial held accor A. HINES GLOBAL REIT II, INC.  Distribution Reinvestment Plan (See Cash/Check Mailed to the address:	tribution Reinvestment F unts, if you elect cash Hines Global REIT II Pro	Plan or to elect to receive cash distributions, the funds must espectus for details)	distributions for Hines	
Cash/Check Mailed to Third Party/C Cash/Direct Deposit (Non-Custodial In	ustodian (Complete Th	ird Party/Custodian information		HECK
Financial Institution Name	Sueta C	ABA Routing Number	Bank Acco	ount Number
B. HMS INCOME FUND, INC.  Distribution Reinvestment Plan (See Cash/Check Mailed to the address: Cash/Check Mailed to Third Party/C Cash/Direct Deposit (Non-Custodial In	HMS Income Fund Prosp set forth above (Non-C sustodian (Complete Th	ustodial Investors only) ird Party/Custodian information		HECK
Financial Institution Name		ABA Routing Number	Bank Acco	ount Number
I authorize HMS Income Fund, or its agent to dep Income Fund, in writing to cancel it. In the event is amount not to exceed the amount of the erroneous C. Information to Mail Cash/Check to Thir	that HMS Income Fund de deposit.			orized to debit my account for a
Financial Institution Name	Mailing Address		City	State
Your Bank's ABA Routing Number		Your Bank Accour	nt Number	

#### **1** SUBSCRIBER SIGNATURES

Hines Global REIT II and HMS Income Fund, as applicable, are required by law to obtain, verify and record certain personal information from you or persons on your behalf in order to establish your stookholder record with their transfer agent. Required information includes name, date of birth, permanent residential address and social security/taxpayer identification number. The Hines Funds any also ask to see other identifying documents. If you do not provide the information, Hines Global REIT II and/or HMS Income Fund may not be able to accept your subscription. By signing this Multi-Offering Subscription Agreement, you agree to provide this information and confirm that this information is true and correct. If the Hines Funds are unable to verify your identity, or that of another person(s) authorized to act on your behalf, or if the Hines Funds believe they have identified potentially criminal activity, the Hines Funds reserve the right to take action as they deem appropriate which may include closing your account. Please separately initial each of the representations below. Except in the case of fiduciary accounts, you may not grant any person a power of attorney to make the representations on your behalf. In order to induce Hines Global REIT II and/or HMS Income Fund, as applicable, to accept this subscription, I hereby represent and warrant as follows:

#### PLEASE NOTE: ALL ITEMS MUST BE READ AND APPLICABLE ITEMS INITIALED

A.	FOR INVESTORS IN ALL FUNDS (Must be completed by both Hines Global REIT II and HMS Income Fund Investors)		
(a)	A copy of the Prospectus of Hines Global REIT II and a copy of the Prospectus of HMS Income Fund were delivered to me at least five business days before the date of this agreement. (required)	Initials	Initials
(b)	I acknowledge that there is no public market for the Shares and, thus, my investment in Shares is not liquid. (required)		
		Initials	Initials
(C)	I am purchasing the Shares for my own account. (required)		
В.	FOR INVESTORS IN HINES GLOBAL REIT II	Initials	Initials
(a)	I/We have (i) a minimum net worth (not including home, home furnishings and personal automobiles) of at least \$250,000, or (ii) a minimum net worth (as previously described) of at least \$70,000 and a minimum annual gross income of at least \$70,000. (required)	Initials	Initials
(b)	In addition to the general suitability requirements described above in 7(B)(a), I/we meet the higher suitability requirements, if any, imposed by my state of primary residence as set forth in the Prospectus under "SUITABILITY STANDAFIDS." (required)	Initials	Initials
(C)	If I am a <b>Kansas</b> resident, I understand that it is recommended by the Office of the Kansas Securities Commissioner that Kansas investors limit their total investment in this offering and in the securities of similar programs to not more than 10% of such investor's liquid net worth. For this purpose, "liquid net worth" is that portion of net worth (total assets minus total liabilities) which consists of cash, cash equivalents and readily marketable securities as determined in conformity with Generally Accepted Accounting Principles.	Initials	Initials
(d)	If I am an <b>Ohio</b> resident, I understand that it shall be unsuitable of my aggregate investment in shares of Hines Global REIT III, affiliates of Hines Global REIT III, and in other non-traded real estate investment programs to exceed ten percent (10%) of my liquid net worth. "Liquid net worth" shall be defined as that portion of net worth (total assets exclusive of home, home furnishings, and automobiles minus total liabilities) that is comprised of cash, cash equivalents, and readily marketable securities.	Initials	Initials
C.	FOR INVESTORS IN HMS INCOME FUND		
(a)	IWE have (i) a minimum net worth (not including home, home furnishings and personal automobiles) of at least \$250,000, or (ii) a minimum net worth (as previously described) of at least \$70,000 and a minimum annual gross income of at least \$70,000, or that I meet the higher suitability requirements imposed by my state of primary residence as set forth in the Prospectus under "SUITABILITY STANDARDS." (required)	Initials	Initials
(b)	If I am a Kansas resident, I acknowledge that it is recommended by the Office of the Kansas Securities Commissioner that my aggregate investment in HMS Income Fund, Inc. Shares and similar investments should not exceed 10% of my "liquid net worth" which is that portion of the net worth (assets minus liabilities) that is comprised of cash, cash equivalents and reactify marketable securities.	Initials	Initials

I declare that the information supplied above is true and correct and may be relied upon by the Hines Funds. I acknowledge that the broker-dealer/financial advisor ("Broker-Dealer/Financial Advisor of record") indicated in Section 5 of this Multi-Offering Subscription Agreement and its designated clearing agent, if any, will have full access to my account information, including the number of shares I own, tax information (including the Form 1099) and redemption information. Investors may change the Broker-Dealer/Financial Advisor of record at any time by contacting Hines Investor Relations at the number indicated below.

TAXPAYER IDENTIFICATION/SOCIAL SECURITY NUMBER CONFIRMATION (required): The investor signing below, under penalties of perjury, certifies: (i) that the number shown on this Multi-Offering Subscription Agreement is my correct taxpayer identification number (or I am waiting for a number to be issued to me); (ii) that I am not subject to backup withholding because (a) I am exempt from backup withholding, or (b) I have not been notified by the Internal Revenue Service ("IRS") that I am subject to backup withholding as a result of a failure to report all interest or dividends, or (c) the IRS has notified me that I am no longer subject to backup withholding; (iii) I am a U.S. person (including a resident alien); and (iv) the FATCA code(s) entered on this form (if any) indicating that I am exempt from FATCA reporting is correct.

NOTE: You must cross out (ii) above if you have been notified by the IRS that you are currently subject to backup withholding because you have failed to report all interest and dividends on your tax return.

The IRS does not require your consent to any provision of this document other than the certifications required to avoid backup withholding.

v.		500	
X L		X	
Signature of Investor	Date	Signature of Co-Investor or Custodian	Date
		(if applicable)	

(MUST BE SIGNED BY CUSTODIAN OR TRUSTEE IF PLAN IS ADMINISTERED BY A THIRD PARTY)

HS-HSSUB 5/15

#### 8 MISCELLANEOUS

Each of Hines Global REIT II and HMS Income Fund requests that each investor that elects to have his or her distributions reinvested in its Distribution Reinvestment Plan notify it and the Broker-Dealer Financial Advisor of record in writing at any time there is a material change in his or her financial condition, including failure to meet the minimum income and net worth standards as imposed by the state in which he or she resides.

NO SALE OF SHARES MAY BE COMPLETED UNTIL AT LEAST FIVE BUSINESS DAYS AFTER YOU RECEIVE THE FINAL PROSPECTUSES OF BOTH HINES GLOBAL REIT II AND HMS INCOME FUND. You will receive a written confirmation of your purchase.

All items on the Subscription Agreement must be completed in order for your subscription to be processed. Subscribers are encouraged to read the Prospectuses in their entirety for a complete explanation of an investment in the shares of Hines Global REIT II and HMS Income Fund.

#### Before You Mail

#### Have You Completed all required information?

The Social Security Number, Date of Birth and Residential Street Address must be provided for ALL signers. A Dividend Option <u>must</u> be selected.

Are you using a Third Party Custodian?
Paperwork must be submitted through the Custodian. Contact your Custodian for mailing instructions and any additional paperwork that might be required.

#### Are you opening a Trust or Entity type account?

Enclose additional required documentation as indicated in Section 2.

#### Are you requesting ACH Direct Deposit?

A pre-printed voided check is required.

#### For assistance completing this form, contact Hines Investor Relations at 888.220.6121

Mail to: Hines Investor Relations ■ P.O. Box 219010 ■ Kansas City, MO 64121-9010

Overnight Mail: Hines Investor Relations ■ 430 W. 7th St. ■ Kansas City, MO 64105

## CERTAIN STATES HAVE IMPOSED SPECIAL FINANCIAL SUITABILITY STANDARDS FOR SUBSCRIBERS WHO PURCHASE SHARES OF HINES GLOBAL REIT II OR HMS INCOME FUND.

Several states have established suitability requirements that are more stringent than the general standards for all investors described below. Shares will be sold to investors in these states only if they meet the special suitability standards set forth below. In each case, these special suitability standards exclude from the calculation of net worth the value of the investor's home, home furnishings and automobiles.

#### GENERAL STANDARDS FOR ALL INVESTORS

Investors must have either (a) a net worth of at least \$250,000 or (b) an annual gross income of \$70,000 and a minimum net worth of \$70,000.

#### STATE-SPECIFIC STANDARDS FOR INVESTORS IN HINES GLOBAL REIT II

Kentucky, Missouri and Oregon — In addition to the general suitability standards, an investor must have a liquid net worth of at least 10 times such investor's investment in Hines Global REIT II's shares.

California, Michigan, North Dakota and Pennsylvania — In addition to the general suitability standards, an investor must have a net worth of at least 10 times such investor's investment in Hines Global REIT II's shares.

Alabama — In addition to the general suitability standards, an Alabama investor must have a liquid net worth of at least 10 times such Alabama resident's investment in Hines Global REIT II and its affiliated programs.

Iowa — An lowa investor must have either (i) a minimum net worth of \$100,000 (excluding the value of an investor's home, furnishings and automobiles) and an annual income of \$85,000, or (ii) a minimum net worth of \$550,000 (excluding the value of an investor's home, furnishings and automobiles). In addition, an Iowa investor's total investment in Hines Global REIT II, its affiliates and any other public, non-listed REIT may not exceed 10% of such investor's liquid net worth. For this purpose, "liquid net worth" is defined as that portion of an investor's net worth (total assets exclusive of home, furnishings and automobiles) that is comprised of cash, cash equivalents and readily marketable securities.

Kansas — In addition to the general suitability standards, it is recommended that each investor limit such investor's total investment in Hines Global REIT II and in the securities of similar programs to not more than 10% of such investor's liquid net worth. For this purpose, "liquid net worth" is that portion of net worth (total assets minus total liabilities) which consists of cash, cash equivalents and readily marketable securities, as determined in conformity with Generally Accepted Accounting Principles.

Massachusetts — In addition to the general suitability standards, an investor's investment in Hines Global REIT II and in other illiquid direct participation programs may not exceed 10% of such investor's liquid net worth.

Maine — In addition to the general suitability standards, the Maine Office of Sacurities recommends that an investor's aggregate investment in the Hines Global REIT III offering and other direct participation investments not exceed 10% of the investor's liquid net worth. For this purpose, "liquid net worth" is defined as that portion of net worth that consists of cash, cash equivalents and readily marketable securities.

Nebraska — In addition to the general suitability standards, a Nebraska investor must limit his or her investment in Hines Global FEIT II and in securities of other similar programs to 10% of such investor's net worth.

New Jersey — A New Jersey Investor must have either (a) a minimum liquid net worth of at least \$100,000 and a minimum annual gross income of not less than \$85,000, or (b) a minimum liquid net worth of \$350,000. For these purposes, "liquid net worth" is defined as that portion of net worth (total assets exclusive of home, home furnishings, and automobiles, minus total liabilities) that consists of cash, cash equivalents and readily marketable securities. In addition, an investor's investment in Hines Global REIT II, its affiliates, and other non-publicly traded direct investment programs (including real estate investment trusts, business development to ompanies, oil and gas programs, equipment leasing programs and commodity pools, but excluding unregistered, federally and state exempt private offerings) may not exceed ten percent (10%) of his or her liquid net worth.

New Mexico — In addition to the general suitability standards, an investor's investment in Hines Global REIT II, its affiliates and in any other public, non-listed real estate programs may not exceed ten percent (10%) of his, her or its liquid net worth. "Liquid net worth" is defined as that portion of net worth (total assets exclusive of home, furnishings, and automobiles minus total liabilities) that is comprised of cash, cash equivalents, and readily marketable securities.

Ohio — In addition, it shall be unsuitable for an Ohio investor's aggregate investment in Hines Global REIT II's shares, in shares of its affiliates, and in shares of other non-traded real estate investment programs to exceed ten percent (10%) of his, her, or its liquid net worth. "Liquid net worth" shall be defined as that portion of net worth (total assets exclusive of home, home furnishings, and automobiles minus total liabilities) that is comprised of cash, cash equivalents, and readily marketable securities.

Tennessee — In addition to the general suitability standards, an investor's investment in Hines Global REIT II and other public real estate programs sponsored by its affiliates may not exceed 10% of such investor's net worth (exclusive of home, home furnishings and automobiles).

#### STATE-SPECIFIC STANDARDS FOR INVESTORS IN HMS INCOME FUND

Alabama — In addition to the general suitability standards above, an Alabama investor must have a liquid net worth of at least 10 times such Alabama resident's investment in HMS Income Fund, Inc. and its affiliates.

Arizona — The term of this offering shall be effective for a period of one year with the ability to renew for additional periods of one year

California, Michigan and New Mexico — In addition to the suitability standards above, an investor will limit his or her investment in HMS Income Fund, Inc. common stock to a maximum of 10% of his or her net worth.

Idaho — Investors who reside in the state of Idaho must have either (i) a liquid net worth of \$85,000 and annual gross income of \$85,000 or (ii) a liquid net worth of \$300,000. Additionally, an Idaho investor's total investment shall not exceed 10% of his or her liquid net worth. The calculation of liquid net worth shall include only cash plus cash equivalents. Cash equivalents include assets which may be convertible to cash within one year.

lowa — Investors who reside in the state of lowa must have either [i] a liquid net worth of \$100,000 and annual gross income of \$100,000 or (ii) a liquid net worth of \$350,000. Additionally, an lowa investor's total investment in HMS Income Fund, Inc. shall not exceed 10% of his or her liquid net worth. For this purpose, liquid net worth is determined exclusive of home, home furnishings and automobiles.

Kansas — The Office of the Kansas Securities Commissioner recommends that you should limit your aggregate investment in HMS Income Fund, Inc. shares and other similar investments to not more than 10% of your liquid net worth. Liquid net worth is that portion of your total net worth (assets minus liabilities) that is comprised of cash, cash equivalents and readily marketable securities.

Kentucky — Investors who reside in the state of Kentucky must have either (i) a liquid net worth of \$85,000 and annual gross income of \$85,000 or (ii) a liquid net worth of \$300,000. Additionally, a Kentucky investor's total investment in HMS Income Fund, Inc. shall not exceed 10% of his or her liquid net worth.

Maine — The Maine Office of Securities recommends that an investor's aggregate investment in this offering and other similar offerings not exceed 10% of the investor's liquid net worth. For this purpose, "liquid net worth" is defined as that portion of net worth that consists of cash, cash equivalents and readily marketable securities.

Massachusetts — Investors who reside in the state of Massachusetts must have either (i) a minimum of \$100,000 annual gross income and a liquid net worth of \$100,000; or (ii) a liquid net worth of \$250,000 irrespective of gross annual income. Additionally, a Massachusetts investor's total investment in HMS Income Fund, Inc. and other similar investments shall not exceed 10% of his or her liquid net worth. For this purpose, liquid net worth is determined exclusive of home, home furnishings and automobiles.

Nebraska — Nebraska investors must meet the following suitability standards: (i) either (a) an annual gross income of at least \$100,000 and a net worth of at least \$300,000, or (b) a net worth of at least \$500,000 and (ii) investor will not invest more than 10% of his or her net worth in this offering. For such investors, net worth should not include the value of one's home, home furnishings, or automobiles.

New Jersey — Investors who reside in the state of New Jersey must have either (i) a minimum annual gross income of \$100,000 and a minimum liquid net worth of \$100,000 or (ii) a minimum liquid net worth of \$200,000. Additionally, a New Jersey investor's total investment in this offering and other similar offerings shall not exceed 10% of such investor's liquid net worth. For this purpose, liquid net worth is determined exclusive of home, home furnishings and automobiles.

North Carolina — Investors who reside in the state of North Carolina must have either (i) a minimum liquid net worth of \$85,000 and minimum annual gross income of \$85,000 or (ii) a minimum liquid net worth of \$300,000.

North Dakota — HMS Income Fund, Inc. shares will only be sold to residents of North Dakota representing that their investment will not exceed 10% of his or her net worth and that they meet one of the established suitability standards.

Ohio — It shall be unsuitable for an Ohio investor's aggregate investment in shares of the issuer, affiliates of the issuer, and in other non-traded business development companies to exceed 10% of his or her liquid net worth. Liquid net worth is that portion of an investor's net worth (total assets exclusive of home, home furnishings and automobiles minus total liabilities) that is compress of cash, cash equivalents and readily marketable securities.

Oklahoma - Purchases by Oklahoma investors should not exceed 10% of their net worth (not including home, home furnishings and automobiles)

Oregon — In addition to the suitability standards above, the state of Oregon requires that each Oregon investor will limit his or her investment in HMS Income Fund, Inc. common stock to a maximum of 10% of his or her net worth (not including home, home furnishings or automobiles).

Tennessee — We must sell a minimum of \$15,000,000 worth of shares before accepting subscriptions from residents of Tennessee. In addition, investors who reside in the state of Tennessee must have either (i) a minimum annual gross income of \$100,000 and a minimum net worth of \$100,000 or (ii) a minimum net worth of \$600,000 exclusive of home, home furnishings and automobile. Additionally, Tennessee residents' investment must not exceed 10% of their fund net worth

Texas — Investors who reside in the state of Texas must have either (i) a minimum of \$100,000 annual gross income and a liquid net worth of \$100,000 or (ii) a liquid net worth of \$250,000 irrespective of gross annual income. Additionally, a Texas investor's total investment in HMS income Fund, Inc. shall not exceed 10% of his or her liquid net worth. For this purpose, liquid net worth is determined exclusive of home, home furnishings and automobiles.

Vermont — Investors who reside in the state of Vermont must have either (i) a minimum of \$100,000 annual gross income and a liquid net worth of \$100,000 or (ii) a liquid net worth of \$250,000 irrespective of gross annual income. Additionally, a Vermont investor's total investment in HMS Income Fund, Inc. shall not exceed 10% of his or her liquid net worth. For this purpose, liquid net worth is determined exclusive of home, home furnishings and automobiles

EACH OF HMS INCOME FUND AND HINES GLOBAL REIT II INTENDS TO ASSERIT THE FOREGOING REPRESENTATIONS AS A DEFENSE IN ANY SUBSEQUENT LITIGATION WHERE SUCH ASSERTION WOULD BE RELEVANT. EACH OF HMS INCOME FUND AND HINES GLOBAL REIT II HAS THE RIGHT TO ACCEPT OR REJECT THIS SUBSCRIPTION IN WHOLE O'R IN PART, SO LONG AS SUCH PARTIAL ACCEPTANCE OR REJECTION DOES NOT RESULT IN AN INVESTMENT OF LESS THAN THE MINIMUM AMOUNT SPECIFIED IN THE APPLICABLE PROSPECTUS. AS USED ABOVE, THE SINGULAR INCLUDES THE PLURAL IN ALL RESPECTS IF SHAPES ARE BEING ACQUIRED BY MORE THAN ONE PERSON. THIS MULTI-OFFERING SUBSCRIPTION AGREEMENT AND ALL RIGHT'S HEREUNDERS SHALL BE GOVERNED BY, AND INTERPRETED IN ACCORDANCE WITH, THE LAWS OF THE STATE OF NEW YORK WITHOUT GIVING EFFECT TO THE PRINCIPLES OF CONFLICT OF LAWS.

By executing this Multi-Offering Subscription Agreement, the subscriber is not waiving any rights under federal or state law.

#### PART C OTHER INFORMATION

#### Item 25. Financial Statements and Exhibits

## (1) Financial Statements

a. The following financial statements of HMS Income Fund, Inc. (the "Registrant" or the "Company") are included in Part A of this Registration Statement:

Unaudited Condensed Consolidated Financial Statements for the periods ended March 31, 2015 and 2014	
Condensed Consolidated Balance Sheets as of March 31, 2015 (Unaudited) and December 31, 2014	<u>F-2</u>
Unaudited Condensed Consolidated Statements of Operations for the three months ended March 31, 2015 and 2014	<u>F-3</u>
Unaudited Condensed Consolidated Statements of Changes in Net Assets for the three months ended March 31, 2015 and 2014	<u>F-4</u>
Unaudited Condensed Consolidated Statements of Cash Flows for the three months ended March 31, 2015 and 2014	<u>F-5</u>
Condensed Consolidated Schedules of Investments as of March 31, 2015 (Unaudited) and December 31, 2014	<u>F-6</u>
Notes to the Unaudited Condensed Consolidated Financial Statements	<u>F-17</u>

Audited Consolidated Financial Statements for the years ended December 31, 2014, 2013 and 2012	
Report of Independent Registered Public Accounting Firm	<u>F-34</u>
Consolidated Balance Sheets as of December 31, 2014 and 2013	<u>F-35</u>
Consolidated Statements of Operations for the years ended December 31, 2014, 2013, and 2012	<u>F-36</u>
Consolidated Statements of Changes in Net Assets for the years ended December 31, 2014, 2013, and 2012	<u>F-37</u>
Consolidated Statements of Cash Flows for the years ended December 31, 2014, 2013, and 2012	<u>F-38</u>
Consolidated Schedules of Investments as of December 31, 2014 and 2013	<u>F-39</u>
Notes to the Consolidated Financial Statements	<u>F-47</u>

#### b. Consolidated Financial Statement Schedules

- Report of Independent Registered Public Accounting Firm
- Consolidated Schedule of Investments in and Advances to Affiliates for the Year Ended December 31, 2014

#### (2) Exhibits

The following exhibits are filed as part of this Registration Statement on Form N-2 or hereby incorporated by reference to exhibits previously filed with the SEC:

- (a) Articles of Amendment and Restatement of the Registrant (Filed as Exhibit (a)(2) to the Registrant's pre-effective Amendment No. 3 to the Registration Statement on Form N-2 filed with the SEC on May 31, 2012 (File No. 333-178548) and incorporated by reference herein).
- (b) Amended and Restated Bylaws of the Registrant (Filed as Exhibit 3.2 to the Registrant's Annual Report on Form 10-K, filed with the SEC on March 27, 2013 (File No. 814-00939) and incorporated by reference herein).
- (c) Not applicable
- (d) Form of Subscription Agreement is filed herewith.
- (e) Distribution Reinvestment Plan (Filed as Exhibit (e) to the Registrant's Post-Effective Amendment No. 2 to its Registration Statement on Form N-2 filed with the SEC on September 28, 2012 (File No. 333-178548) and incorporated by reference herein).
- (f) Not applicable

- (g)(1) Investment Advisory and Administrative Services Agreement by and between the Registrant and the Advisor (Filed as Exhibit (g)(1) to the Registrant's preeffective Amendment No. 3 to the Registration Statement on Form N-2 filed with the SEC on May 31, 2012 (File No. 333-178548) and incorporated by
  reference herein).
- (g)(2) Investment Sub-Advisory Agreement by and among the Registrant, the Adviser, Main Street Capital Partners, LLC and Main Street Capital Corporation (Filed as Exhibit (g)(2) to the Registrant's pre-effective Amendment No. 3 to the Registration Statement on Form N-2 filed with the SEC on May 31, 2012 (File No. 333-178548) and incorporated by reference herein).
- (g)(3) Assignment and Assumption of Investment Sub-Advisory Agreement by and among Main Street Capital Partners, LLC, Main Street Capital Corporation and MSC Adviser I, LLC (Filed as Exhibit (g)(3) to the Registrant's Post-Effective Amendment No. 6 to the Registration Statement on Form N-2 filed with the SEC on March 17, 2014 (File No. 333-178548) and incorporated by reference herein).
- (h)(1) Form of Dealer Manager Agreement with Hines Securities, Inc. \*
- (h)(2) Form of Selected Dealer Agreement. \*
- (i) Not applicable
- (j)(1) Amended and Restated Custody Agreement by and between the Registrant and Amegy Bank National Association (Filed as Exhibit (j)(2) to the Registrant's Post-Effective Amendment No. 6 to the Registration Statement on Form N-2 filed with the SEC on March 17, 2014 (File No. 333-178548) and incorporated by reference herein).
- (j)(2) Second Amended and Restated Custody Agreement by and between the Registrant, HMS Equity Holding, LLC and Amegy Bank National Association is filed herewith.
- (j)(3) Securities Account Control Agreement by and between HMS Funding I LLC, as pledgor, and U.S. Bank National Association, as collateral agent and securities intermediary is filed herewith.
- (k)(1) Loan and Security Agreement by and between HMS Income LLC and Main Street Capital Corporation (Filed as Exhibit No. (k)(2) to the Registrant's Registration Statement on Form N-2 filed with the SEC on December 16, 2011 (File No. 333-178548) and incorporated by reference herein).
- (k)(2) Agreement and Plan of Merger (Filed as Exhibit (k)(3) to the Registrant's pre-effective Amendment No. 3 to the Registration Statement on Form N-2 filed with the SEC on May 31, 2012 (File No. 333-178548) and incorporated by reference herein).
- (k)(3) Form of Indemnification Agreement by and between Registrant and each of its Affiliated Directors and Officers (Filed as Exhibit (k)(5) to the Registrant's pre-effective Amendment No. 3 to the Registration Statement on Form N-2 filed with the SEC on May 31, 2012 (File No. 333-178548) and incorporated by reference herein).
- (k)(4) Form of Indemnification Agreement by and between Registrant and each of its Independent Directors (Filed as Exhibit (k)(6) to the Registrant's pre-effective Amendment No. 3 to the Registration Statement on Form N-2 filed with the SEC on May 31, 2012 (File No. 333-178548) and incorporated by reference herein).
- (k)(5) Escrow Agreement (Filed as Exhibit (k)(7) to the Registrant's post-effective Amendment No. 1 to the Registration Statement on Form N-2 filed with the SEC on June 25, 2012 (File No. 333-178548) and incorporated by reference herein).
- (k)(6) Amended and Restated Conditional Fee Waiver Agreement (Filed as Exhibit 10.11 to the Registrant's Annual Report on Form 10-K filed with the SEC on March 27, 2013 (File No. 814-00939) and incorporated by reference herein).
- (k)(7) First Amendment to Amended and Restated Conditional Fee Waiver Agreement (Filed as Exhibit (k)(8) to the Registrant's Post-Effective Amendment No. 5 to the Registration Statement on Form N-2 filed with the SEC on May 14, 2013 (File No. 333-178548) and incorporated by reference herein).
- (k)(8) Second Amendment to Amended and Restated Conditional Fee Waiver Agreement (Filed as Exhibit 10.1 to the Registrant's current report on Form 8-K filed with the SEC on June 28, 2013 (File No. 814-00939) and incorporated by reference herein).
- (k)(9) Expense Support and Conditional Reimbursement Agreement by and between the Registrant and the Adviser (Filed as Exhibit 10.1 to the Registrant's current report on Form 8-K filed with the SEC on November 12, 2013 (File No. 814-00939) and incorporated by reference herein).
- (k)(10) Third Amendment to Amended and Restated Conditional Fee Waiver Agreement (Filed as Exhibit 10.1 to the Registrant's current report on Form 8-K filed with the SEC on January 6, 2014 (File No. 814-00939) and incorporated by reference herein).
- (k)(11) Expense Support and Conditional Reimbursement Agreement by and between the Registrant and the Adviser (Filed as Exhibit 10.1 to the Registrant's current report on Form 8-K filed with the SEC on January 6, 2014 (File No. 814-00939) and incorporated by reference herein).
- (k)(12) Senior Secured Revolving Credit Agreement, dated as of March 11, 2014, by and among HMS Income Fund, Inc., as borrower, the financial institutions party thereto as lenders, and Capital One, National Association, as Lead Arranger, Sole Book Runner and Administrative Agent (Filed as part of the Registrant's Current Report on Form 8-K, filed with the SEC on March 14, 2014 and incorporated by reference herein).
- (k)(13) Amendment to Expense Support and Conditional Reimbursement Agreement by and between the Registrant and the Adviser (Filed as Exhibit 10.1 to the Registrant's current report on Form 8-K filed with the SEC on April 2, 2014 (File No. 814-00939) and incorporated by reference herein).

- (k)(14) First Amendment to Loan Documents among Registrant, Capital One, National Association and HMS Equity Holding LLC (Filed as Exhibit 10.1 to the Registrant's current report on Form 8-K filed with the SEC on June 5, 2014 (File No. 814-00939) and incorporated by reference herein).
- (k)(15) Loan Financing and Servicing Agreement among Registrant, HMS Funding LLC, the lenders party thereto and Deutsche Bank AG, New York Branch (Filed as Exhibit 10.2 to the Registrant's current report on Form 8-K filed with the SEC on June 5, 2014 (File No. 814-00939) and incorporated by reference herein).
- (k)(16) Second Amendment to Expense Support and Conditional Reimbursement Agreement by and between the Registrant and the Adviser (Filed as Exhibit 10.1 to the Registrant's current report on Form 8-K filed with the SEC on June 30, 2014 (File No. 814-00939) and incorporated by reference herein).
- (k)(17) Amendment No. 1 to Loan Financing and Servicing Agreement by and among HMS Funding I LLC, as Borrower, HMS Income Fund, Inc., as Equityholder and Servicer, the financial institutions party thereto as lenders, Deutsche Bank AG, New York branch as Administrative Agent and as a lender and U.S. Bank National Association, as Collateral Agent and Collateral Custodian (Filed as Exhibit 10.1 to the Registrant's current report on Form 8-K filed with the SEC on July 25, 2014 (File No. 814-00939) and incorporated by reference herein).
- (k)(18) Second Amendment to Credit Agreement (Filed as Exhibit 10.1 to the Registrant's current report on Form 8-K filed with the SEC on September 25, 2014 (File No. 814-00939) and incorporated by reference herein).
- (k)(19) Third Amendment to Expense Support and Conditional Reimbursement Agreement by and between the Registrant and the Adviser (Filed as Exhibit 10.1 to the Registrant's current report on Form 8-K filed with the SEC on September 30, 2014 (File No. 814-00939) and incorporated by reference herein).
- (k)(20) Amendment No. 2 to Loan Financing and Servicing Agreement by and among HMS Funding I LLC, as Borrower, HMS Income Fund, Inc., as Equityholder and Servicer, the financial institutions party thereto as lenders, Deutsche Bank AG, New York branch as Administrative Agent and as a lender and U.S. Bank National Association, as Collateral Agent and Collateral Custodian (Filed as Exhibit 10.1 to the Registrant's current report on Form 8-K filed with the SEC on December 8, 2014 (File No. 814-00939) and incorporated by reference herein).
- (k)(21) Amendment No. 3 to Loan Financing and Servicing Agreement by and among HMS Funding I LLC, as Borrower, HMS Income Fund, Inc., as Equityholder and Servicer, the financial institutions party thereto as lenders, Deutsche Bank AG, New York branch as Administrative Agent and as a lender and U.S. Bank National Association, as Collateral Agent and Collateral Custodian (Filed as Exhibit 10.1 to the Registrant's current report on Form 8-K filed with the SEC on February 9, 2015 (File No. 814-00939) and incorporated by reference herein).
- (k)(22) Amendment No. 4 to the Loan Financing and Servicing Agreement by and among HMS Funding I LLC, as Borrower, HMS Income Fund, Inc., as Equityholder and Servicer, the financial institutions party thereto as lenders, Deutsche Bank AG, New York branch as Administrative Agent and as a lender and U.S. Bank National Association, as Collateral Agent and Collateral Custodian (Filed as Exhibit 10.1 to the Registrant's current report on Form 8-K filed with the SEC on May 8, 2015 (File No. 814-00939) and incorporated by reference herein).
- (k)(23) Third Amendment to Senior Secured Revolving Credit Agreement, dated as of May 13, 2015, by and among HMS Income Fund, Inc., as borrower, the financial institutions party thereto as lenders, Capital One, National Association, as Lead Arranger, Sole Book Runner and Administrative Agent, and HMS Equity Holding, LLC as Guarantor (Filed as Exhibit 10.1 to the Registrant's current report on Form 8-K filed with the SEC on May 15, 2015 (File No. 814-00939) and incorporated by reference herein).
- (k)(24) Amended and Restated Loan Financing and Servicing Agreement dated as of May 18, 2015 by and between HMS Funding I LLC, as Borrower, HMS Income Fund, Inc, as Equityholder and Servicer, the financial institutions party thereto as lenders, Deutsche Bank AG, New York branch, as Administrative Agent and as a lender, and U.S. Bank National Association, as Collateral Agent and Collateral Custodian (Filed as Exhibit 10.1 to the Registrant's current report on Form 8-K filed with the SEC on May 22, 2015 (File No. 814-00939) and incorporated by reference herein).
- (k)(25) Fourth Amendment to Senior Secured Revolving Credit Agreement, dated as of May 29, 2015, by and among HMS Income Fund, Inc., as borrower, the financial institutions party thereto as lenders, Capital One, National Association, as Lead Arranger, Sole Book Runner and Administrative Agent, and HMS Equity Holding, LLC as Guarantor (Filed as Exhibit 10.1 to the Registrant's current report on Form 8-K filed with the SEC on June 2, 2015 (File No. 814-00939) and incorporated by reference herein).
- (k)(26) First Amendment to the Amended and Restated Loan Financing and Servicing Agreement, dated as of June 17, 2015, by and among HMS Funding I, LLC, as Borrower, HMS Income Fund, Inc., as Equityholder and Servicer, the financial institutions party thereto as Lenders, U.S. Bank National Association, as Collateral Agent and Deutsche Bank AG, New York Branch, as Administrative Agent (Filed as Exhibit 10.1 to the Registrant's current report on Form 8-K filed with the SEC on June 23, 2015 (File No. 814-00939) and incorporated by reference herein).
- (l) Opinion and Consent of Venable LLP is filed herewith.
- (m) Not applicable
- (n)(1) Consent of Grant Thornton LLP regarding HMS Income Fund, Inc is filed herewith.
- (n)(2) Report of Independent Registered Public Accounting Firm from Grant Thornton LLP regarding HMS Income Fund, Inc. with respect to the Senior Securities table contained herein is filed herewith.
- (o) Not applicable
- (p) Not applicable

- (q) Not applicable
- (r)(1) Code of Ethics of the Registrant. \*
- (r)(2) Code of Ethics of HMS Adviser LP. \*
- (r)(3) Code of Ethics of Main Street Capital Corporation and MSC Adviser I, LLC. \*
- (r)(4) Code of Ethics of Hines Securities, Inc. (Filed as part of the Registrant's pre-effective Amendment No. 3 to the Registration Statement on Form N-2, filed with the SEC on May 31, 2012 (File No. 333-178548) and incorporated by reference herein).
- 99(1) Power of Attorney Peter Shaper (Filed as Exhibit 99(2) to the Registrant's post-effective Amendment No. 3 to the Registration Statement on Form N-2, filed with the SEC on March 28, 2013 (File No. 333-178548) and incorporated by reference herein).
- 99(2) Power of Attorney John O. Niemann, Jr. (Filed as Exhibit 99(3) to the Registrant's post-effective Amendment No. 3 to the Registration Statement on Form N-2, filed with the SEC on March 28, 2013 (File No. 333-178548) and incorporated by reference herein).
- 99(3) Power of Attorney Curtis L. Hartman (Filed as Exhibit 99(4) to the Registrant's post-effective Amendment No. 3 to the Registration Statement on Form N-2, filed with the SEC on March 17, 2014 (File No. 333-178548) and incorporated by reference herein).
- 99(4) Power of Attorney Gregory R. Geib (Filed as Exhibit 99(5) to the Registrant's post-effective Amendment No. 3 to the Registration Statement on Form N-2, filed with the SEC on March 17, 2014 (File No. 333-178548) and incorporated by reference herein).

#### Item 26. Marketing Arrangements

The information contained under the heading "Plan of Distribution" in this Registration Statement is incorporated herein by reference.

#### Item 27. Other Expenses of Issuance and Distribution

Non-Transaction Based Compensation	\$ 387,389
SEC registration fee	\$ 52,032
FINRA filing fee	\$ 67,667
Legal fees and expenses	\$ 4,500,000
Printing and mailing expenses	\$ 6,000,000
Accounting fees and expenses	\$ 1,400,000
Blue sky filing fees and expenses	\$ 500,000
Advertising and sales literature	\$ 3,000,000
Due diligence expenses	\$ 3,000,000
Transfer agent fees	\$ 3,117,912
Bank and other Administrative Expenses	\$ 250,000
Total	\$ 22,275,000

The amounts set forth above, except for the SEC and FINRA fees, will in each case be estimated and assumed that we sell all of the shares being registered by this registration statement. All of the expenses set forth above shall be borne by the Registrant.

#### Item 28. Persons Controlled by or Under Common Control

- HMS Equity Holding LLC, a Delaware limited liability
  company
- HMS Funding I LLC, a Delaware limited liability company

For a more detailed discussion of these entities, see "Management," "Certain Relationships and Related Party Transactions" and "Control Persons and Principal Stockholders" in the prospectus contained herein.

In addition, HMS Income Fund, Inc may be deemed to control certain portfolio companies. For a more details discussion of these entities, see "Portfolio Companies" in the prospectus contained herein.

<sup>\*</sup> Previously filed.

#### Item 29. Number of Holders of Securities

The following table sets forth the number of record holders of the Registrant's capital stock atJuly 15, 2015.

Title of Class	Number of Record Holders	
Common stock, \$0.001 par value per share	10,484	

#### Item 30. Indemnification

Maryland law permits a Maryland corporation to include in its charter a provision limiting the liability of its directors and officers to the corporation and its stockholders for money damages except for liability resulting from (a) actual receipt of an improper benefit or profit in money, property or services or (b) active and deliberate dishonesty established by a final judgment and which is material to the cause of action.

Maryland law requires a corporation (unless its charter provides otherwise, which our charter does not) to indemnify a director or officer who has been successful in the defense of any proceeding to which he or she is made or threatened to be made a party by reason of his or her service in that capacity. Maryland law permits a corporation to indemnify its present and former directors and officers, among others, against judgments, penalties, fines, settlements and reasonable expenses actually incurred by them in connection with any proceeding to which they may be made or threatened to be made a party by reason of their service in those or other capacities unless it is established that (a) the act or omission of the director or officer was material to the matter giving rise to the proceeding and (1) was committed in bad faith or (2) was the result of active and deliberate dishonesty, (b) the director or officer actually received an improper personal benefit in money, property or services or (c) in the case of any criminal proceeding, the director or officer had reasonable cause to believe that the act or omission was unlawful. However, under Maryland law, a Maryland corporation may not indemnify for an adverse judgment in a suit by or in the right of the corporation or for a judgment of liability on the basis that a personal benefit was improperly received, unless in either case a court orders indemnification, and then only for expenses. In addition, Maryland law permits a corporation to advance reasonable expenses to a director or officer upon the corporation's receipt of (a) a written affirmation by the director or officer of his or her good faith belief that he or she has met the standard of conduct necessary for indemnification by the corporation and (b) a written undertaking by him or her or on his or her behalf to repay the amount paid or reimbursed by the corporation if it is ultimately determined that the standard of conduct was not met.

Our charter contains a provision that limits the liability of our directors and officers to us and our stockholders for money damages and our charter requires us to indemnify and advance expenses (including reasonable attorneys' fees and amounts reasonably paid in settlement) to (i) any present or former director or officer, (ii) any individual who, while a director or officer and, at our request, serves or has served another corporation, partnership, limited liability company, joint venture, trust, employee benefit plan or other enterprise as a director, officer, partner, member, manager or trustee and (iii) our Adviser and its directors, executive officers and controlling persons, and any other person or entity affiliated with it. However, in accordance with guidelines adopted by the North American Securities Administrators Association, our charter and the Investment Advisory Agreement provide that we may not indemnify an indemnitee for any liability or loss suffered by such indemnitee nor hold harmless such indemnitee for any loss or liability suffered by us unless (1) the indemnitee has determined, in good faith, that the course of conduct which caused the loss or liability was in the best interests of our Company, (2) the indemnitee was acting on behalf of or performing services for us, (3) the liability or loss suffered was not the result of negligence or misconduct by our Adviser, an affiliate of our Adviser, or an interested director of the Company, or was not the result of gross negligence or misconduct by an independent director of the Company and (4) the indemnification or agreement to hold harmless is only recoverable out of our net assets and not from our stockholders. In addition, we expect that Main Street and Main Street Partners will indemnify us for losses or damages arising out of their respective misfeasance, bad faith, gross negligence in the performance of their respective duties or by reason of the reckless disregard of their respective duties and obligations under the Sub-Advisory Agreement or the violation of applicable law or the breach of any representation in the Sub-Advisory Agreement. In accordance with the 1940 Act, we will not indemnify any person for any liability to which such person would be subject by reason of such person's misfeasance, bad faith, gross negligence or reckless disregard of the duties involved in the conduct of his office. In addition, we will not provide indemnification to a person for any loss or liability arising from an alleged violation of federal or state securities laws unless one or more of the following conditions are met: (1) there has been a successful adjudication on the merits of each count involving alleged material securities law violations; (2) such claims have been dismissed with prejudice on the merits by a court of competent jurisdiction; or (3) a court of competent jurisdiction approves a settlement of the claims against the indemnitee and finds that indemnification of the settlement and the related costs should be made, and the court considering the request for indemnification has been advised of the position of the SEC and of the published position of any state securities regulatory authority in which the securities were offered or sold as to indemnification for violations of securities laws.

We may advance funds to an indemnitee for legal expenses and other costs incurred as a result of legal action for which indemnification is being sought only if all of the following conditions are met: (i) the legal action relates to acts or omissions with respect to the performance of duties or services on our behalf; (ii) the indemnitee has provided us with written affirmation of his or her good faith belief that he or she has met the standard of conduct necessary for indemnification; (iii) the legal action is initiated by a third party who is not a stockholder

or the legal action is initiated by a stockholder acting in his or her capacity as such and a court of competent jurisdiction specifically approves such advancement; and (iv) the indemnitee undertakes to repay the advanced funds to us, together with the applicable legal rate of interest thereon, in cases in which he or she is found not to be entitled to indemnification.

Insofar as indemnification for liabilities arising under the Securities Act may be permitted to our directors, officers and controlling persons pursuant to the provisions described above, or otherwise, we have been advised that in the opinion of the SEC such indemnification is against public policy as expressed in the Securities Act and is, therefore, unenforceable. In the event that a claim for indemnification against such liabilities (other than the payment by us of expenses incurred or paid by a director, officer or controlling person in the successful defense of an action, suit or proceeding) is asserted by a director, officer or controlling person in connection with the securities being registered, we will, unless in the opinion of our counsel the matter has been settled by controlling precedent, submit to a court of appropriate jurisdiction the question whether such indemnification by us is against public policy as expressed in the Securities Act and will be governed by the final adjudication of the court of the issue.

#### Item 31. Business and Other Connections of Investment Adviser

A description of any other business, profession, vocation, or employment of a substantial nature in which our Adviser, and each director or executive officer of our Adviser, is or has been during the past two fiscal years, engaged in for his or her own account or in the capacity of director, officer, employee, partner or trustee, is set forth in Part A of this Registration Statement in the sections entitled "Management," "Portfolio Management" and "Investment Advisory and Administrative Services Agreement." Additional information regarding our Adviser is set forth in its Form ADV, as filed with the Securities and Exchange Commission (SEC File No. 801-76585), which may be viewed on the internet at www.adviserinfo.sec.gov under the name of HMS Adviser LP.

#### Item 32. Location of Accounts and Records

All accounts, books and other documents required to be maintained by Section 31(a) of the Investment Company Act of 1940, and the rules thereunder will be maintained at the offices of:

(1)the Registrant, 2800 Post Oak Boulevard, Suite 5000, Houston, Texas 77056-

6118:

(2)the Transfer Agent, DST Systems Inc., 333 W. 11th St. Kansas City, Missouri 64105:

(3)the Custodian, Amegy Bank National Association, 1221 McKinney Street, Houston, Texas 77010:

(4)the Custodian, U.S. Bank National Association, whose address is One Federal Street, 3rd Floor, Boston, Massachusetts 02110;

(5)the Investment Adviser, 2800 Post Oak Boulevard, Suite 5000, Houston, Texas 77056-6118

#### Item 33. Management Services

Not Applicable.

#### Item 34. Undertakings

We hereby undertake:

- (1)To suspend the offering of shares until the prospectus is amended
  - if:
  - (i) subsequent to the effective date of this registration statement, our net asset value declines more than ten percent from our net asset value as of the effective date of this registration statement, or
  - (ii) our net asset value increases to an amount greater than our net proceeds as stated in the prospectus.
- (2)To file, during any period in which offers or sales are being made, a post-effective amendment to this registration statement:
  - (i) to include any prospectus required by Section 10(a)(3) of the Securities Act of 1933.
  - (ii) to reflect in the prospectus any facts or events after the effective date of the registration statement (or the most recent post-effective amendment thereof) which, individually or in the aggregate, represent a fundamental change in the information set forth in the registration statement; and
  - (iii) to include any material information with respect to the plan of distribution not previously disclosed in the registration statement or any material change to such information in the registration statement.
- (3)That, for the purpose of determining any liability under the Securities Act of 1933, each such post-effective amendment shall be deemed to be a new registration statement relating to the securities offered therein, and the offering of those securities at that time shall be deemed to be the initial bona fide offering thereof; and
- (4)To remove from registration by means of a post-effective amendment any of the securities being registered which remain unsold at the termination of the offering.
- (5)That, for the purpose of determining liability under the Securities Act of 1933 to any purchaser, if the Registrant is subject to Rule 430C: Each prospectus filed pursuant to Rule 497(b), (c), (d) or (e) under the Securities Act of 1933 as part of a registration statement relating to an offering, other than prospectuses filed in reliance on Rule 430A under the Securities Act of 1933, shall

be deemed to be part of and included in the registration statement as of the date it is first used after effectiveness. Provided, however, that no statement made in a registration statement or prospectus that is part of the registration statement or made in a document incorporated or deemed incorporated by reference into the registration statement or prospectus that is part of the registration statement will, as to a purchaser with a time of contract of sale prior to such first use, supersede or modify any statement that was made in the registration statement or prospectus that was part of the registration statement or made in any such document immediately prior to such date of first use.

- (6)That for the purpose of determining liability of the Registrant under the Securities Act of 1933 to any purchaser in the initial distribution of securities: the undersigned Registrant undertakes that in a primary offering of securities of the undersigned Registrant pursuant to this registration statement, regardless of the underwriting method used to sell the securities to the purchaser, if the securities are offered or sold to such purchaser by means of any of the following communications, the undersigned Registrant will be a seller to the purchaser and will be considered to offer or sell such securities to the purchaser:
  - (i) any preliminary prospectus or prospectus of the undersigned Registrant relating to the offering required to be filed pursuant to Rule 497 under the Securities Act of 1933;
  - (ii) the portion of any advertisement pursuant to Rule 482 under the Securities Act of 1933 relating to the offering containing material information about the undersigned Registrant or its securities provided by or on behalf of the undersigned Registrant; and
  - (iii) any other communication that is an offer in the offering made by the undersigned Registrant to the purchaser.

#### **SIGNATURES**

Pursuant to the requirements of the Securities Act of 1933 and/or the Investment Company Act of 1940, the Registrant has duly caused thisAmendment No. 1 to the Registration Statement on Form N-2 to be signed on its behalf by the undersigned, thereunto duly authorized, in the City of Houston, and State of Texas, on thel7th day of July 2015.

#### HMS INCOME FUND, INC.

By: /s/ Ryan T. Sims
Name: Ryan T. Sims

Title: Chief Financial Officer and Secretary

Pursuant to the requirements of the Securities Act of 1933, as amended, this Amendment No. 1 to the Registration Statement on Form N-2 has been signed below by the following persons in the capacities and on the dates indicated:

Signature	Title	Date
/s/ Sherri W. Schugart Sherri W. Schugart	Chairman, Chief Executive Officer and President (Principal Executive Officer)	July 17, 2015
/s/ Ryan T. Sims Ryan T. Sims	Chief Financial Officer and Secretary (Principal Financial Officer)	July 17, 2015
* David M. Covington	Chief Accounting Officer and Treasurer (Principal Accounting Officer)	July 17, 2015
* John O. Niemann, Jr.	Director	July 17, 2015
* Peter Shaper	Director	July 17, 2015
* Gregory Geib	Director	July 17, 2015
* Curtis L. Hartman	Director	July 17, 2015

<sup>\*</sup> Signed by Ryan T. Sims on behalf of those identified pursuant to his designation as attorney-in-fact on June 2, 2015.



### SUBSCRIPTION AGREEMENT FOR SHARES OF HMS INCOME FUND, INC.

Investment Amour (The minimum investme			Initial Purchase Subsequent Purchase	
A. Rights of Accumulation Please this and future purchases will receive			v for rights of accumulati	on privileges, so
ax ID/SSN or Account Number	Tax ID/SSN or A	ccount Number	Tax ID/SSN or Acco	ount Number
B. Net Commission Purchase Place if you qualify. (Designate purchase ty)  FEE BASED (3937)	pe below) BROKER (55) REG	o for a Net Commission Purchas		atails to determine
WNERSHIP TYPE (Select only on		Ti:! D!	Overtedial Assessed	T
Non-Custodial A Brokerage Account Number	ccount type	Custodian Account Numb	Custodial Account	iype
INDIVIDUAL OR JOINT TENANT V   TRANSFER ON DEATH Optional Louisiana or Puerto Rico resion   TENANTS IN COMMON   COMMUNITY PROPERTY   UNIFORM GIFT/TRANSFER TO N State of   PENSION PLAN Include Certifical	designation. Not available for lents. See Section 3D. IINORS	☐ IRA ☐ ROTH IRA ☐ SEP IRA ☐ SIMPLE IRA ☐ OTHER ☐ CUSTODIAN INFORMAT	ION (To be completed t	oy Custodian)
TRUST Include Certification of Invo CORPORATION / PARTNERSHIF Corporate Resolution or Partnership  VESTOR INFORMATION Investor Name (Investor/Trustee/E	estment Powers Form  O / OTHER Agreement Required  Executor/Authorized Signatory Inform	CUSTODIAN TAX ID # CUSTODIAN PHONE # action)		
TRUST Include Certification of Invo CORPORATION / PARTNERSHIF Corporate Resolution or Partnership NVESTOR INFORMATION	estment Powers Form  O / OTHER Agreement Required  Executor/Authorized Signatory Inform	Custodian Tax ID # Custodian Phone # _  attion)  ress is different than residential st		
TRUST Include Certification of Invo CORPORATION / PARTNERSHIF Corporate Resolution or Partnership NVESTOR INFORMATION Investor Name (Investor/Trustee/E (Residential street address MUST be pi	estment Powers Form  D / OTHER Agreement Required  Executor/Authorized Signatory Information of the covided. See Section 4 if mailing additional m	CUSTODIAN TAX ID # CUSTODIAN PHONE # _  ation) ress is different than residential st	reet address.) Gender	
TRUST Include Certification of Invo CORPORATION / PARTNERSHIF Corporate Resolution or Partnership NVESTOR INFORMATION Investor Name (Investor/Trustee/E (Residential street address MUST be pi	estment Powers Form  O / OTHER  Agreement Required  Executor/Authorized Signatory Information 4 if mailing additions and in the second of the second and in	CUSTODIAN TAX ID # CUSTODIAN PHONE # _  ation) ress is different than residential st	reet address.)	
TRUST Include Certification of Invo CORPORATION / PARTNERSHIF Corporate Resolution or Partnership NVESTOR INFORMATION Investor Name (Investor/Trustee/E (Residential street address MUST be pi	estment Powers Form  D / OTHER Agreement Required  Executor/Authorized Signatory Information of the covided. See Section 4 if mailing additional m	CUSTODIAN TAX ID # CUSTODIAN PHONE # _ ation) ress is different than residential stame  DYYYYY)	reet address.) Gender Daytime Phone	
TRUST Include Certification of Inv CORPORATION / PARTNERSHIF Corporate Resolution or Partnership  NVESTOR INFORMATION Investor Name (Investor/Trustee/E (Residential street address MUST be pr First Name Social Security Number	estment Powers Form  // OTHER o Agreement Required  Executor/Authorized Signatory Information  (MI) Last Na  Date of Birth (MM/DI	CUSTODIAN TAX ID # CUSTODIAN PHONE # _  ation) ress is different than residential stame  DYYYYY)	reet address.) Gender Daytime Phone	Number
TRUST Include Certification of Inv CORPORATION / PARTNERSHIF Corporate Resolution or Partnershif  NVESTOR INFORMATION Investor Name (Investor/Trustee/E (Residential street address MUST be pt First Name Social Security Number  Residential Street Address  If Non-U.S. Citizen, Specify Count	estment Powers Form  // OTHER o Agreement Required  Executor/Authorized Signatory Information  (MI) Last Na  Date of Birth (MM/DI	CUSTODIAN TAX ID # CUSTODIAN PHONE # _  ation) ress is different than residential st  attre  D/YYYY)  S  ellow (required)	Gender  Daytime Phone tate  Zip (	Number
TRUST Include Certification of Inva CORPORATION / PARTNERSHIE Corporate Resolution or Partnership  NVESTOR INFORMATION Investor Name (Investor/Trustee/E (Residential street address MUST be pr First Name  Social Security Number  Residential Street Address  If Non-U.S. Citizen, Specify Count   Resident Allien   Non-Residential Street Allien   Non-Res	estment Powers Form  // OTHER  Agreement Required  Executor/Authorized Signatory Information addr  (MI) Last Na  Date of Birth (MM/DI  City  ry of Citizenship and Select One be ent Alien (Attach a completed Form	Custodian Tax ID # Custodian Phone # _  attion) ess is different than residential st  attion  D/YYYY)  Selow (required) W8-BEN)	reet address.) Gender Daytime Phone	Number
TRUST Include Certification of Inva CORPORATION / PARTNERSHIE Corporate Resolution or Partnership  NVESTOR INFORMATION Investor Name (Investor/Trustee/E (Residential street address MUST be pr First Name  Social Security Number  Residential Street Address  If Non-U.S. Citizen, Specify Count   Resident Alien   Non-Residential Street Alien	estment Powers Form  // OTHER  Agreement Required  Executor/Authorized Signatory Information addr  (MI) Last Na  Date of Birth (MM/DI  City  ry of Citizenship and Select One be ent Alien (Attach a completed Form	CUSTODIAN TAX ID # CUSTODIAN PHONE # _  action) ress is different than residential st  action  D/YYYY)  Selow (required) W8-BEN) Information, if applicable)	Gender  Daytime Phone tate  Zip (	Number
TRUST Include Certification of Invo CORPORATION / PARTNERSHIE Corporate Resolution or Partnership  NVESTOR INFORMATION Investor Name (Investor/Trustee/E (Residential street address MUST be pr First Name  Social Security Number  Residential Street Address  If Non-U.S. Citizen, Specify Count  Resident Allien Non-Residential Street Address	estment Powers Form  // OTHER pagreement Required  Recutor/Authorized Signatory Information and the covided. See Section 4 if mailing adds  (MI) Last Na  Date of Birth (MM/DI  City  ry of Citizenship and Select One be ent Alien (Attach a completed Form  To-Trustee/Co-Authorized Signatory Information (Section 1)	CUSTODIAN TAX ID # CUSTODIAN PHONE # _  attion) ess is different than residential st same  DYYYY)  Selow (required) W8-BEN) Information, if applicable)	Gender  Daytime Phone tate Zip i	Number Code
TRUST Include Certification of Invit CORPORATION / PARTNERSHIE Corporate Resolution or Partnership NVESTOR INFORMATION Investor Name (Investor/Trustee/E (Residential street address MUST be pr First Name  Social Security Number  Residential Street Address  If Non-U.S. Citizen, Specify Count Resident Alien Non-Resider, Co-Investor/C First Name	estment Powers Form  // OTHER  Agreement Required  Executor/Authorized Signatory Inform rovided. See Section 4 if mailing addr  (MI) Last Na  Date of Birth (MM/DI  City  ry of Citizenship and Select One be ent Alien (Attach a completed Form  Co-Trustee/Co-Authorized Signatory I  (MI) Last Na	CUSTODIAN TAX ID # CUSTODIAN PHONE # _  attion)  ess is different than residential st  aime  DYYYYY)  Selow (required)  W8-BEN)  Information, if applicable)  aime  DYYYYY)	Country of Citizensh  Gender  Daytime Phone  Country of Citizensh  Gender  Daytime Phone	Number Code
TRUST Include Certification of Invalid Corporate Resolution or Partnership Corporate Resolution or Partnership NVESTOR INFORMATION  Investor Name (Investor/Trustee/Is (Residential street address MUST be provided in the Investor of Investor of Its Name)  Social Security Number  If Non-U.S. Citizen, Specify Count President Alien Non-Resident Alien Non-Resident Name  Co-Investor Name (Co-Investor/Count Name)	estment Powers Form  I OTHER Description Agreement Required  Recutor/Authorized Signatory Information and the convided. See Section 4 if mailing addition (MI)  Last Na  Date of Birth (MM/DI)  City  Ty of Citizenship and Select One be ent Alien (Attach a completed Formation (MI)  Last Na  Date of Birth (MM/DI)  City  Date of Birth (MM/DI)  City	CUSTODIAN TAX ID # CUSTODIAN PHONE #  attion) ress is different than residential st raime  DYYYYY)  Solow (required) W8-BEN) Information, if applicable) RMB DYYYYY)	Country of Citizensh  Gender  Daytime Phone  Country of Citizensh  Gender  Daytime Phone	Number  Code  ip  Number

	Tax ID Nu		Date of Trust	Exemptions	
					instructions at www.irs.go
one. Required,				Exempt payee	code (if any)
☐ Trust	S-Corp C-Corp	LLC Pa	ırtnership		m FATCA reporting
				code (if any)_	
			s only; must equal 100%.)	100 200	wailable for Louisiana Primary Secondary
(MI)	Last Name	SSN:	Date of Birth (MM	/DD/YYYY)	☐ Primary
					Secondary
(MI)	Last Name	SSN:	Date of Birth (MV	/DD/YYYY)	☐ Primary
8			,		Secondary
(MI)	Last Name	SSN:	Date of Birth (MV	/DD/YYYY)	Primary
0.02	Eddi Hairio		Date of Distription	,,,,,,	Secondary
				ns.	
e for Shares o	f HMS Income Fund, Inc.	and elect the distrib	ution option indicated bel	ow:	
tion Reinvest	tment Plan (See Prospect)	us for details)			
l held account	s, if you elect cash distribu	tions the funds must	be sent to the Custodian.		
		above (Available fo	or Non-Custodial Investors	only.)	
neck Mailed 1	to the address set forth				
neck Mailed	to Third Party/Custodia		14.7		
neck Mailed			Mailing Address		
neck Mailed	to Third Party/Custodia		Mailing Address  Zip Code		Account Number (Requir
neck Mailed	to Third Party/Custodia				Account Number (Page
neck Mailed i	to Third Party/Custodia nancial Institution State		Zip Code		Account Number (Requi
neck Mailed intity Name/Fir	to Third Party/Custodia nancial Institution State  Attach a pre-printed voi		Zip Code		•
neck Mailed intity Name/Fir	to Third Party/Custodia nancial Institution State	listribution into my ch HMS Income Fund,	Zip Code  stodial Investors Only)  ecking or savings account.	This authority w	
F -	(MI)  (MI)  (MI)  (MI)  YOU WAN on to enroll in the for Shares of	(MI) Last Name  (MI) Last Name	(MI) Last Name SSN:  (VII) Last Name SSN:  (VIII) Last Name SSN:  (VIII) Last Name SSN:	(MI) Last Name SSN: Date of Birth (MM  RESS (If different than residential street address provided in Section 3A)  City State  YOU WANT TO RECEIVE YOUR DISTRIBUTIONS (Select only one) on to enroll in the Distribution Reinvestment Plan or to elect to receive cash distribution er for Shares of HMS Income Fund, Inc. and elect the distribution option indicated bel	Death Beneficiary Information (Individual or Joint Account with rights of survivorship only.) (Not of sidents.) (Beneficiary Date of Birth required. Whole percentages only; must equal 100%.)  (MI) Last Name SSN: Date of Birth (MM/DD/YYYY)  (MI) Last Name SSN: Date of Birth (MM/DD/YYYY)

PLEASE ATTACH A PRE-PRINTED VOIDED CHECK

HMSISUB 5/15

BROKER-DEALER/FINANCIAL ADVISOR INFORMATION (Required Information. All fields.	must be completed)
--	--------------------

DROKEN-DEALEN/FINANCIAL ADVISOR INFORMATION (Required information. All fields must be completed)
The Financial Advisor must sign below to complete the order. The Financial Advisor hereby warrants that he/she is duly licensed and may lawfully sell Shares in the state designated as the investor's legal residence.

Broker-Dealer	Financial Adv	risor Name	Check if you are a Registered Investment Advisor (RIA)
Advisor Mailing Address			
City		State	Zip Code
Financial Advisor Number	Branch Number	Telephone Number	
E-mail Address		Fax Number	

Please note that unless previously agreed to in writing by HMS Income Fund, Inc., all sales of securities must be made through a Broker-Dealer, including when an RIA has introduced the sale. In all cases, Section 6 must be completed.

The undersigned confirm(s) which confirmation is made on behalf of the Broker-Dealer with respect to sales of securities made through a The undersigned confirm(s) which confirmation is made on behalf of the Broker-Dealer with respect to sales of securities made through a Broker-Dealer, that they (i) have reasonable grounds to believe that the information and representations concerning the investor identified herein are true, correct and complete in all respects; (ii) have discussed such investor's prospective purchase of Shares with such investor; (iii) have advised such investor of all pertinent facts with regard to the lack of liquidity and marketability of the Shares; (iv) have delivered or made available a current Prospectus and related supplements, if any, to such investor; (v) have reasonable grounds to believe that the purchase of Shares is a suitable investment for such investor, that such investor meets the suitability standards applicable to such investor set forth in the Prospectus and related supplements, if any, and that such investor is in a financial position to enable such investor to realize the benefits of such an investment and to suffer any loss that may occur with respect thereto.

The undersigned Financial Advisor further represents and certifies that, in connection with this subscription for Shares, he or she has complied with and has followed all applicable policies and procedures under his or her firm's existing Anti-Money Laundering Program and Customer Identification Program.

X		X	
Financial Advisor Signature	Date	Branch Manager Signature (If required by Broker-Dealer)	Date

3

HMSISUB 5/15

#### SUBSCRIBER SIGNATURES

HMS Income Fund, Inc. is required by law to obtain, verify and record certain personal information from you or persons on your behalf in order to establish the account. Required information includes name, date of birth, permanent residential address and social security/taxpayer identification number. We may also ask to see other identifying documents. If you do not provide the information, HMS Income Fund, Inc. may not be able to open your account. By signing the Subscription Agreement, you agree to provide this information and confirm that this information is true and correct. If we are unable to verify your identity, or that of another person(s) authorized to act on your behalf, or if we believe we have identified potentially criminal activity, we reserve the right to take action as we deem appropriate which may include closing your account.

Please separately initial each of the representations below. Except in the case of fiduciary accounts, you may not grant any person a power of attorney to make the representations on your behalf. In order to induce HMS Income Fund, Inc. to accept this subscription, I hereby represent and warrant to you as follows:

#### PLEASE NOTE: ALL ITEMS MUST BE READ AND INITIALED

(a)	A copy of the Prospectus of HMS Income Fund, Inc. has been delivered or made available to me.		
		Initials	Initials
(b)	I/We have (i) a minimum net worth (not including home, home furnishings and personal automobiles) of at least		
	\$250,000, or (ii) a minimum net worth (as previously described) of at least \$70,000 and a minimum annual gross income of at least \$70,000, or that I meet the higher suitability requirements imposed by my state of primary residence as set forth in the Prospectus under "SUITABILITY STANDARDS."	Initials	Initials
(c)	I acknowledge that there is no public market for the Shares and, thus, my investment in Shares is not liquid.		
		Initials	Initials
(d)	I am purchasing the Shares for my own account.		
		Initials	Initials
(e)	If I am a Kansas resident, I acknowledge that it is recommended by the Office of the Kansas Securities Commissioner that my aggregate investment in the Shares and similar investments should not exceed 10% of my "liquid net worth"		
	which is that portion of the net worth (assets minus liabilities) that is comprised of cash, cash equivalents and readily marketable securities.	Initials	Initials

I declare that the information supplied above is true and correct and may be relied upon by the HMS Income Fund, Inc. I acknowledge that the Broker-Dealer/Financial Advisor (Broker-Dealer/Financial Advisor of record) indicated in Section 6 of this Subscription Agreement and its designated clearing agent, if any, will have full access to my account information, including the number of shares I own, tax information (including the Form 1099) and redemption information. Investors may change the Broker-Dealer/Financial Advisor of record at any time by contacting HMS Income Fund, Inc. Investor Relations at the number indicated below.

TAXPAYER IDENTIFICATION/SOCIAL SECURITY NUMBER CONFIRMATION (required): The investor signing below, under penalties of TAXPAYER IDENTIFICATION/SOCIAL SECURITY NUMBER CONFIRMATION (required): The investor signing below, under penalties of perjury, certifies: (i) that the number shown on this subscription agreement is my correct taxpayer identification number (or I am waiting for a number to be issued to mej; (ii) that I am not subject to backup withholding because (a) I am exempt from backup withholding, or (b) I have not been notified by the Internal Revenue Service ("IRS") that I am subject to backup withholding as a result of a failure to report all interest or dividends, or (c) the IRS has notified me that I am no longer subject to backup withholding; (iii) I am a U.S. person (including a resident alien); and (iv) The FATCA code(s) entered on this form (if any) indicating that I am exempt from FATCA reporting is correct. NOTE: You must cross out (ii) above if you have been notified by the IRS that you are currently subject to backup withholding because you have failed to report all interest and dividends on your tax return.

The Internal Revenue Service does not require your consent to any provision of this document other than the certifications required to avoid backup withholding.

x		×	
Signature of Investor	Date	Signature of Co-Investor or Custodian	Date

### (MUST BE SIGNED BY CUSTODIAN OR TRUSTEE IF PLAN IS ADMINISTERED BY A THIRD PARTY)

#### MISCELLANEOUS

HMS Income Fund, Inc. requests that each investor that elects to have his or her distributions reinvested in its Distribution Reinvestment Plan notify it and the broker-dealer or registered investment advisor of record in writing at any time there is a material change in his or her financial condition, including failure to meet the minimum income and net worth standards as imposed by the state in which he or she resides.

NO SALE OF SHARES MAY BE COMPLETED UNTIL AT LEAST FIVE BUSINESS DAYS AFTER YOU RECEIVE THE FINAL PROSPECTUS.

You will receive a written confirmation of your purchase.

All items on the Subscription Agreement must be completed in order for your subscription to be processed. Subscribers are encouraged to read the Prospectus in its entirety for a complete explanation of an investment in the Shares of HMS Income Fund, Inc.

Return to: HMS Income Fund, Inc. ■ P.O. Box 219010 ■ Kansas City, MO 64121-9010 Overnight Delivery: HMS Income Fund, Inc. ■ 430 W. 7th St. ■ Kansas City, MO 64105

Hines Investor Relations: 888-220-6121

#### CERTAIN STATES HAVE IMPOSED SPECIAL FINANCIAL SUITABILITY STANDARDS FOR SUBSCRIBERS WHO PURCHASE SHARES

Several states have established suitability requirements that are more stringent than the general standards for all investors described below. Shares will be sold to investors in these states only if they meet the special suitability standards set forth below. In each case, these special suitability standards exclude from the calculation of net worth the value of the investor's home, home furnishings and automobiles.

#### **GENERAL STANDARDS FOR ALL INVESTORS**

Investors must have either (a) a net worth of at least \$250,000 or (b) an annual gross income of \$70,000 and a minimum net worth of \$70,000.

Alabama — In addition to the general suitability standards above, an Alabama investor must have a liquid net worth of at least 10 times such Alabama resident's investment in HMS income Fund, Inc. and its affiliates.

Arizona - The term of this offering shall be effective for a period of one year with the ability to renew for additional periods of one year

California, Michigan and New Mexico — In addition to the suitability standards above, an investor will limit his or her investment in HMS Income Fund, Inc. common stock to a maximum of 10% of his or her net worth.

Idaho — Investors who reside in the state of Idaho must have either (i) a liquid net worth of \$85,000 and annual gross income of \$85,000 or (ii) a liquid net worth of \$300,000. Additionally, an Idaho investor's total investment shall not exceed 10% of his or her liquid net worth. The calculation of liquid net worth shall include only cash plus cash equivalents. Cash equivalents include assets which may be convertible to cash within one year.

lowa — Investors who reside in the state of lowa must have either (i) a liquid net worth of \$100,000 and annual gross income of \$100,000 or (ii) a liquid net worth of \$350,000. Additionally, an lowa investor's total investment in HMS income Fund, inc. shall not exceed 10% of his or her liquid net worth. For this purpose, liquid net worth is determined exclusive of home, home furnishings and automobiles.

Kansas — The Office of the Kansas Securities Commissioner recommends that you should limit your aggregate investment in HMS Income Fund, Inc. shares and other similar investments to not more than 10% of your include net worth. Liquid net worth is that portion of your total net worth (assets minus liabilities) that is comprised of cash, cash equivalents and readily marketable securities.

Kentucky — Investors who reside in the state of Kentucky must have either (i) a liquid net worth of \$35,000 and annual gross income of \$35,000 or (ii) a liquid net worth of \$300,000. Additionally, a Kentucky investor's total investment in HMS income Fund, inc. shall not exceed 10% of his or her liquid net worth.

Maine — The Maine Office of Securities recommends that an investor's aggregate investment in this offering and other similar offerings not exceed 10% of the investor's legual net worth. For this purpose, "liquid net worth" is defined as that portion of net worth that consists of cash, cash equivalents and readily marketable securities.

Massachusetts — Investors who reside in the state of Massachusetts must have either (i) a minimum of \$100,000 annual gross income and a liquid net worth of \$100,000; or (ii) a liquid net worth of \$250,000 irrespective of gross annual income. Additionally, a Massachusetts investor's total investment in HMS Income Fund, Inc. and other similar investments shall not exceed 10% of his or her liquid net worth. For this purpose, liquid net worth is determined exclusive of home, home furnishings and automobiles.

Nebraska — Nebraska investors must meet the following suitability standards: (i) either (a) an annual gross income of at least \$100,000 and a net worth of at least \$500,000, or (b) a net worth of at least \$500,000 and (ii) investor will not invest more than 10% of his or her net worth in this offering. For such investors, net worth should not include the value of one's home, home furnishings, or automobiles.

New Jersey — Investors who reside in the state of New Jersey must have either (i) a minimum annual gross income of \$100,000 and a minimum liquid net worth of \$100,000 or (ii) a minimum liquid net worth of \$300,000. Additionally, a New Jersey investor's total investment in this offering and other similar offerings shall not exceed 10% of such investor's liquid net worth. For this purpose, liquid net worth is determined exclusive of home, home furnishings and automobiles.

North Carolina — Investors who reside in the state of North Carolina must have either (i) a minimum liquid net worth of \$95,000 and minimum annual gross income of \$85,000 or (ii) a minimum liquid net worth of \$300,000.

North Dakota — HMS Income Fund, Inc. shares will only be sold to residents of North Dakota representing that their investment will not exceed 10% of his or her net worth and that they meet one of the established suitability standards.

Ohio — It shall be unsuitable for an Ohio investor's aggregate investment in shares of the issuer, affiliates of the issuer, and in other non-traded business development companies to exceed 10% of his or her liquid net worth. Liquid net worth is that portion of an investor's net worth (total assets exclusive of home, home furnishings and automobiles minus total liabilities) that is comprised of cash, cash equivalents and readily marketable securities.

Oklahoma — Purchases by Oklahoma investors should not exceed 10% of their net worth (not including home, home furnishings and automobiles)

Oregon — In addition to the suitability standards above, the state of Oregon requires that each Oregon investor will limit his or her investment in HMS income Fund, Inc. common stock to a maximum of 10% of his or her net worth (not including home, home furnishings or automobiles).

Tennessee — We must sell a minimum of \$15,000,000 worth of shares before accepting subscriptions from residents of Tennessee. In addition, investors who reside in the state of Tennessee must have either (i) a minimum annual gross income of \$100,000 and a minimum net worth of \$100,000 or (ii) a minimum net worth of \$500,000 exclusive of home, home furnishings and automobile. Additionally, Tennessee residents' investment must not exceed 10% of their liquid net

Texas — Investors who reside in the state of Texas must have either (i) a minimum of \$100,000 annual gross income and a liquid net worth of \$100,000 or (ii) a liquid net worth of \$250,000 irrespective of gross annual income. Additionally, a Texas investor's total investment in HMS income Fund, Inc. shall not exceed 10% of his or her liquid net worth. For this purpose, liquid net worth is determined exclusive of home, home furnishings and automobiles.

Vermont — Investors who reside in the state of Vermont must have either (i) a minimum of \$100,000 annual gross income and a liquid net worth of \$100,000 or (ii) a liquid net worth of \$250,000 irrespective of gross annual income. Additionally, a Vermont investor's total investment in HMS income Fund, Inc. shall not exceed 10% of his or her liquid net worth. For this purpose, liquid net worth is determined exclusive of home, home furnishings and automobiles.

WE INTEND TO ASSERT THE FOREGOING REPRESENTATIONS AS A DEFENSE IN ANY SUBSEQUENT LITIGATION WHERE SUCH ASSERTION WOULD BE RELEVANT. WE HAVE THE RIGHT TO ACCEPT OR REJECT THIS SUBSCRIPTION IN WHOLE OR IN PART, SO LONG AS SUCH PARTIAL ACCEPTANCE OR REJECTION DOES NOT RESULT IN AN INVESTMENT OF LESS THAN THE MINIMUM AMOUNT SPECIFIED IN THE PROSPECTUS. AS USED ABOVE, THE SINGULAR INCLUDES THE PLURAL IN ALL RESPECTS IF SHARES ARE BEING ACQUIRED BY MORE THAN ONE PERSON. THIS SUBSCRIPTION AGREEMENT AND ALL RIGHTS HEREUNDER SHALL BE GOVERNED BY, AND INTERPRETED IN ACCORDANCE WITH, THE LAWS OF THE STATE OF NEW YORK WITHOUT GIVING EFFECT TO THE PRINCIPLES OF CONFLICT OF LAWS.

By executing this Subscription Agreement, the subscriber is not waiving any rights under federal or state law.

### NOT FOR USE IN AL, AR, KY, MD, MA, NC, NE, NJ, OR, SC, TN





Hines Global REIT II	HMS Income Fur		CRIPTION AGREEMENT
YOUR INITIAL INVESTMENT This are benefit in in the amount (a) and		, Inc. ("Hines Global REIT II") and/or HMS	Income Fund Inc
("HMS Income Fund" and, collectively w	rith Hines Global REIT II, the "Hines Funder received the current final prosp	nds") as indicated below. Investors shoul ectuses, as amended and supplemented	d not sign this Multi-Offering
For Hines Global REIT II investors, make Hines Global REIT II, Inc.		or HMS Income Fund investors, make all IMS Income Fund, Inc.	checks* payable to:
Hines Global REIT II Investment Amount (The minimum investment is \$2,500)	Subsequent Purchase	HMS Income Fund Investment Amount The minimum investment is \$2,500)	☐ Initial Purchase ☐ Subsequent Purchase
\$		b oney orders, third party checks, or travelers ch	
A. Rights of Accumulation (Not ava	ilable across funds) ers or account numbers listed below for	rights of accumulation privileges, so that thi	•
Tax ID/SSN(s) or Account Number(s)			
B. Net Commission Purchases Ple if you qualify. (Designate purchase type		a Net Commission Purchase. See Prospectu	is for details to determine
FEE BASED	BROKER REGISTER	ED INVESTMENT ADVISOR	
2 OWNERSHIP TYPE Select only or apply to both funds. If you wish to select dig		h Hines Global REIT II and HMS Income Fun parate subscription agreements will be require	
Non-Custodial A	ccount Type	Third Party Custodial A	ccount Type
Brokerage Account Number		Custodian Account Number	
Louisiana residents investing to Puerto Rico residents investing	Rights of Survivorship ional designation. Not available for in either Hines Fund. Not available ting in HMS Income Fund. See	☐ IRA ☐ Roth IRA ☐ SEP IRA	
Section 3D.  Tenants in Common		Simple IRA	
Community Property		Other	
Uniform Gift/Transfer to Minors	State of	Custodian Information (To be comple	ted by Custodian)
Pension Plan Include Certification	n of Investment Powers Form	Custodian Name	
Trust Include Certification of Inves	stment Powers Form	Custodian Tax ID #	
Corporation / Partnership / Ot Corporate Resolution or Partnership		Custodian Phone #	
3 INVESTOR INFORMATION A. Investor Name (Investor/Trustee/Ex. (Residential street address MUST be provide		erent than residential street address.)	
First Name	(MI) Last Name	Gender	
Social Security Number	Date of Birth (MM/DD/YYY	Y) Daytime F	Phone Number
Residential Street Address	City	State	Zip Code
	of Citizenship and Select One below of the Alien (Attach a completed Form W8-Bi		
			Citizenship



HS-HSSUB 5/15

#### 3 INVESTOR INFORMATION (continued) $\textbf{B. Co-Investor Name} \ (\textit{Co-Investor/Co-Trustee/Co-Authorized Signatory Information, if applicable})$ Last Name Gender Date of Birth (MM/DD/YYYY) Daytime Phone Number Social Security Number Residential Street Address Zip Code If Non-U.S. Citizen, Specify Country of Citizenship and Select One below (required) Non-Resident Alien (Attach a completed Form W8-BEN) Country of Citizenship C. Entity Name - Retirement Plan/Trust/Corporation/Partnership/Other (Trustee(s) and/or authorized signatory(s) information MUST be provided in Sections 3A and 3B) Exemptions (See Form W-9 instructions at www.irs.gov) Exempt payee code (if any) Entity Type (Select one. Required) Retirement Plan Trust S-Corp C-Corp LLC Partnership Exemption from FATCA reporting code (if any) D. Transfer on Death Beneficiary Information (Individual or Joint Account with Rights of Survivorship only) Not available for Louisiana residents in either Hines Fund. Not available to Puerto Rico residents investing in HMS Income Fund. Beneficiary Date of Birth required. Whole percentages only; must equal 100%. If an investment is made in Hines Global REIT II and HMS Income Fund, the Transfer on Death Beneficiary designation will be applied to (MI) Last Name SSN: Date of Birth (MM/DD/YYYY) Secondary\_ First Name Last Name SSN: Date of Birth (MM/DD/YYYY) ☐ Primary Secondary First Name (MI) Last Name SSN: Date of Birth (MM/DD/YYYY) Primary Secondary\_ Date of Birth (MM/DD/YYYY) First Name (MI) SSN: Primary Last Name Secondary\_ 4 MAILING ADDRESS (If different than residential street address provided in Section 3A) 5 BROKER-DEALER/FINANCIAL ADVISOR INFORMATION (Required Information. All fields must be completed) The financial advisor must sign below to complete the order. The financial advisor hereby warrants that he/she is duly licensed and may lawfully offer and sell securities, including shares offered by this Multi-Offering Subscription Agreement, in the state designated as the investor's legal residence.

Broker-Dealer	Financial Advisor Name
Advisor Mailing Address	
City	State Zip Code
Financial Advisor Number Branch Number	Telephone Number
E-mail Address	Fax Number

5 BROKER-DEALER/FINANCIAL		MATION	
Please note that unless previously agreed to in w through a broker-dealer, including when an RIA	writing by Hines Global REIT	Il and/or HMS Income Fund, as applicable, a	Il sales of securities by the Hines Funds must be ma
investment in shares of one or both of the Hines to believe that the information and representation prospective purchase of such shares with such in the Hines Funds; (iv) have delivered or made a grounds to believe that the investor is purchasin	Funds being made by the instruction of the investor in investor; (iii) have advised stavailable to the investor by its gruch shares for his or her investor meets the suitability	nvestor pursuant to this Multi-Offering Subscr dentified herein are true, correct and complete toch investor of all perlinent facts with regard t awful means the Prospectuses of Hines Globs own account; and (vi) have reasonable groun standards applicable to such investor set for	made through a broker-dealer, that with respect to ti ption Agreement, they (i) have reasonable grounds in all respects (ii) have discussed such investor's the lack of liquidity and marketability of such share IRETI II and IMS Income Fund; (v) have reasonable dis to believe that the purchase of such shares is a hin the applicable Prospectus and that such invest occur with respect thereto.
The undersigned financial advisor further represe policies and procedures under his or her firm's e			or she has complied with and has followed all applications.
V		×	
X Financial Advisor Signature (Required)	Date	Branch Manager Signature (If required by Broker-Dealer)	Date
A. HINES GLOBAL REIT II, INC.  Distribution Reinvestment Plan Cash/Check Mailed to the addr			
Cash/Direct Deposit (Non-Custoa	rty/Custodian (Complet	e Third Party/Custodian information in Se IIRED—ATTACH A PRE-PRINTI	ED VOIDED CHECK
	rty/Custodian (Complet	e Third Party/Custodian information in Se	
Cash/Direct Deposit (Non-Custoal Financial Institution Name  I authorize Hines Global REIT II or its agent	rty/Custodian (Complet tial Investors only) REQU tt to deposit my distribution event that Hines Global R	e Third Party/Custodian information in Se IIRED—ATTACH A PRE-PRINTI ABA Routing Number I into my checking or savings account. Thi	ED VOIDED CHECK
Cash/Direct Deposit (Non-Custod Financial Institution Name  I authorize Hines Global REIT II or its agent Global REIT II in writing to cancel it. In the	rty/Custodian (Complet tial Investors only) REQU tt to deposit my distribution event that Hines Global R	e Third Party/Custodian information in Se IIRED—ATTACH A PRE-PRINTI ABA Routing Number I into my checking or savings account. Thi	ED VOIDED CHECK  Bank Account Number  authority will remain in force until I notify Him
Cash/Direct Deposit (Non-Custon Financial Institution Name  I authorize Hines Global REIT II or its agent Global REIT II in writing to cancel it. In the an amount not to exceed the amount of the er  B. HMS INCOME FUND, INC.  Distribution Reinvestment Plan Cash/Check Mailed to the addr Cash/Check Mailed to Third Pa	rty/Custodian (Complet lial Investors only) REQU t to deposit my distribution event that Hines Global R rroneous deposit. (See HMS Income Fund F ess set forth above (N rty/Custodian (Complet	e Third Party/Custodian information in Se IIRED—ATTACH A PRE-PRINTI ABA Routing Number  into my checking or savings account. Thi  EIT II deposits funds erroneously into my  crospectus for details)	ED VOIDED CHECK  Bank Account Number  authority will remain in force until I notify Hine account, they are authorized to debit my account

I authorize HMS Income Fund, or its agent to deposit my distribution into my checking or savings account. This authority will remain in force until I notify HMS Income Fund, in writing to cancel it. In the event that HMS Income Fund deposits funds erroneously into my account, they are authorized to debit my account for an amount not to exceed the amount of the erroneous deposit.

C. Information to Mail Cash/Check to Third Party/Custodian Hines Global REIT II HMS Income Fund

Financial Institution Name Mailing Address City State

Your Bank's ABA Routing Number Your Bank Account Number

#### SUBSCRIBER SIGNATURES

Hinse Global REIT II and HMS Income Fund, as applicable, are required by law to obtain, verify and record certain personal information from you or persons on your behalf in order to establish your stockholder record with their transfer agent. Required information includes name, date of birth, permanent residential address and social security/taxpayer identification number. The Hines Funds may also ask to see other identifying documents. If you do not provide the information, Hines Global REIT II and/or HMS Income Fund may not be able to accept your subscription. By signing this Multi-Offering Subscription Agreement, you agree to provide this information and confirm that this information is true and correct. If the Hines Funds are unable to verify your identity, or that of another person(§) authorized to act on your behalf, or if the Hines Funds believe they eight into take action as they deem appropriate which may include closing your account. Please separately initial each of the representations below. Except in the case of fiduciary accounts, you may not grant any person a power of attorney to make the representations on your behalf. In order to include Hines Global REIT II and/or HMS Income Fund, as applicable, to accept this subscription, I hereby represent and warrant as follows:

#### PLEASE NOTE: ALL ITEMS MUST BE READ AND APPLICABLE ITEMS INITIALED

A.	FOR INVESTORS IN ALL FUNDS (Must be completed by both Hines Global REIT II and HMS Income Fund Investors)		
(a)	A copy of the Prospectus of Hines Global PEIT II and a copy of the Prospectus of HMS Income Fund were delivered to me at least five business days before the date of this agreement. (required)		
	The actions the business days before the date of this agreement. (required)		Initials
(b)	I acknowledge that there is no public market for the Shares and, thus, my investment in Shares is not liquid. (required)		
		Initials	Initials
(C)	I am purchasing the Shares for my own account. (required)		
B.	FOR INVESTORS IN HINES GLOBAL REIT II	Initials	Initials
(a)	I/We have (i) a minimum net worth (not including home, home furnishings and personal automobiles) of at least \$250,000, or (ii) a minimum net worth (as previously described) of at least \$70,000 and a minimum annual gross income of at least \$70,000. (required)	Initials	Initials
(b)	In addition to the general suitability requirements described above in 7(B)(a), I/we meet the higher suitability requirements, if any, imposed by my state of primary residence as set forth in the Prospectus under "SUITABILITY STANDARDS." (required)	Initials	Initials
(c)	If I am a Kansas resident, I understand that it is recommended by the Office of the Kansas Securities Commissioner that		
	Kansas investors limit their total investment in this offering and in the securities of similar programs to not more than 10% of such investor's liquid net worth. For this purpose, "liquid net worth" is that portion of net worth (total assets minus total liabilities) which consists of cash, cash equivalents and readily marketable securities as determined in conformity with Generally Accepted Accounting Principles.		Initials
(d)	If I am an Ohio resident, I understand that it shall be unsuitable of my aggregate investment in shares of Hines Global REIT		
	II, affiliates of Hines Global REIT II, and in other non-traded real estate investment programs to exceed ten percent (10%) of my liquid net worth. "Liquid net worth" shall be defined as that portion of net worth (total assets exclusive of home, home furnishings, and automobiles minus total liabilities) that is comprised of cash, cash equivalents, and readily marketable securities.		Initials
C	FOR INVESTORS IN HMS INCOME FUND		
(a)	I/We have (i) a minimum net worth (not including home, home furnishings and personal automobiles) of at least \$250,000, or (ii) a minimum net worth (as previously described) of at least \$70,000 and a minimum annual gross income of at least		
	of the infinition has within the previously described of at least \$70,000 or and a hilliminion a mudiciples income of at least \$70,000, or that I meet the higher suitability requirements imposed by my state of primary residence as set forth in the Prospectus under "SUITABILITY STANDARDS." (required)	Initials	Initials
	If I am a Kansas resident, I acknowledge that it is recommended by the Office of the Kansas Securities Commissioner		
	that my aggregate investment in HMS Income Fund, Inc. Shares and similar investments should not exceed 10% of my "liquid net worth" which is that portion of the net worth (assets minus liabilities) that is comprised of cash, cash equivalents and readily marketable securities.	Initials	Initials

I declare that the information supplied above is true and correct and may be relied upon by the Hines Funds. I acknowledge that the broker-dealer/financial advisor ("Broker-Dealer/Financial Advisor of record") indicated in Section 5 of this Multi-Offering Subscription Agreement and its designated clearing agent, if any, will have full access to my account information, including the number of shares I own, tax information (including the Form 1099) and redemption information. Investors may change the Broker-Dealer/Financial Advisor of record at any time by contacting Hines Investor Relations at the number indicated below.

TAXPAYER IDENTIFICATION/SOCIAL SECURITY NUMBER CONFIRMATION (required): The investor signing below, under penalties of perjury, certifies: (i) that the number shown on this Multi-Offering Subscription Agreement is my correct taxpayer identification number (or I am waiting for a number to be issued to me); (ii) that I am not subject to backup withholding because (a) I am exempt from backup withholding, or (b) I have not been notified by the Internal Revenue Service ("IRS") that I am subject to backup withholding as a result of a failure to report all interest or dividends, or (c) the IRS has notified me that I am no longer subject to backup withholding; (iii) I am a U.S. person (including a resident alien); and (iv) the FATCA code(s) entered on this form (if any) indicating that I am exempt from FATCA reporting is correct.

NOTE: You must cross out (ii) above if you have been notified by the IRS that you are currently subject to backup withholding because you have failed to report all interest and dividends on your tax return.

The IRS does not require your consent to any provision of this document other than the certifications required to avoid backup withholding.

Signature of Investor

Date
Signature of Co-Investor or Custodian
(if applicable)

Date

(MUST BE SIGNED BY CUSTODIAN OR TRUSTEE IF PLAN IS ADMINISTERED BY A THIRD PARTY)

HS-HSSUB 5/15

#### **8** MISCELLANEOUS

Each of Hines Global REIT II and HMS Income Fund requests that each investor that elects to have his or her distributions reinvested in its Distribution Reinvestment Plan notify it and the Broker-Dealer Financial Advisor of record in writing at any time there is a material change in his or her financial condition, including failure to meet the minimum income and net worth standards as imposed by the state in which he or she resides.

#### NO SALE OF SHARES MAY BE COMPLETED UNTIL AT LEAST FIVE BUSINESS DAYS AFTER YOU RECEIVE THE FINAL PROSPECTUSES OF BOTH HINES GLOBAL REIT II AND HMS INCOME FUND. You will receive a written confirmation of your purcha

All items on the Subscription Agreement must be completed in order for your subscription to be processed. Subscribers are encouraged to read the Prospectuses in their entirety for a complete explanation of an investment in the shares of Hines Global REIT II and HMS Income Fund.

#### Before You Mail

Have You Completed all required information?

The Social Security Number, Date of Birth and Residential Street Address must be provided for ALL signers. A Dividend Option <u>must</u> be selected.

Are you using a Third Party Custodian?
Paperwork must be submitted through the Custodian. Contact your Custodian for mailing instructions and any additional paperwork that might be

5

Are you opening a Trust or Entity type account?
Enclose additional required documentation as indicated in Section 2.

### Are you requesting ACH Direct Deposit? A pre-printed voided check is required.

#### For assistance completing this form, contact Hines Investor Relations at 888.220.6121

Mail to: Hines Investor Relations ■ P.O. Box 219010 ■ Kansas City, MO 64121-9010

Overnight Mail: Hines Investor Relations ■ 430 W. 7th St. ■ Kansas City, MO 64105

### CERTAIN STATES HAVE IMPOSED SPECIAL FINANCIAL SUITABILITY STANDARDS FOR SUBSCRIBERS WHO PURCHASE SHARES OF HINES GLOBAL REIT II OR HMS INCOME FUND.

Several states have established suitability requirements that are more stringent than the general standards for all investors described below. Shares will be sold to investors in these states only if they meet the special suitability standards set forth below. In each case, these special suitability standards exclude from the calculation of net worth the value of the investor's home, home furnishings and automobiles.

#### **GENERAL STANDARDS FOR ALL INVESTORS**

Investors must have either (a) a net worth of at least \$250,000 or (b) an annual gross income of \$70,000 and a minimum net worth of \$70,000.

#### STATE-SPECIFIC STANDARDS FOR INVESTORS IN HINES GLOBAL REIT II

Kentucky, Missouri and Oregon — In addition to the general suitability standards, an investor must have a liquid net worth of at least 10 times such investor's investment in Hines Global PETT It's shares

California, Michigan, North Dakota and Pennsylvania — In addition to the general suitability standards, an investor must have a net worth of at least 10 times such investor's investment in Hines Global REIT II's shares.

Alabama — In addition to the general suitability standards, an Alabama investor must have a liquid net worth of at least 10 times such Alabama resident's investment in Hines Global REIT II and its affiliated programs.

lowa — An lowa investor must have either (i) a minimum net worth of \$100,000 (excluding the value of an investor's home, furnishings and automobiles) and an annual income of \$85,000, or (ii) a minimum net worth of \$350,000 (excluding the value of an investor's home, furnishings and automobiles). In addition, an lowa investor's total investment in Hines Global REIT II, its affiliates and any other public, non-listed REIT may not exceed 10% of such investor's liquid net worth. For this purpose, "liquid net worth" is defined as that portion of an investor's net worth (total assets exclusive of home, furnishings and automobiles) that is comprised of cash, cash equivalents and readily marketable securities.

Kansas — In addition to the general suitability standards, it is recommended that each investor limit such investor's total investment in Hines Global REIT II and in the securities of similar programs to not more than 10% of such investor's liquid net worth. For this purpose, "liquid net worth" is that portion of net worth (total assets minus total liabilities) which consists of cash, cash equivalents and readily marketable securities, as determined in conformity with Generally Accepted Accounting Principles.

Massachusetts — In addition to the general suitability standards, an investor's investment in Hines Global REIT II and in other illiquid direct participation programs may not exceed 10% of such investor's liquid net worth.

Maine — In addition to the general suitability standards, the Maine Office of Securities recommends that an investor's aggregate investment in the Hines Global REITII offering and other direct participation investments not exceed 10% of the investor's liquid net worth. For this purpose, "liquid net worth" is defined as that portion of net worth that consists of cash, cash equivalents and readily marketable securities.

Nebraska — In addition to the general suitability standards, a Nebraska investor must limit his or her investment in Hines Global REIT II and in securities of other similar programs to 10% of such investor's net worth.

New Jersey — A New Jersey Investor must have either (a) a minimum liquid net worth of at least \$100,000 and a minimum annual gross income of not less than \$86,000, or (b) a minimum liquid net worth of \$560,000. For these purposes, "liquid net worth" is defined as that portion of net worth (total assets exclusive of home, home furnishings, and automobiles, minus total liabilities) that consists of cash, cash equivalents and readily marketable securities. In addition, an investor's investment in Hines Global FEIT II, its affiliates, and other non-publicly traded direct investment programs (including real estate investment trusts, business development companies, oil and gas programs, equipment leasing programs and commodity pools, but excluding unregistered, federally and state exempt private offerings) may not exceed ten percent (10%) of his or her liquid net worth.

New Mexico — In addition to the general suitability standards, an investor's investment in Hines Global REIT II, its affiliates and in any other public, non-listed real estate programs may not exceed ten percent (10%) of his, her or its liquid net worth. "Liquid net worth" is defined as that portion of net worth (total assets exclusive of home, furnishings, and automobiles minus total liabilities) that is comprised of cash, cash equivalents, and readily marketable securities.

Ohio — In addition, it shall be unsuitable for an Ohio investor's aggregate investment in Hines Global REIT II's shares, in shares of its affiliates, and in shares of other non-traded real estate investment programs to exceed ten percent (10%) of his, her, or its liquid net worth. "Liquid net worth" shall be defined as that portion of net worth (total assets exclusive of home, home furnishings, and automobiles minus total liabilities) that is comprised of cash, cash equivalents, and readily marketable securities.

Tennessee — In addition to the general suitability standards, an investor's investment in Hines Global REIT II and other public real estate programs sponsored by its affiliates may not exceed 10% of such investor's net worth (exclusive of home, home furnishings and automobiles).

#### STATE-SPECIFIC STANDARDS FOR INVESTORS IN HMS INCOME FUND

Alabama — In addition to the general suitability standards above, an Alabama investor must have a liquid net worth of at least 10 times such Alabama resident's investment in HMS Income Fund, Inc. and its affiliates.

Arizona - The term of this offering shall be effective for a period of one year with the ability to renew for additional periods of one year.

California, Michigan and New Mexico — In addition to the suitability standards above, an investor will limit his or her investment in HMS Income Fund, Inc. common stock to a maximum of 10% of his or her net worth.

Idaho — Investors who reside in the state of Idaho must have either (i) a liquid net worth of \$86,000 and annual gross income of \$86,000 or (ii) a liquid net worth of \$300,000. Additionally, an Idaho investor's total investment shall not exceed 10% of his or her liquid net worth. The calculation of liquid net worth shall include only cash plus cash equivalents. Cash equivalents include assets which may be convertible to cash within one year.

lowa — Investors who reside in the state of lowa must have either (i) a liquid net worth of \$100,000 and annual gross income of \$100,000 or (ii) a liquid net worth of \$350,000. Additionally, an lowa investor's total investment in HMS Income Fund, Inc., shall not exceed 10% of his or her liquid net worth. For this purpose, liquid net worth is determined exclusive of home, home furnishings and automobiles.

Kansas — The Office of the Kansas Securities Commissioner recommends that you should limit your aggregate investment in HMS Income Fund, Inc. shares and other similar investments to not more than 10% of your liquid net worth. Liquid net worth is that portion of your total net worth (assets minus liabilities) that is comprised of cash, cash equivalents and readily marketable securities.

Kentucky — Investors who reside in the state of Kentucky must have either (i) a liquid net worth of \$85,000 and annual gross income of \$85,000 or (ii) a liquid net worth of \$300,000. Additionally, a Kentucky investor's total investment in HMS Income Fund, Inc. shall not exceed 10% of his or her liquid net worth.

Maine — The Maine Office of Securities recommends that an investor's aggregate investment in this offering and other similar offerings not exceed 10% of the investor's liquid net worth. For this purpose, "liquid net worth" is defined as that portion of net worth that consists of cash, cash equivalents and readily marketable sequrities.

Massachusetts — Investors who reside in the state of Massachusetts must have either (i) a minimum of \$100,000 annual gross income and a liquid net worth of \$100,000; or (ii) a liquid net worth of \$250,000 irrespective of gross annual income. Additionally, a Massachusetts investor's total investment in HMS Income Fund, Inc. and other similar investments shall not exceed 10% of his or her liquid net worth. For this purpose, liquid net worth is determined exclusive of home, home furnishings and automobiles.

Nebraska — Nebraska investors must meet the following suitability standards: (i) either (a) an annual gross income of at least \$100,000 and a net worth of at least \$360,000, or (b) a net worth of at least \$600,000 and (ii) investor will not invest more than 10% of his or her net worth in this offering. For such investors, net worth should not include the value of one's home, home furnishings, or automobiles.

New Jersey — Investors who reside in the state of New Jersey must have either (i) a minimum annual gross income of \$100,000 and a minimum liquid net worth of \$100,000 or (ii) a minimum liquid net worth of \$300,000. Additionally, a New Jersey investor's total investment in this offering and other similar offerings shall not exceed 10% of such investor's liquid net worth. For this purpose, liquid net worth is determined exclusive of home, home furnishings and automobiles.

North Carolina — Investors who reside in the state of North Carolina must have either (i) a minimum liquid net worth of \$85,000 and minimum annual gross income of \$85,000 or (ii) a minimum liquid net worth of \$300,000.

North Dakota — HMS Income Fund, Inc. shares will only be sold to residents of North Dakota representing that their investment will not exceed 10% of his or her net worth and that they meet one of the established suitability standards.

Ohio — It shall be unsuitable for an Ohio investor's aggregate investment in shares of the issuer, affiliates of the issuer, and in other non-traded business development companies to exceed 10% of his or her liquid net worth. Liquid net worth is that portion of an investor's net worth (total assets exclusive of home, home furnishings and automobiles minus total liabilities) that is comprised of cash, cash equivalents and readily marketable securities.

Oklahoma - Purchases by Oklahoma investors should not exceed 10% of their net worth (not including home, home furnishings and automobiles)

Oregon — In addition to the suitability standards above, the state of Oregon requires that each Oregon investor will limit his or her investment in HMS Income Fund, Inc. common stock to a maximum of 10% of his or her net worth (not including home, home furnishings or automobiles).

**Tennessee** — We must sell a minimum of \$15,000,000 worth of shares before accepting subscriptions from residents of Tennessee. In addition, investors who reside in the state of Tennessee must have either (i) a minimum annual gross income of \$100,000 and a minimum net worth of \$100,000 or (ii) a minimum net worth of \$00,000 exclusive of home, home furnishings and automobile. Additionally, Tennessee residents' investment must not exceed 10% of their flouid net worth.

Texas — Investors who reside in the state of Texas must have either (i) a minimum of \$100,000 annual gross income and a liquid net worth of \$100,000 or (ii) a liquid net worth of \$250,000 irrespective of gross annual income. Additionally, a Texas investor's total investment in HMS Income Fund, Inc. shall not exceed 10% of his or her liquid net worth. For this purpose, liquid net worth is determined exclusive of home, home furnishings and automobiles.

Vermont — Investors who reside in the state of Vermont must have either (i) a minimum of \$100,000 annual gross income and a liquid net worth of \$100,000 or (ii) a liquid net worth of \$250,000 irrespective of gross annual income. Additionally, a Vermont investor's total investment in HMS Income Fund, Inc. shall not exceed 10% of his or her liquid net worth. For this purpose, liquid net worth is determined exclusive of home, home furnishings and automobiles.

EACH OF HMS INCOME FUND AND HINES GLOBAL REIT II INTENDS TO ASSERT THE FOREGOING REPRESENTATIONS AS A DEFENSE IN ANY SUBSECUENT LITIGATION WHERE SUCH ASSERTION WOULD BE RELEVANT. EACH OF HMS INCOME FUND AND HINES GLOBAL, REIT II HAS THE RIGHT TO ACCEPT OR REJECT THIS SUBSCRIPTION IN WHOLE OR IN PART, SO LONG AS SUCH PARTIAL ACCEPTANCE OR REJECTION DOES NOT RESULT IN AN INVESTMENT OF LESS THAN THE MINIMUM AMOUNT SPECIFIED IN THE APPLICABLE PROSPECTUS. AS USED ABOVE, THE SINGULAR INCLUDES THE PLURAL IN ALL RESPECTS IS SHARES ARE BEING ACQUIRED BY MORE THAN ONE PERSON. THIS MULTI-OFFERING SUBSCRIPTION AGREEMENT AND ALL RIGHTS HEREUNDER SHALL BE GOVERNED BY, AND INTERPRETED IN ACCORDANCE WITH, THE LAWS OF THE STATE OF NEW YORK WITHOUT GIVING EFFECT TO THE PRINCIPLES OF CONFLICT OF LAWS.

By executing this Multi-Offering Subscription Agreement, the subscriber is not waiving any rights under federal or state law.

### SECOND AMENDED AND RESTATED CUSTODY AGREEMENT (HMS INCOME FUND, INC. and HMS EQUITY HOLDING, LLC)

This agreement (this "Agreement") dated as of May 29, 2014 among HMS INCOME FUND, INC., a corporation organized and existing under the laws of the state of Maryland having a place of business located at c/o Hines Interests Limited Partnership, 2800 Post Oak Boulevard, Suite 4800, Houston Texas 77056 ("Fund"), HMS EQUITY HOLDING, LLC, a limited liability company organized and existing under the laws of the state of Delaware having a place of business located at c/o Hines Interests Limited Partnership, 2800 Post Oak Boulevard, Suite 4800, Houston Texas 77056 ("Holding" and Fund, collectively, "HMS") and any additional affiliates or future subsidiaries of the Fund as provided herein and AMEGY BANK NATIONAL ASSOCIATION, a national banking association having a place of business at 1801 Main Street, 8th Floor, Houston, Texas, 77002 ("Custodian").

#### WITNESSETH:

That for and in consideration of the mutual promises hereinafter set forth HMS and the Custodian hereby agree as follows:

#### ARTICLE 1 DEFINITIONS

Whenever used in this Agreement, the following words shall have the meanings set forth below:

- (i) **"1940 Act"** shall mean the Investment Company Act of 1940, as amended.
- (ii) "Authorized Person" shall be any person, duly authorized according to a Certificate to give any Instruction with respect to one or more Accounts, such persons to be designated in the Certificate annexed hereto as Schedule 1 hereto or such other super-ceding Certificate as may be received by Custodian from time to time. Such persons so designated shall continue to be Authorized Persons until such time as Custodian receives a superseding Certificate from the Fund or Holding, or an affiliate or future subsidiary of the Fund that any such person is no longer an Authorized Person.
- (iii) "Book-Entry System" shall mean the Federal Reserve/Treasury book-entry system for receiving and delivering securities, its successors and nominees.
- (iv) "Business Day" shall mean any day on which Custodian and relevant Depositories are open for business.
- (v) "Certificate" shall mean any written notice, signed by an officer of the Fund or Holding, as applicable, or an affiliate or future subsidiary of the Fund so authorized, which certifies to Custodian the names and signatures of those persons designated Authorized Persons, the names of the Fund's Board of Directors, the names of the managers of Holding, or an affiliate or future subsidiary's Board of Directors or other governing authority, together with any changes which may occur from time to time.
- (vi) "Control Agreement" shall mean a control agreement by and among Fund, Holding, Custodian and a lender as identified in such control agreement, including without limitation, that certain Second Amended and Restated Control Agreement by and among Fund, Holding,

Custodian and Capital One, National Association dated as May 29, 2014, as it may be amended, modified, supplemented or restated from time to time.

- (vii) "Depository" shall include (a) the Book-Entry System, (b) the Depository Trust Company, (c) any other clearing agency or securities depository registered with the Securities and Exchange Commission identified to the Fund and Holding from time to time, and (d) the respective successors and nominees of the foregoing.
- (viii) "Eligible Investment" means any investment that at the time of its acquisition is one or more of the following:
  - (a) United States government and agency obligations;
- (b) commercial paper having a rating assigned to such commercial paper by Standard & Poor's Rating Services or Moody's Investor Service, Inc. (or, if neither such organization shall rate such commercial paper at such time, by any nationally recognized rating organization in the United States of America) equal to one of the two highest ratings assigned by such organization, it being understood that as of the date hereof such ratings by Standard & Poor's Rating Services are "A1+" and "A1" and such ratings by Moody's Investor Service, Inc. are "P1" and "P2";
- (c) interest bearing deposits in United States dollars in United States or Canadian banks with an unrestricted surplus of at least U.S. \$250,000,000, maturing within one year; and
- (d) money market funds (including funds of the bank serving as Custodian or its affiliates) or United States government securities funds designed to maintain a fixed share price and high liquidity.
- "Instructions" shall mean the communications that contain all information reasonably requested by Custodian to enable Custodian to carry out Instructions which are actually received by Custodian by S.W.I.F.T., tested telex, letter, facsimile transmission, or other method or system specified by Custodian as available for use in connection with the services hereunder (if in writing, signed by an Authorized Person). Custodian shall act on Instructions only if Custodian reasonably believes in good faith that such Instructions have been given by an Authorized Person.
- (x) "Securities" shall include, without limitation, any common stock and other equity securities, bonds, rights, warrants, debentures and other debt securities, notes, mortgages or other obligations, and any instruments representing rights to receive, purchase, or subscribe for the same, or representing any rights or interests therein (whether represented by a certificate or held in a Depository).

# ARTICLE II APPOINTMENT OF CUSTODIAN; ACCOUNTS; REPRESENTATIONS, WARRANTIES AND COVENANTS

1.

(a) Each of the Fund and Holding hereby appoints Custodian to keep and maintain all Securities and cash at any time delivered to Custodian during the term of this Agreement. Each of the Fund and Holding hereby authorizes Custodian to hold securities in registered form in its name or the name of its nominees or other form satisfactory to the Fund or Holding, as applicable. Custodian hereby accepts such appointment. Custodian agrees to establish and

maintain the following accounts (each an "Account" and collectively, "Accounts"), subject only to draft or order by Custodian acting pursuant to the terms of this Agreement:

- (i) a securities account in the name of the Fund for Securities, which may be received by or on behalf of Custodian for the account of the Fund (the "Fund Securities Account");
- (ii) an account in the name of the Fund ("Fund Cash Account") for any and all cash received by or on behalf of Custodian for the account of the Fund; 1
- (iii) a securities sub-account under the Fund Securities Account, which may be received by or on behalf of Custodian for the account of Holding; and
- (iv) an account in the name of Holding (the "Holding Cash Account" and, together with the Fund Cash Account, the "Cash Accounts") for any and all cash received by or on behalf of Custodian for the account of Holding.
- (v) amounts held in the Cash Accounts from time to time may be invested in Eligible Investments pursuant to specific written proper Instructions (which may be standing Instructions) received by the Custodian from an Authorized Person acting on behalf of the Fund or Holding, as applicable. Any earnings from such investment of amounts held in the Cash Accounts from time to time shall be redeposited in the Cash Accounts (and may be reinvested at the written direction of the Fund or Holding, as applicable).

Custodian shall maintain books and records regarding the Accounts in accordance with industry standards relating to custody accounts of the nature described herein and as set forth in Section 9 of Article XIII hereof.

- (b) Custodian may from time to time establish on its books and records such sub- accounts within each Account as the Fund and the Custodian may agree (each a "Special Account"), and Custodian shall reflect therein such assets as the Fund may specify in Instructions.
- (c) Custodian may from time to time establish, pursuant to a written agreement with and for the benefit of a broker, dealer, future commission merchant or other third party identified in Instructions, such accounts of such terms and conditions as the Fund or Holding and Custodian shall agree, and Custodian shall transfer to such account such Securities and money as the Fund or Holding may specify in Instructions.
- 2. Each of the Fund and Holding hereby represents and warrants that:
- (a) It is duly organized and existing under the laws of the jurisdiction of its organization, with full power to carry on its business as now conducted, to enter into this Agreement, and to perform its obligations hereunder;
- (b) This Agreement has been duly authorized, executed and delivered by it, approved by a resolution of its board or its managers, as applicable, constitutes a valid and legally binding obligation of it, enforceable in accordance with its terms, and there is no statute, regulation, rule,

<sup>&</sup>lt;sup>1</sup> For this item and item (iv), please confirm with John Goode that these accounts are permitted pursuant to Rule 17f-3

order or judgment binding on it, and no provision of its charter or by-laws or other contract binding on it which would prohibit its execution or performance of this Agreement;

- (c) It is fully informed of the protections and risks associated with various methods of transmitting Instructions and delivering Certificates to Custodian, shall, and shall cause each Authorized Person to, safeguard and treat with extreme care any user authorization codes, passwords and/or authorization keys, understands that there may be more secure methods of transmitting or delivering the same than the methods selected by it, agrees that the security procedures (if any) to be followed in connection therewith provide a commercially reasonable degree of protection in light of its particular needs and circumstances;
- 3. Custodian represents and warrants that (a) assuming execution and delivery of this Agreement by each of the Fund and Holding, this Agreement is Custodian's legal, valid and binding obligation, enforceable in accordance with its terms; (b) it has full power and authority to enter into and has taken all necessary corporate action to authorize the execution of this Agreement; (c) in the event that it becomes necessary to engage a foreign sub-custodian, any engagement of such will be in accordance with Rule 17f-5 of the 1940 Act; and (d) it is qualified to act as a custodian pursuant to Sections 17(f) and 26(a)(1) of the 1940 Act.
- 4. The Fund, from time to time, may request Custodian to establish additional accounts for affiliates or subsidiaries of the Fund. Any such additional Accounts shall be governed by the terms of this Agreement and any such affiliates or subsidiaries shall furnish such Certificates and other information as Custodian may require to enable Custodian to apply with any applicable laws and regulations applicable to Custodian. Any requirements contained in this Agreement applicable to the Fund shall also apply to any Accounts maintained by Custodian for any affiliate or future subsidiary of the Fund. Custodian may require a separate agreement be executed between Custodian and such affiliate or future subsidiary.

### ARTICLE III CUSTODY AND RELATED SERVICES

- 1. Custodian shall hold in a separate account, and physically segregate at all times from those of any other persons, firms or corporations, pursuant to the provisions hereof, all securities received by it for or for the account of the Fund or Holding, as applicable. All such securities are to be held or disposed of by Custodian at all times pursuant to Instructions, pursuant to this Agreement. The Custodian shall have no power or authority to assign, hypothecate, pledge or otherwise dispose of any such securities or investments, except pursuant to the directive of the Fund or Holding, as applicable.
- (a) Custodian will identify in its records and hold and physically segregate, where Securities are issued in physical form, for the Fund all Securities to the Fund's Accounts.
- (b) Custodian will identify in its records and hold and physically segregate, where Securities are issued in physical form, for Holding all Securities to Holding's Accounts.
- (c) Custodian is authorized, in its discretion to utilize Depositories. With respect to each Depository, Custodian (i) shall exercise due care in accordance with reasonable commercial standards in discharging it duties as a securities intermediary to obtain and thereafter maintain Securities or other financial assets deposited or held in such Depository, and (ii) will provide promptly upon request by the Fund or Holding, as applicable, such reports as are available concerning the internal accounting controls and financial strength of the Custodian. Each

Depository utilized by Custodian and the Custodian shall at all times comply with rule 17f-4 under the 1940 Act.

- (c) It is not currently anticipated that Custodian will utilize a foreign securities depository (as that term is defined by Rule 17f-7 under the 1940 Act).
- 2. Custodian shall furnish the Fund and Holding, as applicable, with a monthly summary of all transfers to or from the Accounts and the Fund and Holding, as applicable, hereby agrees to waive its right to receive trade confirmations as they occur.
- 3. With respect to all Securities held hereunder, Custodian shall, unless otherwise instructed to the contrary:
- (a) Receive all income and other payments and advise the Fund or Holding, as applicable, as promptly as practicable of any such amounts due but not paid;
- (b) Present for payment and receive the amount paid upon all Securities which may mature and advise the Fund or Holding, as applicable, as promptly as practicable of any such amounts due but not paid, provided, however, Custodian shall have no obligation to collect any payments that may due pursuant to any Securities that are promissory notes extended by the Fund or Holding, as applicable;
- (c) Forward to the Fund or Holding, as applicable, copies of all information or documents that it may actually receive from an issuer of Securities which, in the opinion of Custodian, are intended for the beneficial owner of Securities;
- (d) Execute, as custodian, certificates of ownership, affidavits, declarations or other certificates under any tax laws now or hereafter in effect in connection with the collection of bond and note coupons;
- (e) Hold directly or through a Depository all rights and similar Securities issued with respect to any Securities credited to an Account hereunder; and
  - Endorse for collection checks, drafts or other negotiable instruments.
- 4. (a) Custodian shall notify the Fund or Holding, as applicable, of rights or discretionary actions with respect to Securities held hereunder, and of the date or dates by when such rights must be exercised or such action must be taken, provided that Custodian has actually received, from the Issuer or the relevant Depository or a nationally recognized bond or corporate action service to which Custodian subscribes, timely notice of such rights or discretionary corporate action or of the date or dates such rights must be exercised or such action must be taken. Absent actual receipt of such notice, Custodian shall have no liability for failing to so notify the Fund or Holding, as applicable.
- (b) Whenever Securities (including, but not limited to, warrants, options, tenders, options to tender or non-mandatory puts or calls) confer discretionary rights on the Fund or Holding, as applicable, or provide for discretionary action or alternative courses of action by the Fund or Holding, as applicable, the Fund or Holding, as applicable, shall be responsible for making any decisions relating thereto and for directing Custodian to act. In order for Custodian to act, it must receive the Fund's or Holdings', as applicable, Certificate or Instructions at Custodian's offices, addressed as Custodian may from time to time request, but not later than

noon (Houston time) at least two (2) Business Days prior to the last scheduled date to act with respect to such securities. Absent Custodian's timely receipt of such Instructions, Custodian shall not be liable for failure to take any action relating to or to exercise any rights conferred by such Securities.

- 5. (a) Custodian shall transmit promptly to the Fund or Holding, as applicable, all written information (including, without limitation, pendency of calls and maturities of securities and expirations of rights in connection therewith) received by Custodian from issuers of the securities being held for the Fund or Holding, as applicable. With respect to tender or exchange offers, Custodian shall transmit promptly to the Fund or Holding, as applicable, all written information received by the Custodian from issuers of the securities whose tender or exchange is sought and from the party (or his agents) making the tender or exchange offer.
- (b) Custodian shall promptly deliver, or cause to be executed and delivered, to the Fund or Holding, as applicable, all notices, proxies and proxy soliciting materials with relation to such securities, such proxies to be executed by the registered holder of such securities (if registered otherwise than in the name of the Fund or Holding, as applicable), but without indicating the manner in which such proxies are to be voted.
- 6. All voting rights with respect to Securities, however registered, shall be exercised by the Fund or Holding, as applicable, or its designee. Custodian will make available to the Fund or Holding, as applicable, proxy voting services upon the request of the fund in accordance with terms and conditions to be mutually agreed upon by Custodian and the Fund or Holding, as applicable.
- 7. Custodian shall promptly advise the Fund or Holding, as applicable, upon Custodian's actual receipt of notification of the partial redemption, partial payment or other action affecting less than all Securities of the relevant class. If Custodian or any Depository holds any Securities in which the Fund or Holding, as applicable, has an interest as part of a fungible mass, Custodian or Depository may select the Securities to participate in such partial redemption, partial payment or other action in any non-discriminatory manner that it customarily uses to make such selection.
- 8. Custodian shall not under any circumstances accept bearer interest coupons which have been stripped from United States federal, state or local government or agency securities unless explicitly agreed to by Custodian in writing.
- 9. Each of the Fund and Holding, as applicable, shall be liable for all taxes, assessments, duties and other governmental charges, including any interest or penalty with respect thereto ("Taxes"), with respect to any cash or Securities held on behalf of the Fund or Holding, as applicable, or any transaction related thereto. Each of the Fund and Holding, as applicable, shall indemnify Custodian for any amount of Tax that Custodian or any other withholding agent is required under applicable laws (whether by assessment or otherwise) to pay on behalf of, or in respect of income earned by or payments or distributions made to or for the account of the Fund or Holding, as applicable (including any payment of Tax required by reason of an earlier failure to withhold). Custodian shall, or instruct any applicable other withholding agent to, withhold the amount of any Tax which is required to be withheld under applicable law upon collection of any dividend, interest or other distribution made with respect to any Security and any proceeds or income from the sale, loan or other transfer of any Security. In the event that Custodian is required under applicable law to pay any Tax on behalf of the Fund, Custodian is hereby authorized to withdraw cash from any cash account in the amount required to pay such Tax and to use such cash, or to remit such cash to another withholding agent, for the timely payment of such Tax in the manner required by applicable law. Custodian shall provide prior notice to the Fund or Holding, as

applicable, before taking such action. If the aggregate amount of cash in all cash accounts is not sufficient to pay such Tax, Custodian shall promptly notify the Fund or Holding, as applicable, of the additional amount of cash required, and the Fund shall directly deposit such additional amount in the appropriate cash account promptly after receipt of such notice, for use by Custodian as specified herein.

- 10. (a) For the purpose of settling Securities transactions, each of the Fund and Holding shall provide Custodian with sufficient immediately available funds for all transactions by such time and date as conditions in the relevant market dictate. Custodian shall provide the Fund or Holding, as applicable, with immediately available funds each day which result from the actual settlement of all sale transactions, based upon advices received by Custodian from Depositories. Such funds shall be in U.S. dollars.
- (b) To the extent that Custodian has agreed to provide pricing or other information services in connection with this Agreement, Custodian is authorized to utilize any vendor (including brokers and dealers in Securities) reasonably believed by Custodian to be reliable to provide such information. Each of the Fund and Holding agrees that it will provide to the Custodian on a monthly basis the balance of all promissory notes held by Custodian. The Custodian shall have no duty to verify or in any manner confirm the information provided by either the Fund or Holding to Custodian relating to the value or outstanding balance of any promissory note held by Custodian. Each of the Fund and Holding acknowledges that Custodian shall use the information provided by it to prepare the monthly statement information provided to it by the Custodian.
- 11. Until such time as Custodian receives Instructions to the contrary with respect to a particular Security, Custodian may release the identity of the Fund or Holding, as applicable, to an issuer which requests such information pursuant to the Shareholder Communications Act of 1985 for the specific purpose of direct communications between such issuer and shareholder.

# ARTICLE IV PURCHASE AND SALE OF SECURITIES CREDITS TO ACCOUNT

- 1. Promptly after each purchase or sale of Securities by the Fund or Holding, as applicable, it shall deliver to Custodian Instructions, specifying all information Custodian may reasonably request to settle such purchase or sale. Custodian shall account for all purchases and sales of Securities on the actual settlement date unless otherwise agreed by Custodian.
- 2. Each of the Fund and Holding understands that when Custodian is instructed to deliver Securities against payment, delivery of such Securities and receipt of payment therefore may not be completed simultaneously. Notwithstanding any provision in this Agreement to the contrary, settlements, payments and delivery of Securities may be effected by Custodian in accordance with the customary or established securities trading or securities processing practices and procedures in the jurisdiction in which the transaction occurs, including, without limitation, delivery to a purchaser or dealer therefore (or agent) against receipt with the expectation of receiving later payment for such Securities. Each of the Fund and Holding assumes full responsibility for all risks, including, without limitation, credit risks, involved in connection with such deliveries of Securities.
- 3. Custodian may, as a matter of bookkeeping convenience or by separate agreement with the Fund or Holding, as applicable,, credit the applicable Cash Account with the proceeds from any

sale, redemption or other disposition of Securities or interest, dividends or other distributions payable on Securities prior to its actual receipt of final payment therefore. All such credits shall be conditional until Custodian's actual receipt of final payment and may be reversed by Custodian to the extent that final payment is not received. Payment with respect to a transaction will not be considered final until Custodian shall have received immediately available funds, which under local applicable law, rule and/or practice are irreversible and not subject to any security interest, levy or other encumbrance, and which are specifically applicable to such transaction.

## ARTICLE V OVERDRAFTS AND INDEBTEDNESS

- 1. Each of the Fund and Holding will have sufficient immediately available funds each day in its Cash Account (without regard to any such Cash Account investments) to pay for the settlement of all Financial Assets delivered to it against payment by it and credited to the Securities Account. If a debit to a Cash Account results (or will result) in a debit balance, the Custodian may, in its discretion, (a) advance an amount equal to the overdraft, (b) refuse to settle in whole or in part the transaction causing such debit balance, or (c) if any such transaction is posted to the Securities Account, reverse any such posting. If Custodian elects to make such advance, the advance will be deemed a loan to the Fund or Holding, as applicable, payable on demand, bearing interest at the applicable rate charged by Custodian from time to time, for such overdrafts, from the date of such advance to the date of payment (both after as well as before judgment) and otherwise on the terms on which Custodian makes similar overdrafts available from time to time.
- 2. If the Custodian advances any amount to or for the benefit of the Fund or Holding, as applicable, any cash held in the applicable Securities Account shall be security for any amounts so advanced in an amount not to the exceed the amount of such an advance. If, after Custodian provides written notice to the Fund or Holding, as applicable, of any advance, the Fund or Holding, as applicable, fails to promptly repay the advance, the Custodian shall be entitled to use the Fund's or Holding's available cash to repay such amount.
- 3. If either of the Fund or Holding borrows money from any bank (including Custodian if the borrowing is pursuant to a separate agreement) using securities held by Custodian hereunder as collateral for such borrowings, it shall deliver to Custodian Instructions specifying with respect to each such borrowing: (a) the name of the bank, (b) the amount of the borrowing, (c) the time and date, if known, on which the loan is to be entered into, (d) the total amount payable to it on the borrowing date, (e) the Securities to be delivered as collateral for such loan, including the name of the issuer, the title and number of shares or the principal amount of any particular Securities, and (f) a statement specifying whether the loan is for investment purposes or for temporary or emergency purposes and that such loan is in conformance with the 40 Act and its prospectus. Custodian shall deliver on the borrowing date specified in a Certificate the specified collateral against payment by the lending bank of the total amount of the loan payable, provided that the same conforms to the total amount payable as set forth in the Certificate. Custodian may, at the option of the lending bank, keep such collateral in its possession, but such collateral shall be subject to all rights therein given the lending bank by virtue of any promissory note or loan agreement. Upon Instructions of the Fund or Holding, as applicable, Custodian shall deliver such Securities as additional collateral as may be specified in such Instructions to collateralize further any transaction described in this section. The Fund or Holding, as applicable, shall cause all Securities released from collateral status to be returned directly to Custodian, and Custodian shall receive from time to time such return of collateral as may be tendered to it. In the event either the Fund or Holding, as applicable, fails to specify in Instructions, the name of the issuer, the title and

number of shares or the principal amount of any particular Securities to be delivered as collateral by Custodian, Custodian shall not be under any obligation to deliver any Securities as collateral for borrowings.

#### ARTICLE VI SALE AND REDEMPTION OF SHARES

- 1. Whenever the Fund or Holdings, as applicable, shall sell any shares issued by it ("Shares"), it shall deliver to Custodian a Certificate or Instructions specifying the amount of money and/or Securities to be received by Custodian for the sale of such Shares and specifically allocated to an Account.
- 2. Upon receipt of such money, Custodian shall credit such money to an Account as specified by the Fund or Holding, as applicable.
- 3. Except as provided hereinafter, whenever the Fund or Holdings, as applicable, desires Custodian to make payment out of the money held by Custodian hereunder in connection with a redemption of any Shares, it shall furnish to Custodian a Certificate of Instructions specifying the total amount to be paid for such Shares. Custodian shall make payment of such total amount to the transfer agent specified in such Certificate of Instructions out of the money held in the Account specified by it.

### ARTICLE VII PAYMENT OF DIVIDENDS OR DISTRIBUTIONS

- 1. Whenever the Fund or Holding, as applicable, shall determine to pay a dividend or distribution on Shares it shall furnish to Custodian Instructions setting forth therein the declaration of such dividend or distribution, the total amount payable in cash, and the payment date.
- 2. Upon the payment date specified in such Instructions, Custodian shall pay out of the money held, the total amount payable to the dividend agent of the Fund or Holding, as applicable, specified therein.

## ARTICLE VIII CONCERNING THE CUSTODIAN

(a) Except as otherwise expressly provided herein, Custodian shall not be liable for any costs, expenses, damages, liabilities or claims, including attorneys' and accountants' fees (collectively, "Losses"), incurred by or asserted against the Fund or Holding, as applicable, except those Losses arising out of Custodian's own negligence or willful misconduct. Custodian shall have no liability whatsoever for the action or inaction of any Depositories except in each such case to the extent such action or inaction is a direct result of Custodian's failure to fulfill its duties hereunder, including its duty to act in compliance with Rule 17-4 of the 1940 Act. In no event shall Custodian be liable to the Fund or Holding, as applicable, or any third party for special, indirect or consequential damages, or lost profits or loss of business, arising in connection with this Agreement, nor shall Custodian be liable: (i) for acting in accordance with any Certificate or Instructions actually received by Custodian and reasonably believed by Custodian to be given by an Authorized Person; (ii) for concluding that all disbursements of cash directed by the Fund, whether by a Certificate or an Instruction, are in accordance with Section 2(c) of Article II hereof; (iii) for any Losses due to forces beyond the control of Custodian, including without limitation strikes, work stoppages, acts of war or terrorism, insurrection,

revolution, nuclear or natural catastrophes or acts of God, or interruptions, loss or malfunctions or utilities, communications or computer (software and hardware) services; or (iv) for any Losses arising from the applicability of any law or regulation now or hereafter in effect.

- (b) Custodian may enter into subcontracts, agreements and understandings with other parties whenever and on such terms and conditions as it deems necessary or appropriate to perform its services hereunder. No such subcontract, agreement or understanding shall discharge Custodian from its obligations hereunder.
- (c) Each of the Fund and Holding agrees to indemnify Custodian and hold Custodian harmless from and against any and all Losses sustained or incurred by or asserted against Custodian by reason of any action or inaction, or arising out of Custodian's performance hereunder, including reasonable fees and expenses of counsel incurred by Custodian, provided however, that neither the Fund nor Holding, as applicable, shall indemnify Custodian for those Losses arising out of Custodian's own negligence or willful misconduct. This indemnity shall be a continuing obligation of the Fund, Holding, and their respective successors and assigns, notwithstanding the termination of this Agreement.
- 2. Without limiting the generality of the foregoing, Custodian shall be under no obligation to inquire into, and shall not be liable for:
- (a) Any Losses incurred by the Fund or Holding, as applicable, or any other person as a result of the receipt or acceptance of fraudulent, forged or invalid Securities which are otherwise not freely transferable without encumbrance in any relevant market;
- (b) The validity of the issue of any Securities purchased, sold, or written by or for the Fund or Holding, as applicable, the legality of the purchase, sale or writing thereof, or the propriety of the amount paid or received therefore;
  - (c) The legality of the sale or redemption of any Shares, or the propriety of the amount received of paid therefore;
  - (d) The legality of the declaration or payment of any dividend or distribution by the Fund;
  - (e) The legality of any borrowing by the Fund or Holding, as applicable;
- (f) The legality of any loan of portfolio Securities, nor shall Custodian be under any duty or obligation to see to it that any cash or collateral delivered to it by a broker, dealer or financial institution or held by it at any time as a result of such loan or portfolio Securities is adequate security for the Fund or Holding, as applicable, against any loss it might sustain as a result of such loan, which duty or obligation shall be the sole responsibility of the Fund or Holding, as applicable. In addition, Custodian shall be under no obligation or duty to see that any broker, dealer or financial institution to which portfolio Securities of the Fund or Holding, as applicable, are lent makes payment to it of any dividends or interest which are payable to or for the account of the Fund or Holding, as applicable, during the period of such loan or at the termination of such loan, provided, however that Custodian shall promptly notify the Fund or Holding, as applicable, in the event that such dividends or interest are not paid and received when due.

- 3. Custodian will be entitled to rely on, and may act upon the advice of professional advisers in relation to matters of law, regulation or market practice (which may be the professional advisers to the Fund) and will not be liable to the Fund or Holding, as applicable, for any action taken or omitted pursuant to such advice, provided that the Custodian exercised reasonable care in the selection of such professional advisers and acts reasonably in reliance on such advice. Notwithstanding the foregoing, such reliance shall not affect the Custodian's liability with respect to its responsibilities under the terms of this Agreement and the 1940 Act.
- 4. Custodian shall be under no obligation to take any action to collect any amount payable on Securities in default, or if payment is refused after due demand and presentment.
- 5. Custodian shall have no duty or responsibility to inquire into, make recommendations, supervise, or determine the suitability of any transaction affecting any Account.
- 6. Each of the Fund and Holding shall pay to Custodian the fees and charges as may be specifically agreed upon from time to time and such other fees and charges at Custodian's standard rates for such services as may be applicable. Each of the Fund and Holding shall reimburse Custodian for all costs associated with the conversion of its Securities hereunder and the transfer of Securities and records kept in connection with this Agreement. It shall also reimburse Custodian for out-of-pocket expenses which are a normal incident of the services provided hereunder.
- 7. Custodian has the right to debit any cash account for any amount payable by the Fund or Holding, as applicable, in connection with any and all obligations of the Fund or Holding, as applicable, to Custodian in accordance with Section 8 of Article III and Section 1 of Article V hereof.
- 8. If either of the Fund or Holding elects to transmit Instructions through an on-line communications system offered by Custodian, its use thereof shall be subject to any terms and conditions that may be imposed by Custodian. If Custodian receives Instructions which appear on their face to have been transmitted by an Authorized Person via (a) computer facsimile, email, the Internet or other insecure electronic method, or (b) secure electronic transmission containing applicable authorization cods, passwords and/or authentication keys, and it understands and agrees that Custodian cannot determine the identity of the actual sender of such Instructions and that Custodian shall conclusively presume that such Instructions have been sent by an Authorized Person, and the Fund shall be responsible for ensuring that only Authorized Persons transmit such Instructions to Custodian. If either the Fund or Holdings elects (with Custodian's prior consent) to transmit Instructions through an on-line communications service owned or operated by a third party, it agrees that Custodian shall not be responsible for the reliability or availability of such service.
- 9. The Custodian shall create and maintain all records relating to its activities and obligations under this Agreement in such manner as will meet the obligations of HMS under the 1940 Act, including as required by to Section 31 thereof and Rules 31a-1 and 31a-2 thereunder. To the extent that the Custodian is able to do so, the Custodian shall provide assistance to HMS (at its reasonable request) providing sub-certifications regarding certain of its services performed hereunder to HMS in connection with its Sarbanes-Oxley Act of 2002 certification requirements. The books and records pertaining to HMS which are in possession of Custodian shall be the property of HMS. Such books and records shall be prepared and maintained as required by the 40 Act and the rules thereunder. HMS, or its authorized representatives, shall have access to such

books and records maintained by Custodian hereunder upon reasonable prior notice to Custodian during Custodian's normal business hours.

- 10. It is understood that Custodian is authorized to supply any information regarding the Accounts which is required by any law, regulation or rule now or hereafter in effect. The Custodian shall provide the Fund with any report obtained or required to be obtained by the Custodian on the system of internal accounting control of a Depository.
- 11. Custodian shall have no duties or responsibilities whatsoever except such duties and responsibilities as are specifically set forth in this Agreement, and no covenant or obligation shall be implied against Custodian in connection with this Agreement.

## ARTICLE IX TERMINATION

1. Any of the parties hereto may terminate this Agreement by giving to the other party a notice in writing specifying the date of such termination, which shall be not less than sixty (60) days after the date of giving such notice. In the event such notice is given by the Fund or Holding, as applicable, it shall be accompanied by a copy of a resolution of the board of the Fund, or the managers of Holding, as applicable, certified by the Secretary or any Assistant Secretary, electing to terminate this Agreement and designating a successor custodian or custodians, each of which shall be a bank or trust company having not less than \$50,000,000 aggregate capital, surplus and undivided profits (or such amount as may be required by the 1940 Act). In the event such notice is given by Custodian, the Fund and Holding shall, on or before the termination date, deliver to Custodian a copy of a resolution of the board of the Fund and the managers of Holding, certified by the Secretary or any Assistant Secretary, designating a successor custodian or custodians. In the absence of such designation by HMS, Custodian may designate a successor custodian, which shall be a bank or trust company having not less than \$50,000,000 aggregate capital, surplus and undivided profits (or such amount as may be required by the 1940 Act). Upon the date set forth in such notice this Agreement shall terminate, and Custodian shall upon receipt of a notice of acceptance by the successor custodian on that date deliver directly to the successor custodian all Securities and money then owned by HMS and held by it as Custodian, after deducting all fees, expenses and other amounts for the payment or reimbursement of which it shall be entitled.

### ARTICLE X MISCELLANEOUS

- 1. Each of the Fund and Holding, as applicable agrees to furnish to Custodian a new Certificate of Authorized Persons in the event of any change in the then present Authorized Persons. Until such new Certificate is received, Custodian shall be fully protected in acting upon Certificates of Instructions of such present Authorized Persons.
- 2. Any notice or other instrument in writing, authorized or required by this Agreement to be given to Custodian, shall be sufficiently addressed to Custodian and received by it at its offices at 1801 Main Street, 8th Floor, Houston, Texas, 77002, or at such other place as Custodian may from time to time designate in writing.
- 3. Any notice or other instrument in writing, authorized or required by this Agreement to be given to HMS shall be sufficiently given if addressed to HMS and received by it at its offices at c/o

Hines Interests Limited Partnership, 2800 Post Oak Boulevard, Suite 4800, Houston, Texas 77056, or at such other place as HMS may from time to time designate in writing.

- 4. Each and every right granted to either party hereunder or under any other document delivered hereunder or in connection herewith, or allowed it by law or in equity, shall be cumulative and may be exercised from time to time. No failure on the part of either party to exercise, and no delay in exercising, any right will operate as a waiver thereof, nor will any single or partial exercise by either party of any right preclude any other or future exercise thereof or the exercise of any other right.
- 5. In case any provision in any obligation under this Agreement shall be invalid, illegal or unenforceable in any exclusive jurisdiction, the validity, legality and enforceability of the remaining provisions shall not in any way be affected thereby. This Agreement may not be amended or modified in any manner except by a written agreement executed by all parties. This Agreement shall extend to and shall be binding upon the parties hereto and their respective successors and assigns; provided, however, that this Agreement shall not be assignable by either party without the written consent of the other.
- 6. This Agreement shall be construed in accordance with the substantive laws of the State of Texas, without regard to conflicts of laws principles thereof. In the event of a conflict with applicable laws of the State of Texas, or any provision herein, and the 1940 Act, the 1940 Act shall control. HMS and Custodian hereby consent to the jurisdiction of a state or federal court situated in Houston, Texas in connection with any dispute arising hereunder. HMS hereby irrevocably waives, to the fullest extent permitted by applicable law, any objection which it may now or hereafter have to the laying of venue of any such proceeding brought in such a court and claim that such proceeding brought in such a court has been brought in an inconvenient forum. HMS and Custodian each hereby irrevocably waives any rights to trial by jury in any legal proceeding arising out of or relating to this Agreement.
- 7. HMS hereby acknowledges that Custodian is subject to federal laws, including its Fund Identification Program ("CIP") requirements under the USA PATRIOT Act and its implementing regulations, pursuant to which Custodian must obtain, verify and record information that allows Custodian to identify HMS. Accordingly, prior to opening an Account hereunder Custodian will ask HMS to provide certain information including, but not limited to, HMS's name, physical address, tax identification number and other information that will help Custodian to identify and verify HMS; identity such as organizational documents, certificate of good standing, license to do business, or other pertinent identifying information. HMS agrees that Custodian cannot open an Account hereunder unless and until Custodian verifies HMS's identity in accordance with its CIP.
- 8. This Agreement may be executed in any number of counterparts, each of which shall be deemed to be an original, but such counterparts shall, together, constitute only one instrument.
- 9. In the event of any conflict between the terms or conditions of this Agreement and the terms and conditions of the Control Agreement, the Control Agreement shall control.
- 10. This Agreement amends, restates and supersedes the Amended and Restated Custody Agreement dated as of March 11, 2014 between the Custodian and the Fund.

[REMAINDER OF PAGE INTENTIONALLY LEFT BLANK – SIGNATURE PAGES FOLLOW]

**IN WITNESS WHEREOF,** the parties hereto have caused this Agreement to be executed by their respective officers, thereunto duly authorized, as of the day and year first above wiitten.

#### HMS INCOME FUND, INC., a Maryland corporation

By: /s/ Ryan T. Sims
Ryan T. Sims, Chief Financial Officer and
Secretary

HMS EQUITY HOLDING, LLC, a Delaware limited liability company

**By: HMS INCOME FUND, INC.,** a Maryland corporation, its Sole Member and Manager

By: /s/ Ryan T. Sims Ryan T. Sims, Chief Financial Officer and Secretary

#### AMEGY BANK NATIONAL ASSOCIATION

By: <u>/s/ Deirdre Ward</u> Name: Deirdre Ward Title:Vice President

#### Schedule 1

# Certificate of Authorized Signatures For HMS INCOME FUND, INC.

To: Amegy Bank National Association 1801 Main Street 8th Floor Houston, Texas 77002

The undersigned, does hereby certify that (he/she) is a duly elected and acting officer of HMS INCOME FUND, INC. (the "Fund") and does hereby certify that the following person(s) named below are Authorized Persons (as defined in the Custody Agreement) of the Fund, with such title or office as appears opposite such person's name; if such person(s) is/are an officer(s) of the Fund, each such person is a duly elected, qualified and acting incumbent of such office; if such person(s) is/are (an) authorized signatory(ies) of the Fund, each such person has been duly authorized and appointed by the Fund to sign on behalf of the Fund; and the signature appearing after each such person's name is the true and correct specimen of such person's genuine signature:

Name Title/Office Signature

Margaret Fitzgera	ald Controller	/s/ Margaret Fitzgeral	d Kelly Van Horne	Cash Manager /s/ Kelly Van Horne	
Ryan Boudreaux Controller /s/ Ryan Boudreaux					
Gordon Findlay	Controller	/s/ Gordon Findlay			
Jeanette Davis	Controller	/s/ Jeanette Davis			

The undersigned is an authorized officer of the Fund and by virtue of the authority delegated to such officer by the Fund is hereby authorized to execute and deliver, on behalf of the Fund this certification and such other documents as may be necessary or incidental to the transactions and performance of duties pursuant to the Second Amended and Restated Custody Agreement dated May 29, 2014 between HMS INCOME FUND INC., HMS EQUITY HOLDING, LLC and their

affiliates or subsidiaries and Amegy Bank National Association (the "Custody Agreement").

IN WITNESS WHEREOF, the undersigned hereby certifies that this is a true and correct certification/statement as of May 29, 2014.

Authorized Signature: /s/ Ryan T. Sims (Other than above-named persons)

Name: Ryan T. Sims

Title: Chief Financial Officer and Secretary

(Seal, if any)

\_\_\_\_\_\_

June 2, 2014

HMS FUNDING I LLC,

as Pledgor

U.S. BANK NATIONAL ASSOCIATION,

as Secured Party

and

U.S. BANK NATIONAL ASSOCIATION,

as Securities Intermediary

SECURITIES ACCOUNT CONTROL AGREEMENT

\_\_\_\_\_\_

#### TABLE OF CONTENTS

	<u>Page</u>
RTICLE I INTERPRETATION1	
RTICLE II APPOINTMENT OF SECURITIES INTERMEDIARY1	
RTICLE III THE SECURED ACCOUNTS2	
RTICLE IV THE SECURITIES INTERMEDIARY4	
RTICLE V INDEMNITY; LIMITATION ON DAMAGES; EXPENSES; FEES8	
RTICLE VI REPRESENTATIONS AND AGREEMENTS10	
RTICLE VII ADVERSE CLAIMS11	
RTICLE VIII TRANSFER	
RTICLE IX TERMINATION11	
RTICLE X MISCELLANEOUS11	
RTICLE XI NOTICES	
RTICLE XII GOVERNING LAW AND JURISDICTION13	
RTICLE XIII DEFINITIONS14	
RTICLE XIV LIMITED RECOURSE; NO BANKRUPTCY PETITION15	

SECURITIES ACCOUNT CONTROL AGREEMENT (this "Agreement"), dated as of June 2, 2014, among HMS FUNDING I LLC (the "Pledgor") and U.S. BANK NATIONAL ASSOCIATION, as Collateral Agent on behalf of the Secured Parties (each as defined in the Loan Agreement referred to below) (in such capacity, the "Secured Party") and as securities intermediary (in such capacity, the "Securities Intermediary").

In consideration of the mutual agreements hereinafter contained and for other good and valuable consideration, the receipt and sufficiency of which are hereby acknowledged, the parties hereto agree as follows:

### ARTICLE I INTERPRETATION

#### Section 1.

- a. <u>Definitions</u>. The terms defined in <u>Section 13</u> will have the meanings therein specified for the purpose of this Agreement. In addition, all terms used herein which are defined in (i) the Loan Financing and Servicing Agreement, dated as of the date hereof, among the Pledgor, as borrower, the lenders party thereto from time to time, U.S. Bank National Association, as collateral agent and collateral custodian, and Deutsche Bank AG, New York Branch, as administrative agent, HMS Income Fund, Inc., as equityholder and as servicer (the "Loan Agreement") or (ii) in Article 8 or Article 9 of the UCC and which are, in each case of the preceding clauses (i) and (ii), not otherwise defined herein are used herein as so defined.
- b. Rules of Construction. Unless the context otherwise clearly requires: (i) the definitions of terms herein shall apply equally to the singular and plural forms of the terms defined, (ii) whenever the context may require, any pronoun shall include the corresponding masculine, feminine and neuter forms, (iii) the words "include," "includes" and "including" shall be deemed to be followed by the phrase "without limitation", (iv) the word "will" shall be construed to have the same meaning and effect as the word "shall", (v) any definition of or reference to any agreement, instrument or other document herein shall be construed as referring to such agreement, instrument or other document as from time to time amended, supplemented or otherwise modified (subject to any restrictions on such amendments, supplements or modifications set forth herein), (vi) any reference herein to any Person shall be construed to include such Person's successors and assigns, (vii) the words "herein," "hereof' and "hereunder", and words of similar import, shall be construed to refer to this Agreement in its entirety and not to any particular provision hereof, and (viii) all references herein to Sections shall be construed to refer to Sections of this Agreement.

#### **ARTICLE II**

#### APPOINTMENT OF SECURITIES INTERMEDIARY

Section 2. Each of the Pledgor and the Secured Party hereby appoints the Securities Intermediary as securities intermediary hereby accepts such appointment.

#### ARTICLE III

#### THE SECURED ACCOUNTS

#### Section 3.

- (a) <u>Establishment of Secured Accounts</u>. The Securities Intermediary acknowledges and agrees that, at the direction and on behalf of the Secured Party, it has established and is maintaining on its books and records, in the name of the Pledgor, (i) the securities account designated as the "Interest Collection Account" with account number 172148-201, (ii) the securities account designated as the "Principal Collection Account" with account number 172148-202 and (iii) the securities account designated as the "Unfunded Exposure Account" with account number 172148-700 (such accounts, together with any sub-accounts, replacements thereof or substitutions therefor, the "Secured Accounts").
- (b) Status of Secured Accounts; Treatment of Property as Financial Assets; Relationship of Parties. The Securities Intermediary hereby agrees with the Pledgor and Secured Party that: (i) each Secured Account is a "securities account" (within the meaning of Section 8-501(a) of the UCC) in respect of which the Securities Intermediary is a "securities intermediary" (within the meaning of Section 8-102(a)(14) of the UCC), (ii) each item of property (whether cash, a security, an instrument or any other property) credited to any Secured Account shall be treated as a "financial asset" (within the meaning of Section 8-102(a)(9) of the UCC), provided that nothing herein shall require the Securities Intermediary to credit to the Secured Accounts or to treat as a financial asset (within the meaning of Section 8-102(a)(9) of the UCC) any asset in the nature of a general intangible (as defined in Section 9-102(a)(42) of the UCC) or to "maintain" a sufficient quantity thereof (within the meaning of Section 8-504 of the UCC), and (iii) each Secured Account and any rights or proceeds derived therefrom are subject to a security interest in favor of the Secured Party arising under the Loan Agreement. The Pledgor and Secured Party hereby direct the Securities Intermediary, subject to the terms of this Agreement, to identify the Secured Party on its books and records as the "entitlement holder" (as defined in Section 8-102(a)(7) of the UCC) with respect to each Secured Account and the property held therein and the Securities Intermediary agrees to do the same.
- Obligations may be acquired by the Pledgor from time to time which are not evidenced by, or accompanied by delivery of, a security (as defined in Section 8-102 of the UCC) or an instrument (as defined in Section 9-102(a)(47) of the UCC), and may be evidenced solely by delivery to the Securities Intermediary of a facsimile copy of an assignment agreement ("Collateral Obligation Assignment Agreement") in favor of the Pledgor as assignee, (b) any such Collateral Obligation Assignment Agreement (and the registration of the related Collateral Obligation on the books and records of the applicable obligor or bank agent) shall be registered in the name of the Pledgor, and (c) any duty on the part of the Securities Intermediary with respect to such Collateral Obligation (including in respect of any duty it might otherwise have to maintain a sufficient quantity of such Collateral Obligation for purposes of Section 8-504 of the UCC) shall be limited to the exercise of reasonable care by the Securities Intermediary in the physical custody of any such Collateral Obligation Assignment Agreement that may be delivered to it. It is acknowledged and agreed that the Securities Intermediary is not under a duty to examine Underlying Instruments to determine their validity

or sufficiency (and shall have no responsibility for the genuineness or completeness thereof), or for the Pledgor's title to any related Collateral Obligation.

- (d) The Securities Intermediary will, by book-entry notation, promptly credit to the applicable Secured Account all property to be credited thereto pursuant to the Loan Agreement.
- (e) Form of Securities, Instruments, etc. All securities and other financial assets credited to any Secured Account that are in registered form or that are payable to or to the order of shall be (i) registered in the name of, or payable to or to the order of, the Securities Intermediary, (ii) indorsed to or to the order of the Securities Intermediary or in blank or (iii) credited to another securities account maintained in the name of the Securities Intermediary; and in no case will any financial asset credited to any Secured Account be registered in the name of, or payable to or to the order of, the Pledgor or any other person or indorsed to or to the order of the Pledgor or any other person, except to the extent the foregoing have been specially indorsed to or to the order of the Securities Intermediary or in blank.
- (f) <u>Securities Intermediary's Jurisdiction</u>. The Securities Intermediary agrees that, for the purposes of the UCC, its "securities intermediary's jurisdiction" (within the meaning of Section 8-110(e) of the UCC) shall be the State of New York.
- (g) <u>Conflicts with other Agreements</u>. The Securities Intermediary agrees that, if there is any conflict between this Agreement (or any portion thereof) and any other agreement (whether now existing or hereafter entered into) relating to any Secured Account, the provisions of this Agreement shall prevail.
  - (h) <u>No Other Agreements</u>. The Securities Intermediary hereby confirms and agrees that:
  - (i) other than the Loan Agreement, there are no other agreements entered into between the Securities Intermediary and the Pledgor with respect to any Secured Account or any financial asset or security entitlement credited thereto;
  - (ii) other than the Loan Agreement, it has not entered into, and until the termination of this Agreement will not enter into, any other agreement with any other Person (including the Pledgor) relating to any Secured Account and/or any financial asset or security entitlement thereto (A) pursuant to which it has agreed or will agree to comply with entitlement orders (as defined in Section 8-102(a)(8) of the UCC) of such other Person or (B) with respect to the creation or perfection of any other security interest in any Secured Account or any financial asset or security entitlement credited thereto; and
  - (iii) it has not entered into, and until the termination of this Agreement will not enter into, any agreement with the Pledgor or the Secured Party purporting to limit or condition the obligation of the Securities Intermediary to comply with entitlement orders as set forth in Section 3(i).
  - (i) <u>Transfer Orders, Standing Instructions</u>.

- (i) The Pledgor, the Secured Party and the Securities Intermediary each agree that if at any time a Responsible Officer of the Securities Intermediary shall receive an "entitlement order" (within the meaning of Section 8-102(a)(8) of the New York UCC) or any other order originated by the Secured Party and relating to any Secured Account or any financial assets or security entitlements credited thereto (collectively, a "**Transfer Order**"), the Securities Intermediary shall comply with such Transfer Order without further consent by the Pledgor or any other Person.
- (ii) At any time prior to the delivery to and receipt by the Securities Intermediary of a Notice of Exclusive Control, the Securities Intermediary shall comply with each Transfer Order it receives from the Pledgor or the Servicer on its behalf without the further consent of the Secured Party or any other Person; provided that, in the event the Securities Intermediary receives conflicting instructions from the Secured Party and the Pledgor, the Securities Intermediary shall follow the instructions received from the Secured Party and not the instructions received from the Pledgor.
- (iii) Upon the opening of business on the Business Day immediately following the Business Day on which a Notice of Exclusive Control is actually received by the Securities Intermediary in accordance with the notice requirements hereunder, and until such Notice of Exclusive Control is withdrawn or rescinded by the Secured Party in writing, the Securities Intermediary shall not comply with any Transfer Order it receives from the Pledgor and shall act solely upon Transfer Orders received from the Secured Party.
- (iv) The Secured Party hereby agrees with the Pledgor that it shall not deliver a Notice of Exclusive Control except after the occurrence and during the continuation of an Event of Default and the Secured Party shall withdraw or rescind such Notice of Exclusive Control when such Event of Default has been waived, cured or is otherwise no longer continuing.

#### ARTICLE IV

#### THE SECURITIES INTERMEDIARY

Section 4.

(a) Performance of Duties. The Securities Intermediary may execute any of the powers hereunder or perform any of its duties hereunder directly or by or through agents, attorneys or employees. The Securities Intermediary shall be entitled to consult with counsel with a national reputation in the applicable matter selected with due care and to act in reliance upon the advice or written opinion of such counsel concerning matters pertaining to its duties hereunder, and shall not be liable for any action taken or omitted to be taken by it in good faith in reliance upon and in accordance with the advice or written opinion of such counsel. Except as expressly provided herein, the Securities Intermediary shall not be under any obligation to exercise any of the rights or powers vested in it by this Agreement at the request or direction of the Secured Party.

- (b) <u>No Change to Secured Accounts.</u> Without the prior written consent of the Pledgor and, so long as any Obligations remain unpaid, the Secured Party, the Securities Intermediary will not change the account number or designation of any Secured Account.
- (c) <u>Certain Information</u>. The Securities Intermediary shall promptly notify the Pledgor and the Secured Party if a Responsible Officer of the Securities Intermediary with direct responsibility for administration of this Agreement has actual knowledge of or receives written notice that any Person asserts or seeks to assert a lien, encumbrance or adverse claim against any portion or all of the property credited to any Secured Account. The Securities Intermediary will send copies of all statements, confirmations and other correspondence relating to each Secured Account (and/or any financial assets credited thereto) simultaneously to the Pledgor and the Secured Party. The Securities Intermediary will furnish to the Secured Party and the Pledgor, upon written request, an account statement with respect to each Secured Account.
- (d) <u>Subordination</u>. In the event that the Securities Intermediary has or subsequently obtains by agreement, by operation of law or otherwise a security interest in any of the Secured Accounts, or any financial asset credited thereto, the Securities Intermediary hereby subordinates any such security interest therein to the security interest of the Secured Party in the Secured Accounts, in all property credited thereto and in all security entitlements with respect to such property. Without limitation of the foregoing, the Securities Intermediary hereby subordinates to such security interest of the Secured Party any and all statutory, regulatory, contractual or other rights now or hereafter existing in favor of the Securities Intermediary over or with respect to any Secured Account, all property credited thereto and all security entitlements to such property (including (i) any and all contractual rights of set-off, lien or compensation, (ii) any and all statutory or regulatory rights of pledge, lien, set-off or compensation, (iii) any and all statutory, regulatory, contractual or other rights to put on hold, block transfers from or fail to honor instructions of the Pledgor with respect to any Secured Account or (iv) any and all statutory or other rights to prohibit or otherwise limit the pledge, assignment, collateral assignment or granting of any type of security interest in any Secured Account), except the Securities Intermediary may set off (i) the face amount of any checks that have been credited to any Secured Account but are subsequently returned unpaid because of uncollected or insufficient funds and (ii) reversals or cancellations of payment orders and other electronic fund transfers.
- (e) <u>Limitation on Liability</u>. The Securities Intermediary shall not have any duties or obligations except those expressly set forth herein and shall satisfy those duties expressly set forth herein so long as it acts without gross negligence, willful misconduct or bad faith. Without limiting the generality of the foregoing, the Securities Intermediary shall not be subject to any fiduciary duty or other implied duties, and the Securities Intermediary shall not have any duty to take any discretionary action or exercise any discretionary powers. None of the Securities Intermediary, any Affiliate of the Securities Intermediary, or any officer, agent, stockholder, partner, member, director or employee of the Securities Intermediary or any Affiliate of the Securities Intermediary shall have any liability, whether direct or indirect and whether in contract, tort or otherwise (i) for any action taken or omitted to be taken by any of them hereunder or in connection herewith unless such act or omission constituted gross negligence, willful misconduct, bad faith or reckless disregard of the Securities Intermediary's obligations hereunder, or (ii) for any action taken or omitted to be taken by the Securities Intermediary in accordance with the terms hereof at the express direction of the Secured Party.

In addition, the Securities Intermediary shall have no liability for making any investment or reinvestment of any cash balance in any Secured Account, or holding amounts uninvested in such accounts, pursuant to the terms of this Agreement. The liabilities of the Securities Intermediary shall be limited to those expressly set forth in this Agreement (which shall not be construed to limit U.S. Bank National Association's liability in any of its other capacities under the Transaction Documents). The Securities Intermediary shall not be liable for any action a Responsible Officer of the Securities Intermediary takes or omits to take in good faith that it reasonable believes to be authorized or within its rights or powers hereunder. The Securities Intermediary shall not be deemed to have notice or knowledge of any Event of Default unless a Responsible Officer of the Securities Intermediary has actual knowledge thereof or unless written notice thereof is received by a Responsible Officer of the Securities Intermediary. For the avoidance of doubt (but without limiting the obligations provided for hereunder), to the extent permitted by applicable law, the Securities Intermediary shall not be responsible for complying with Section 8-505(a) of the UCC. With the exception of this Agreement (and relevant terms used herein and expressly defined in the Loan Agreement), the Securities Intermediary (but, for the avoidance of doubt, not U.S. Bank National Association in any of its other capacities) is not responsible for or chargeable with knowledge of any terms or conditions contained in any agreement referred to herein, including, but not limited to, the Loan Agreement. The Securities Intermediary shall in no event be liable for the application or misapplication of funds by any other person, or for the acts or omissions of any other person (including, without limitation, those of the Pledgor). The Securities Intermediary shall not be bound to make any investigation into the facts or matters stated in any certificate, report o

- (f) Reliance. The Securities Intermediary shall be entitled to conclusively rely upon, and shall not incur any liability for relying upon, any notice, request, opinion, report, certificate, consent, statement, instrument, document or other writing including, but not limited to, an electronic mail communication delivered to the Securities Intermediary under or in connection with this Agreement and in good faith believed by it to be genuine and to have been signed or sent by the proper Person. The Securities Intermediary may consult with legal counsel, independent accountants and other experts with a national reputation in the applicable matter selected by it with due care, and shall not be liable for any action taken or not taken by the Securities Intermediary in good faith and in accordance with the advice of any such counsel, accountants or experts. If at any time the Securities Intermediary requests instruction with respect to any action or omission in connection with sagreement, the Securities Intermediary shall be entitled (without incurring any liability therefor to any person) to refrain from acting unless and until the Securities Intermediary shall have received written instruction from the party from whom instruction was requested. The reliances, protections, indemnities and immunities afforded to the Collateral Custodian in the Loan Agreement shall be afforded to the Securities Intermediary as though fully set forth herein.
- (g) <u>Court Orders, etc.</u> If at any time the Securities Intermediary is served with any judicial or administrative order, judgment, decree, writ or other form of judicial or administrative process which in any way affects any Secured Account (including, but not limited to, orders of attachment or garnishment or other forms of levies or injunctions or stays relating to the transfer of any Secured Account or any financial asset in any Secured Account), the Securities Intermediary is authorized to take such action as legal counsel of its own choosing with a national reputation in the applicable matter advises appropriate to comply therewith;

(h) and if the Securities Intermediary complies with any such judicial or administrative order, judgment, decree, writ or other form of judicial or administrative process, the Securities Intermediary will not be liable to any of the parties hereto or to any other person or entity even though such order, judgment, decree, writ or process may be subsequently modified or vacated or otherwise determined to have been without legal force or effect.

#### (i) <u>Successor Securities Intermediary</u>.

- i. Merger. Any Person into whom the Securities Intermediary may be converted or merged, or with whom it may be consolidated, or to whom it may sell or transfer its trust or other business and assets as a whole or substantially as a whole, or any Person resulting from any such conversion, sale, merger, consolidation or transfer to which the Securities Intermediary is a party, shall (*provided* it is otherwise qualified to serve as the Securities Intermediary hereunder) be and become a successor Securities Intermediary hereunder and be vested with all of the powers, duties, immunities, privileges and other matters as was its predecessor without the execution or filing of any instrument or any further act, deed or conveyance on the part of any of the parties hereto, anything herein to the contrary notwithstanding.
- ii. <u>Resignation</u>. The Securities Intermediary and any successor thereto may at any time resign by giving forty-five (45) days' written notice by registered, certified or express mail to the Secured Party and the Pledgor; <u>provided</u> that such resignation shall take effect only upon the effective date of the appointment of a successor Securities Intermediary acceptable to the Secured Party and the Pledgor, as evidenced by their written consent and the acceptance in writing by such successor Securities Intermediary of such appointment and of its obligation to perform its duties hereunder in accordance with the provisions hereof. Subject to the preceding sentence, if on the 45th day after written notice of resignation is delivered by a resigning party as described above no successor party or temporary successor Securities Intermediary has been appointed in accordance herewith, the resigning party may petition a court of competent jurisdiction in New York City for the appointment of a successor.
- (j) <u>Compensation and Reimbursement.</u> Subject to Section 8.3 of the Loan Agreement, the Pledgor agrees: (i) to pay to the Securities Intermediary its fees for all services rendered by it hereunder as separately agreed to by the Pledgor and the Securities Intermediary; and (ii) without duplication of amounts payable under <u>Section 5(b)</u>, to reimburse the Securities Intermediary upon its request for all reasonable and documented out-of-pocket expenses, disbursements and advances incurred or made by the Securities Intermediary in accordance with any provision of, or carrying out its duties and obligations under, this Agreement (including the reasonable compensation and fees and the reasonable and documented out-of-pocket expenses and disbursements of its agents and outside counsel).
- (k) <u>Securities Intermediary and its Affiliates</u>. U.S. Bank National Association and any of its Affiliates providing services in connection with the transactions contemplated in the Transaction Documents shall have only the duties and responsibilities expressly provided in its various capacities and shall not, by virtue of it or any Affiliate acting in any other capacity be deemed to have duties or responsibilities other than as expressly provided with respect to each

such capacity. U.S. Bank National Association (or its Affiliates), in its various capacities in connection with the transactions contemplated in the Transaction Documents, including as Securities Intermediary, may enter into business transactions, including the acquisition of investment securities as contemplated by the Transaction Documents, from which it and/or such Affiliates may derive revenues and profits in addition to the fees stated in the various Transaction Documents, without any duty to account therefor.

- (l) <u>Force Majeure</u>. In no event shall the Securities Intermediary be responsible or liable for any failure or delay in the performance of its obligations hereunder arising out of or caused by, directly or indirectly, forces beyond its control, including, without limitation, strikes, work stoppages, accidents, acts of war or terrorism, civil or military disturbances, nuclear or natural catastrophes or acts of God, and interruptions, loss or malfunctions of utilities, communications or computer (software and hardware) services, it being understood that the Securities Intermediary shall use reasonable best efforts which are consistent with accepted practices in the banking industry to maintain performance and, if necessary, resume performance as soon as practicable under the circumstances.
- (m) <u>Perfection.</u> The Securities Intermediary shall have no responsibility or liability for (i) preparing, recording, filing, rerecording or refiling any financing statement, continuation statement, document, instrument or other notice in any public office at any time or times, (ii) the correctness of any such financing statement, continuation statement, document or instrument or other such notice, (iii) taking any action to perfect or maintain the perfection of any security interest granted to the Secured Party or otherwise, or (iv) the validity or perfection of any such lien or security interest.
- (n) Facsimile and Electronic Transmissions. The Securities Intermediary agrees to accept and act upon instructions or directions pursuant to this Agreement sent by unsecured e-mail, facsimile transmission or other similar unsecured electronic methods, provided that any person providing such instructions or directions shall provide to the Securities Intermediary an incumbency certificate listing such designated persons, which such incumbency certificate shall be amended and replaced whenever a person is to be added or deleted from the listing. If the Pledgor elects to give the Securities Intermediary e-mail or facsimile instructions (or instructions by a similar electronic method), the Securities Intermediary's understanding of such instructions shall be deemed controlling. The Securities Intermediary shall not be liable for any losses, costs or expenses arising directly or indirectly from the Securities Intermediary's reliance upon and compliance with such instructions notwithstanding such instructions conflict or are inconsistent with a subsequent written instruction. The Pledgor agrees to assume all risks arising out of the use of such electronic methods to submit instructions and directions to the Securities Intermediary, including, without limitation, the risk of the Securities Intermediary acting on unauthorized instructions, and the risk of interception and misuse by third parties.

#### ARTICLE V

#### INDEMNITY; LIMITATION ON DAMAGES; EXPENSES; FEES

Section 5.

- (a) <u>Indemnity</u>.
- (i) Subject to Section 5(a)(ii), the Pledgor hereby indemnifies and holds harmless the Securities Intermediary, its Affiliates and their respective

officers, directors, employees, representatives and agents (collectively referred to for the purposes of this Section 5(a) only as the Securities Intermediary), against any loss, claim, damage, costs, expense or liability (including the costs and expenses of defending against any claim of liability), or any action in respect thereof, to which the Securities Intermediary may become subject, whether commenced or threatened, insofar as such loss, claim, damage, expense, liability or action arises out of or is based upon the execution, delivery or performance of this Agreement, but excluding any such loss, claim, damage, expense, liability or action arising out of the bad faith, gross negligence or willful misconduct of or reckless disregard of its obligations hereunder by the Securities Intermediary, and shall reimburse the Securities Intermediary promptly upon demand for any reasonable and documented out-of-pocket legal or other expenses reasonably incurred by the Securities Intermediary in connection with investigating or preparing to defend or defending against or appearing as a third party witness in connection with any such loss, claim, damage, expense, liability or action as such expenses are incurred. No provision of this Agreement shall require the Securities Intermediary to expend or risk its own funds or otherwise incur any financial liability in the performance of any of its duties hereunder, or in the exercise of any of its rights or powers, if it shall have reasonable grounds for believing that repayment of such funds or adequate indemnity against such risk or liability is not reasonably assured to it. The obligations of the Pledgor under this clause (a) are referred to as the "Securities Intermediary Indemnity". The provisions of this section will survive the termination of this Agreement and the resignation or removal of the Securities Intermediary.

- (ii) The obligation of the Pledgor to pay any amounts in respect of the Securities Intermediary Indemnity shall be subject to the priority of payments set forth in Section 8.3 of the Loan Agreement and shall survive the termination of this Agreement and the resignation or removal of the Securities Intermediary and the Securities Intermediary shall be considered the Collateral Custodian for such purposes.
- (b) Expenses and Fees. The Pledgor shall be responsible for, and hereby agrees to pay, all reasonable and documented out-of-pocket costs and expenses incurred by the Securities Intermediary in connection with the establishment and maintenance of each Secured Account, including the Securities Intermediary's customary fees and expenses, any reasonable and documented out-of-pocket costs or expenses incurred by the Securities Intermediary as a result of conflicting claims or notices involving the parties hereto, including the reasonable fees and expenses of its external legal counsel, and all other reasonable costs and expenses incurred in connection with the execution, administration or enforcement of this Agreement, including reasonable fees and costs of its external legal counsel, whether or not such enforcement includes the filing of a lawsuit, in each case except any expenses as may be attributable to gross negligence, bad faith or willful misconduct on the part of the Securities Intermediary. Notwithstanding anything to the contrary provided herein, all amounts payable by the Pledgor to the Securities Intermediary under this Agreement shall be payable only in accordance with, and subject to, Section 8.3 of the Loan Agreement and the Securities Intermediary shall be considered the Collateral Custodian for such purposes.
- (c) <u>No Consequential Damages.</u> Notwithstanding anything in this Agreement to the contrary, in no event shall the Pledgor, the Secured Party or the

(d) Securities Intermediary be liable for special, punitive, indirect or consequential loss or damage of any kind whatsoever (including, but not limited to, lost profits), even if the Pledgor, the Secured Party or the Securities Intermediary has been advised of the likelihood of such loss or damage and regardless of the form of action; provided that this sentence shall in no way limit or vitiate the Securities Intermediary Indemnity obligations of the Pledgor hereunder with respect to a claim for special, indirect, exemplary, consequential, or punitive damages (including any loss of profits, business or anticipated savings) against the Securities Intermediary (as such term is used in Section 5(a)) which is brought by a Person not party hereto.

#### ARTICLE VI

#### REPRESENTATIONS AND AGREEMENTS

Section 6. The Securities Intermediary represents to and agrees with the Pledgor and the Secured Party that:

- (a) <u>Status.</u> It is duly organized and validly existing under the laws of the jurisdiction of its organization or incorporation and, if relevant under such laws, in good standing.
- (b) <u>Powers</u>. It has the power to execute this Agreement and any other documentation relating to this Agreement to which it is a party, to deliver this Agreement and any other documentation relating to this Agreement that it is required by this Agreement to deliver and to perform its obligations under this Agreement and has taken all necessary action to authorize such execution, delivery and performance; and this Agreement has been, and each other such document will be, duly executed and delivered by it.
- (c) <u>Obligations Binding</u>. Its obligations under this Agreement constitute its legal, valid and binding obligations, enforceable in accordance with their respective terms (subject to applicable bankruptcy, reorganization, insolvency, moratorium or similar laws affecting creditors' rights generally and subject, as to enforceability, to equitable principles of general application (regardless of whether enforcement is sought in a proceeding in equity or at law)).
- (d) <u>Waiver of Setoffs</u>. The Securities Intermediary hereby expressly waives any and all rights of setoff that such party may otherwise at any time have under Applicable Law with respect to any Secured Account except as set forth in Section 4(d).
- (e) <u>Ordinary Course</u>. The Securities Intermediary, in the ordinary course of its business, maintains securities accounts for others and is acting in such capacity in respect of any Secured Account.
- (f) <u>Comply with Duties</u>. The Securities Intermediary will comply at all times with the duties of a "securities intermediary" under Article 8 of the UCC.
- (g) <u>Participant of the Federal Reserve Bank of New York</u>. The Securities Intermediary is a member of the Federal Reserve System.
- (h) <u>Consents</u>. All governmental and other consents that are required to have been obtained by the Secured Party with respect to the execution, delivery and performance by

the Secured Party of this Agreement have been obtained and are in full force and effect and all conditions of any such consents have been complied with.

#### ARTICLE VII

#### ADVERSE CLAIMS

Section 7. Except for the claims and interest set forth in this Agreement, no Responsible Officer of the Securities Intermediary actually knows of any claim to, or interest in, any Secured Account or in any "financial asset" (as defined in Section 8-102(a) of the UCC) credited thereto. If a Responsible Officer of the Securities Intermediary has actual knowledge of or receives written notice that any Person asserts or seeks to assert a lien, encumbrance or adverse claim (including any writ, garnishment, judgment, warrant of attachment, execution or similar process) against any Secured Account or in any financial asset carried therein, the Securities Intermediary will promptly notify the Pledgor thereof (and the Pledgor shall promptly notify the Secured Party thereof).

#### ARTICLE VIII

#### TRANSFER

Section 8. Neither this Agreement nor any interest or obligation in or under this Agreement may be transferred (whether by way of security or otherwise) by any party without the prior written consent of each other party. Any purported transfer that is not in compliance with this Section 8 will be void.

#### ARTICLE IX

#### **TERMINATION**

Section 9. The rights and powers granted herein to the Secured Party have been granted in order to perfect its security interest in each Secured Account and the financial assets credited thereto, are powers coupled with an interest and will be affected neither by the bankruptcy of the Pledgor nor by the lapse of time. The obligations of the Securities Intermediary hereunder shall continue in effect until the earlier of (a) that date upon which the security interest of the Secured Party in each Secured Account has been terminated, and (b) that date on which the Secured Party releases or terminates its security interest in each Secured Account.

#### ARTICLE X

#### **MISCELLANEOUS**

Section 10.

(a) <u>Entire Agreement</u>. This Agreement constitutes the entire agreement and understanding of the parties with respect to its subject matter and supersedes all oral communication and prior writings with respect thereto.

- (b) <u>Amendments</u>. No amendment, modification or waiver in respect of this Agreement will be effective unless in writing (including a writing evidenced by a facsimile transmission or e-mail correspondence), executed by each of the parties hereto.
- (c) <u>Survival</u>. All representations and warranties made in this Agreement or in any certificate or other document delivered pursuant to or in connection with this Agreement shall survive the execution and delivery of this Agreement or such certificate or other document (as the case may be) or any deemed repetition of any such representation or warranty. In addition, the rights of the Securities Intermediary under <u>Sections 4</u> and <u>5</u>, and the obligations of the Pledgor under <u>Section 5</u>, shall survive the termination of this Agreement.
- (d) <u>Benefit of Agreement.</u> Subject to <u>Section 8</u>, this Agreement shall be binding upon and inure to the benefit of the Pledgor, the Secured Party and the Securities Intermediary and their respective successors and permitted assigns. The Securities Intermediary acknowledges and consents to the assignment of this Agreement by the Pledgor to the Secured Party for the benefit of the Secured Parties under the Loan Agreement.
- (e) <u>Counterparts</u>. This Agreement (and each amendment, modification and waiver in respect of it) may be executed and delivered in counterparts (including by facsimile transmission and e-mail correspondence), each of which will be deemed an original.
- (f) No Waiver of Rights. A failure or delay in exercising any right, power or privilege in respect of this Agreement will not be presumed to operate as a waiver, and a single or partial exercise of any right, power or privilege will not be presumed to preclude any subsequent or further exercise, of that right, power or privilege or the exercise of any other right, power or privilege.
- (g) <u>Headings</u>. The headings used in this Agreement are for convenience of reference only and are not to affect the construction of or to be taken into consideration in interpreting this Agreement.
- (h) <u>Severability</u>. If any provision of this Agreement, or the application thereof to any party or any circumstance, is held to be unenforceable, invalid or illegal (in whole or in part) for any reason (in any jurisdiction), the remaining terms of this Agreement, modified by the deletion of the unenforceable, invalid or illegal portion (in any relevant jurisdiction), will continue in full force and effect, and such unenforceability, invalidity, or illegality will not otherwise affect the enforceability, validity or legality of the remaining terms of this Agreement so long as this Agreement, as so modified, continues to express, without material change, the original intentions of the parties as to the subject matter hereof and the deletion of such portion of this Agreement will not substantially impair the respective expectations of the parties or the practical realization of the benefits that would otherwise be conferred upon the parties.
- (i) <u>No Agency</u>. Notwithstanding anything that may be construed to the contrary, it is understood and agreed that the Securities Intermediary is not, nor shall it be considered to be, an agent, of the Secured Party. In addition, the Securities Intermediary shall not act or represent itself, directly or by implication, as an agent of the Secured Party or in any

manner assume or create any obligation whatsoever on behalf of, or in the name of, the Secured Party.

- (j) <u>Payments by Pledgor</u>. Any amounts required to be paid pursuant to this Agreement by the Pledgor shall be paid or caused to be paid by the <u>Pledgor</u> to the applicable Person on the Distribution Date following such Person's demand therefor in accordance with <u>Section 8.3</u> of the Loan Agreement, <u>provided</u> that such demand is made no later than two (2) Business Days prior to the applicable Distribution Date, and the Securities Intermediary shall be considered the Collateral Custodian for such purposes.
- (k) Taxes. For all U.S. federal tax reporting purposes, all income earned on the funds invested and allocable to the Secured Accounts is legally owned by the Pledgor (and beneficially owned by such Pledgor or the Equityholder or owners of such entity as documented in the IRS forms and other documentation described below). The Pledgor has provided to U.S. Bank National Association, in its capacity as Securities Intermediary an IRS Form W-9 or appropriate IRS Form W-8 no later than the date hereof, and will provide any additional IRS forms (or updated versions of any previously submitted IRS forms) or other documentation at such time or times required by applicable law or upon the reasonable request of the Securities Intermediary as may be necessary (i) to reduce or eliminate the imposition of U.S. withholding taxes and (ii) to permit the Securities Intermediary to fulfill its tax reporting obligations under applicable law with respect to the Secured Accounts or any amounts paid to Company. The Pledgor is further required to report to the Securities Intermediary comparable information upon any change in the legal or beneficial ownership of the income allocable to the Secured Accounts. U.S. Bank National Association, both in its individual capacity and in its capacity as Securities Intermediary, shall have no liability to Pledgor or any other person in connection with any tax withholding amounts paid, or retained for payment, to a governmental authority from the Secured Accounts arising from the Pledgor's failure to timely provide an accurate, correct and complete IRS Form W-9, an appropriate IRS Form W-8 or such other documentation contemplated under this paragraph. For the avoidance of doubt, no funds shall be invested with respect to such Secured Accounts absent the Securities Intermediary having first received (i) instructions with respect to the investment of such funds, and (ii) the forms and other documentation required by this paragraph.

#### ARTICLE XI

#### **NOTICES**

Section 11. (a) Effectiveness. Any notice or other communication in respect of this Agreement may be given in any manner set forth in Section 17.3 of the Loan Agreement.

(b) <u>Change of Addresses</u>. Any party hereto may by written notice to each other party hereto, change the address or facsimile number at which notices or other communications are to be given to it hereunder.

#### ARTICLE XII

#### GOVERNING LAW AND JURISDICTION

- Section 12. (a) <u>Governing Law</u>. This Agreement, each Secured Account and any matter arising among the parties under or in connection with this Agreement or any Secured Account, will be governed by and construed in accordance with the laws of the State of New York.
- (b) <u>Jurisdiction</u>. Each party hereto hereby irrevocably submits to the non-exclusive jurisdiction of any New York State or Federal court sitting in New York City in any action or proceeding arising out of or relating to the Transaction Documents (each, a "<u>Proceeding</u>"), and each party hereto hereby irrevocably agrees that all claims in respect of such Proceeding may be heard and determined in such New York State court or, to the extent permitted by law, in such Federal court. The parties hereto hereby irrevocably waive, to the fullest extent they may effectively do so, the defense of an inconvenient forum to the maintenance of any such Proceeding. The parties hereto agree that a final judgment in any such Proceeding shall be conclusive and may be enforced in other jurisdictions by suit on the judgment or in any other manner provided by law.
- (c) <u>Waiver of Jury Trial Right</u>. **EACH PARTY HERETO HEREBY IRREVOCABLY WAIVES, TO THE FULLEST EXTENT PERMITTED BY APPLICABLE LAW, ANY RIGHT THAT IT MAY HAVE TO A TRIAL BY JURY IN RESPECT OF ANY PROCEEDING.** Each party hereby (i) certifies that no representative, agent or attorney of any other party has represented, expressly or otherwise, that any other party would not, in the event of a Proceeding, seek to enforce the foregoing waiver, and (ii) acknowledges that it has been induced to enter into this Agreement by, among other things, the mutual waivers and certifications in this <u>Section 12(c)</u>.

#### ARTICLE XIII

#### **DEFINITIONS**

Section 13. As used in this Agreement:

"Agreement" has the meaning specified in the Recitals.

"consent" includes a consent, approval, action, authorization, exemption, notice, filing, registration or exchange control consent.

"law" means any treaty, law, rule or regulation (as modified, in the case of tax matters, by the practice of any relevant governmental revenue authority) and "lawful" and "unlawful" will be construed accordingly.

"Loan Agreement" has the meaning specified in Section 1(a).

"Notice of Exclusive Control" means a notice delivered to and received by the Securities Intermediary by the Secured Party in accordance with Section 11(a) stating that the Secured Party is exercising exclusive control over the Secured Accounts.

- "Person" means an individual, partnership, corporation (including a business trust), joint stock company, limited liability company, trust, unincorporated association, joint venture, government or any agency or political subdivision thereof or any other entity.
  - "Pledgor" has the meaning specified in the Recitals.
  - "Proceeding" has the meaning specified in Section 12(b).
- "Responsible Officer" means any officer within the corporate trust office of the Securities Intermediary, including any director, vice president, assistant vice president or associate, having direct responsibility, for the administration of this Agreement, who at the time shall be such officers, respectively, or to whom any matter is referred because of his or her knowledge of and familiarity with the particular subject.
  - "Secured Accounts" has the meaning specified in Section 3(a).
  - "Secured Party" has the meaning specified in the Recitals.
  - "Securities Intermediary" has the meaning specified in the Recitals.
  - "Securities Intermediary Indemnity" has the meaning specified in Section 5(a).
  - "UCC" means the Uniform Commercial Code as in effect in the State of New York.

#### ARTICLE XIV

#### LIMITED RECOURSE; NO BANKRUPTCY PETITION

Section 14. The obligations of the Pledgor are solely corporate obligations of the Pledgor and no action shall be taken against the members or officers of the Pledgor in connection with such obligations. The parties hereto agree that they shall not institute against, or join any other Person in instituting against the Pledgor, any bankruptcy, reorganization, arrangement, insolvency, moratorium or liquidation proceedings or other proceedings under U.S. federal or state bankruptcy laws or any similar laws until at least one year and one day after payment in full of the Advances. This Section 14 shall survive the expiration or termination of this Agreement.

IN WITNESS WHEREOF the parties have executed this Agreement on the date first set forth above with effect from such date.

Pledgor:

HMS FUNDING I LLC, as Pledgor

By: HMS Income Fund, Inc., its designated manager

By: /s/ Ryan T. Sims
Name: Ryan T. Sims

Title: Chief Financial Officer

Signature Page to the Securities Account Control Agreement

Secured Party:

U.S. BANK NATIONAL ASSOCIATION, as Secured Party

By: /s/ Maria D. Calzado Name: Maria D. Calzado Title: Vice President

Signature Page to the Securities Account Control Agreement

### Securities Intermediary:

U.S. BANK NATIONAL ASSOCIATION, as Securities Intermediary

By: /s/ Maria D. Calzado Name: Maria D. Calzado Title: Vice President

Signature Page to the Securities Account Control Agreement

#### [LETTERHEAD OF VENABLE LLP]

July 17, 2015

HMS Income Fund, Inc. Suite 5000 2800 Post Oak Boulevard Houston, Texas 77056-6118

Re: Registration Statement on Form N-2 (File No. 333-

204659)

#### Ladies and Gentlemen:

We have served as Maryland counsel to HMS Income Fund, Inc., a Maryland corporation (the "Company"), and a business development company under the Investment Company Act of 1940, as amended (the "1940 Act"), in connection with certain matters of Maryland law arising out of the registration of 150,000,000 shares (the "Shares") of common stock, \$0.001 par value per share, of the Company (the "Common Stock"), covered by the above-referenced Registration Statement, and all amendments thereto (the "Registration Statement"), filed by the Company with the United States Securities and Exchange Commission (the "Commission") under the Securities Act of 1933, as amended (the "1933 Act"). The Shares are issuable in public offerings pursuant to subscription agreements (the "Subscription Agreements").

In connection with our representation of the Company, and as a basis for the opinion hereinafter set forth, we have examined originals, or copies certified or otherwise identified to our satisfaction, of the following documents (herein collectively referred to as the "Documents"):

- 1. The Registration Statement and the related form of prospectus included therein (including, without limitation, the forms of Subscription Agreements attached thereto as Appendix A) in the form in which it was transmitted to the Commission under the 1933 Act;
- 2. The charter of the Company (the "Charter"), certified by the State Department of Assessments and Taxation of Maryland (the "SDAT");
  - 3. The Amended and Restated Bylaws of the Company, certified as of the date hereof by an officer of the Company;
  - 4. A certificate of the SDAT as to the good standing of the Company, dated as of a recent date;

HMS Income Fund, Inc. July 17, 2015 Page 2

- 5. Resolutions adopted by the Board of Directors of the Company relating to the sale, issuance and registration of the Shares (the "Resolutions"), certified as of the date hereof by an officer of the Company;
  - 6. A certificate executed by an officer of the Company, dated as of the date hereof; and
- 7. Such other documents and matters as we have deemed necessary or appropriate to express the opinion set forth below, subject to the assumptions, limitations and qualifications stated herein.

In expressing the opinion set forth below, we have assumed the following:

- 1. Each individual executing any of the Documents, whether on behalf of such individual or another person, is legally competent to do so.
  - 2. Each individual executing any of the Documents on behalf of a party (other than the Company) is duly authorized to do so.
- 3. Each of the parties (other than the Company) executing any of the Documents has duly and validly executed and delivered each of the Documents to which such party is a signatory, and such party's obligations set forth therein are legal, valid and binding and are enforceable in accordance with all stated terms.
- 4. All Documents submitted to us as originals are authentic. The form and content of all Documents submitted to us as unexecuted drafts do not differ in any respect relevant to this opinion from the form and content of such Documents as executed and delivered. All Documents submitted to us as certified or photostatic copies conform to the original documents. All signatures on all Documents are genuine. All public records reviewed or relied upon by us or on our behalf are true and complete. All representations, warranties, statements and information contained in the Documents are true and complete. There has been no oral or written modification of or amendment to any of the Documents, and there has been no waiver of any provision of any of the Documents, by action or omission of the parties or otherwise.
- 5. Upon the issuance of any of the Shares, the total number of shares of Common Stock issued and outstanding will not exceed the total number of shares of Common Stock that the Company is then authorized to issue under the Charter. We note that, as of the date hereof, there are more than 150,000,000 shares of Common Stock available for issuance under the Charter.

HMS Income Fund, Inc. July 17, 2015 Page 3

Based upon the foregoing, and subject to the assumptions, limitations and qualifications stated herein, it is our opinion that:

- 1. The Company is a corporation duly incorporated and existing under and by virtue of the laws of the State of Maryland and is in good standing with the SDAT.
- 2. The issuance of the Shares has been duly authorized and, when and if issued and delivered against payment therefor in accordance with the Resolutions, the Subscription Agreements and the Registration Statement, the Shares will be validly issued, fully paid and nonassessable.

The foregoing opinion is limited to the laws of the State of Maryland and we do not express any opinion herein concerning any other law. We express no opinion as to compliance with any federal or state securities laws, including the securities laws of the State of Maryland, or the 1940 Act. To the extent that any matter as to which our opinion is expressed herein would be governed by the laws of any jurisdiction other than the State of Maryland, we do not express any opinion on such matter. The opinion expressed herein is subject to the effect of judicial decisions which may permit the introduction of parol evidence to modify the terms or the interpretation of agreements.

The opinion expressed herein is limited to the matters specifically set forth herein and no other opinion shall be inferred beyond the matters expressly stated. We assume no obligation to supplement this opinion if any applicable law changes after the date hereof or if we become aware of any fact that might change the opinion expressed herein after the date hereof.

This opinion is being furnished to you for submission to the Commission as an exhibit to the Registration Statement. We hereby consent to the filing of this opinion as an exhibit to the Registration Statement and to the use of the name of our firm therein. In giving this consent, we do not admit that we are within the category of persons whose consent is required by Section 7 of the 1933 Act.

Very truly yours,

/s/ Venable LLP

#### CONSENT OF INDEPENDENT REGISTERED PUBLIC ACCOUNTING FIRM

We have issued our reports dated March 3, 2015 with respect to the consolidated financial statements and financial highlights, and Schedule 12-14 and our report dated March 10, 2015 with respect to the Senior Securities table of HMS Income Fund, Inc. contained in this Registration Statement and Prospectus. We consent to the use of the aforementioned reports in this Registration Statement and Prospectus, and to the use of our name as it appears under the captions "Senior Securities" and "Independent Registered Public Accounting Firm."

/s/ GRANT THORNTON LLP

Houston, Texas July 17, 2015

#### REPORT OF INDEPENDENT REGISTERED PUBLIC ACCOUNTING FIRM

Board of Directors and Stockholders HMS Income Fund, Inc.

We have audited in accordance with the standards of the Public Company Accounting Oversight Board (United States) the consolidated financial statements of HMS Income Fund, Inc. (a Maryland corporation) referred to in our report dated March 3, 2015, which is included in the Registration Statement and Prospectus. Our audits of the basic financial statements include the Senior Securities table included in the Registration Statement and Prospectus on page 51, which is the responsibility of the Company's management. In our opinion, this Senior Securities table, when considered in relation to the basic financial statements taken as a whole, presents fairly, in all material respects, the information set forth therein.

/s/ GRANT THORNTON LLP

Houston, Texas March 10, 2015